## TruLine .5A, 24VDC Plaster-In LED system



**Description:** TruLine .5A creates glare-free architectural lighting accents within 5/8" drywall. The 24VDC linear LED system features a shallow, 5/8" deep plaster-in aluminum extrusion (thinner than drywall) that houses a single row of high CRI, commercial grade white or RGB LED Soft Strip. Its .5" wide diffuser lens projects a clean line of light without LED dots. System mounts directly to studs without joist modification. TruLine channel is sold in 1 foot increments up to 40 feet (2WDC, white LEDs only), or 20 feet (5WDC, white or RGB LEDs). TruLine .5A may be field-cut to any length. LED Soft Strip may be cut every 2.4 inches. Coordinate installation with electrician and drywall contractors. Fixture includes a 5 year warranty. Patent pending.

**Design Notes:** TruLine .5A can be installed on a single surface plane (like a wall or ceiling), or on multiple planes that join runs from wall to ceiling or from one wall to an adjacent wall. Add optional accessories to create desired configurations including Picture Frame Miter and Room Wrapping applications.

**Applications:** Indoor Only—General illumination and architectural accent lighting for offices, hospitality, retail, residences, libraries, closets, hallways, bath/vanity.

### Lamp:

Watts per Foot	<b>Lumens</b> per per Watt Foot		<b>85+CRI</b> 24k, 35K, 40K, 57K	<b>95+CRI</b> 27K, 30K	RGB
2WDC	52	169	•	•	
5WDC 50 244		244	٠	•	٠

Lumen values are based on the 3000K LED test. Average Lamp Life: 50,000 hours

### 24VDC Power Supply: White LED system, compatible Electronic Low Voltage

Dimming (ELV) 120-277VAC input: PSB-60W-ELV-24VDC (60W output) | PSB-100W-ELV-24VDC (100W output) | PSB-2X100W-ELV-24VDC (2X100W output). White LED system, compatible 0-10 Volt Dimming (010) 120-277VAC input: PSB-96W-

010-24VDC (96W output) | PSB-2X96W-010-24VDC (192W output). In Wall Mounting Kits: PSC-IW-KIT1 (96W or 100W) | PSC-IW-KIT2 (2X96W or 2X100W). **RGB LED System:** Remote RGB Power supply with DMX Driver 120-277VAC input: PSB-100W-24VDC-RGB (100W output) 120/240VAC input PSB-200W-24VDC-RGB (200W output) PSB-400W-24VDC-RGB (400W output)

**Dimming and Control:** White LED system dimmable with 0–10V dimmer using power supplies above. Radio Ra2 (with GRX-TVI), Grafik Eye Qs (with GRX-TVI), Diva (with PP20); Nova T; Philips: Sunrise SR1200ZTUNV; Leviton: IP710-DL. RGB LED system - Touch Screen Controller with Power Supply (CTP), or Color Dial Controller with Power Supply (CDP).

**Included Components:** TruLine .5A channels, end caps, LED Soft Strip, TL.5A Junction Boxes and all mounting hardware. See page 2 of spec sheet for additional details.

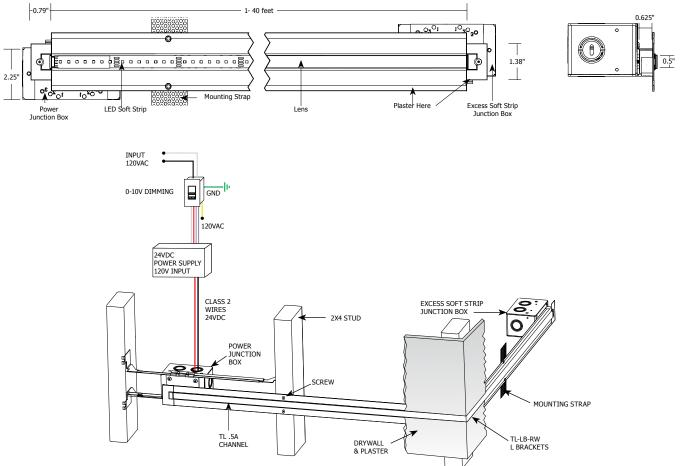
#### **TRULINE .5A ORDERING CODES**

TRULINE .5A CHANNEL   System Wattage Length in Feet			Color Temperature		TRULINE .5A ACCESSORIES System Accessory								
TL.5A -		2WDC -	40FT -	27K		TL.5A -		LP					
TL.5A	TruLine .5" Wide 5/8" Deep	2WDC2.5 Watts /Foot5WDC5 Watts /Foot	1-40 Feet 5WDC 1 to 20ft	24K 2400K Amber White   27K 2700K Very Warm White   30K 3000K Warm White		TL.5A	TruLine .5" Wide 5/8" Deep	LP X					
				40K			TL	-	LB	3	-	R\	V
				<b>57K</b> 5700K Daylight White <b>RGB</b> Red, Green and Blue (5)			TL	TruLine	LB	L Brack Cut Cor	ets for Miter ners	RW PF	Room Wrapping Picture Frame
COMPA	ANY					FIXTURE TYPE					DATE		
PROJE	СТ					APPROVED BY							

Product specification subject to change without notification. REV. 07.18.14

# TruLine .5A, 24VDC

Patent Pending




### INCLUDED COMPONENTS

#### **TRULINE .5A JUNCTION BOXES**

TruLine .5A Power Junction Box: Slim profile junction box mounts behind drywall. Low voltage DC wires from remote power supply connect to LED wires. Junction box opening covered by TruLine channel.

TruLine .5A Excess Soft Strip Junction Box: Prevent dark spots at end of run by tucking excess LED Soft Strip safely behind wall.



LED SOFT STRIP

Commercial grade white or RGB LED Soft Strip. See Lamp data on page 1 of spec sheet for additional details.



#### **END CAPS**

For a finished look and to complete the installation, use end caps at the end of runs. End caps house the power cable from the LED Soft Strip. Power Feed Cable (Ordering Code: B90) must be ordered separately with less than 10ft of TruLine. Power Feed Cable is included with over 10ft TruLine .5A.

して
0

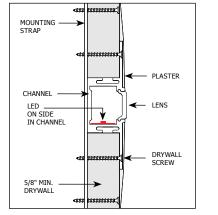
A Division of PureEdge Lighting 1718 W. Fullerton Chicago, IL 60614 • Ph: 773.770.1196 • Fax: 773.883.6128 • www.purelighting.com

COMPANY	FIXTURE TYPE	DATE	
PROJECT	APPROVED BY		

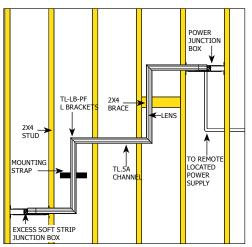
Product specification subject to change without notification. REV. 07.18.14

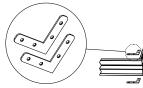
# TruLine .5A, 24VDC

## PICTURE FRAME MITER APPLICATION - LED ON SIDE OF CHANNEL



**TRULINE .5A SIDE VIEW - LED ON SIDE** 





TL-LB-RW ROOM WRAPPING L BRACKETS (SOLD IN PAIRS); SUPPORT INSIDE OR OUTSIDE CORNER MITER CUTS

COMPANY

PROJECT

X-SHAPED CHANNEL CONNECTOR

FIXTURE TYPE

APPROVED BY

L-SHAPED POWER CHANNEL CONNECTOR AND JUNCTION BOX INCLUDED

DATE

