© 2012 Edge Lighting. All Rights Reserved. info@edgelighting.com Installation Instructions for **Izar Pendant**

IMPORTANT SAFETY INSTRUCTIONS

To reduce the risk of fire, electrical shock, exposure to excessive UV radiation, or injury to persons:

- Use this fixture indoors only.

LIGHTING

- Do not look directly at the lamp while the fixture is on.
- **RISK OF FIRE:** Use only the type of lamp and maximum wattage indicated in this instruction manual.
- Never cover the halogen lamp with anything other than a lamp shield provided by Edge Lighting and never place flammable material close to the fixture.
- Never turn the fixture on and off by connecting and disconnecting the halogen lamp.
- Do not touch the fixture head, shade or lamp shield while the fixture is on. These surfaces may be <u>VERY HOT</u>.
- Do not touch lamp at anytime. Use a soft cloth instead as oil from skin may damage lamp.
- It is normal for a new halogen lamp to produce minor smoke when first turned on.
- Do not operate the luminaire with a missing or damaged shield.
- Turn power off and allow to cool before replacing lamp.

Adjust the Fixture Height



904-FJ-IZAR-01

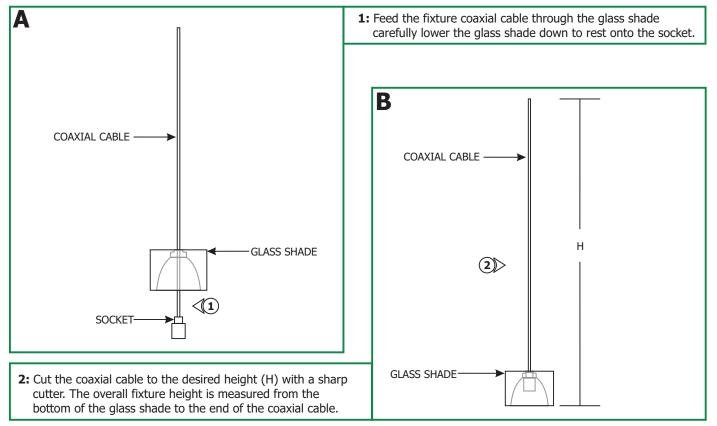


FJ-IZAR-

IMPORTANT INFORMATION

- This product is ETL listed for indoor dry locations and approved to be used at any height above the finished floor.

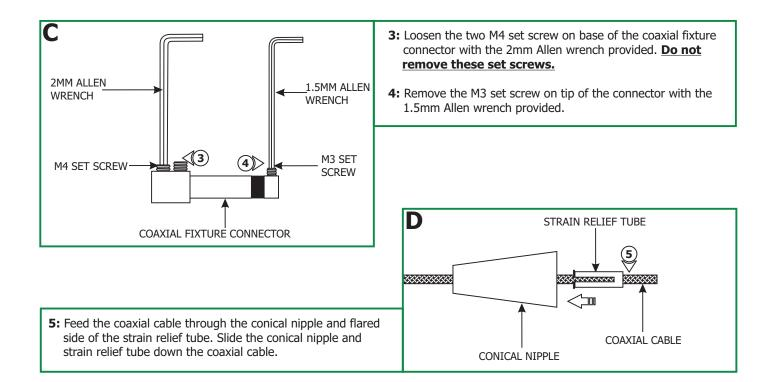
SAVE THESE INSTRUCTIONS!

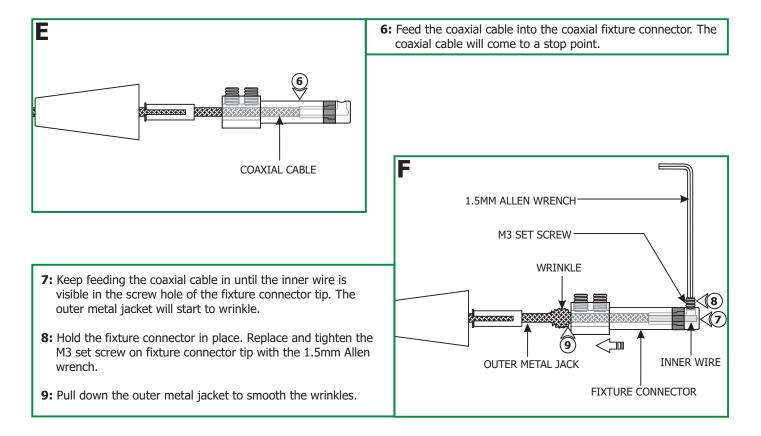


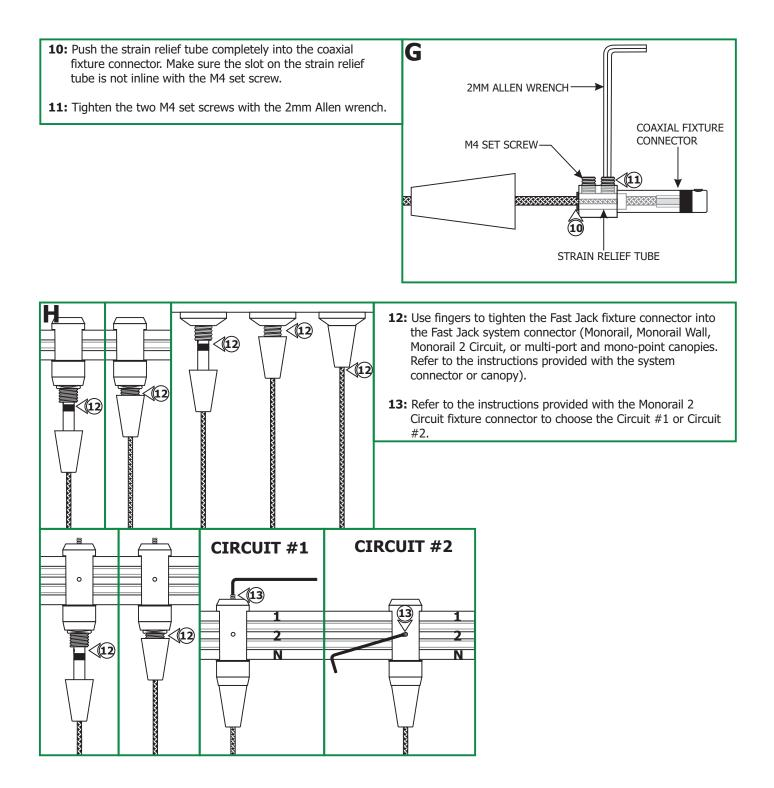
1718 W. Fullerton Ave

Chicago, IL 60614 Tel: 773-770-1195 Fax: 773-935-5613

www.edgelighting.com







Install the Lamp

