

1718 W. Fullerton Ave Chicago, IL 60614 Tel: 773-770-1195 Fax: 773-935-5613 www.edgelighting.com info@edgelighting.com

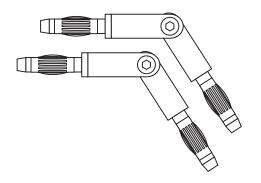


## Installation Instructions for Monorail Flexible Conductive Connector

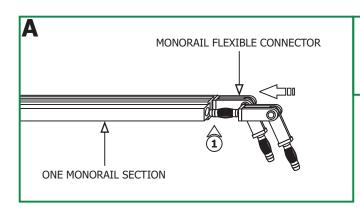
## **IMPORTANT INFORMATION**

- This product is ETL listed for indoor dry locations.
- This product joins and electrically conducts two Monorail sections end to end at any sharp angle.
- The product is intended to be used with Edge Lighting Monorail systems only.

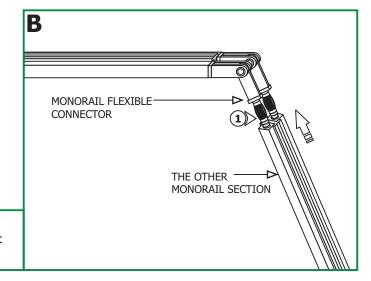
**SAVE THESE INSTRUCTIONS!** 



## **Install the Monorail Flexible Connector**



1: Push each Monorail flexible connector pin completely into one Monorail section hole. Make sure this Monorail section is secured with the standoffs (Refer to the instructions provided with the standoffs).



**2:** Push the other Monorail section completely onto the Monorail flexible connector pins and simultaneously connect this Monorail to the standoffs.