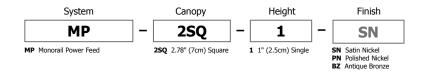


Monorail 2" Square Single Feed Power Canopy

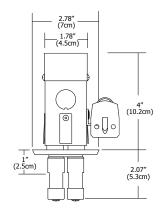
Monorail 2" Square Single Feed Power Canopy powers the rail 1" (2.5cm) from the ceiling and mounts to a special 2" (5cm) square, 4" (10.2cm) deep I.C. rated electrical box with mounting bars (included). Use with 1" Rigid Standoffs and remote transformers: 12 volt - 60, 150, 175 or 300 watt; 24 volt - 300 or 600 watt. Satin nickel, polished nickel or antique bronze finish.

Weight:

1.35 lb (.61 kg)





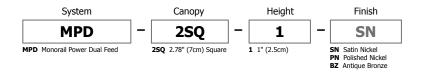


Monorail 2" Square Dual Feed Power Canopy

Monorail 2" Square Dual Feed Power Canopy powers the rails 1" (2.5cm) from the ceiling at the point where the two feeds split. It mounts to a special 2" (5cm) square, 4" (10.2cm) deep I.C. rated electrical box with mounting bars (included). A pair of isolating connectors is included. Use with T-600-D12 transformer. Satin nickel, polished nickel or antique bronze finish.

Weight:

1.5 lb (.68 kg)



EDGE

т:

DATE