

1718 W. Fullerton Ave Chicago, IL 60614 Tel: 773-770-1195 Fax: 773-935-5613 www.edgelighting.com info@edgelighting.com

0

0

4X4-L1-

0

0

e



904-4X4-L1-01

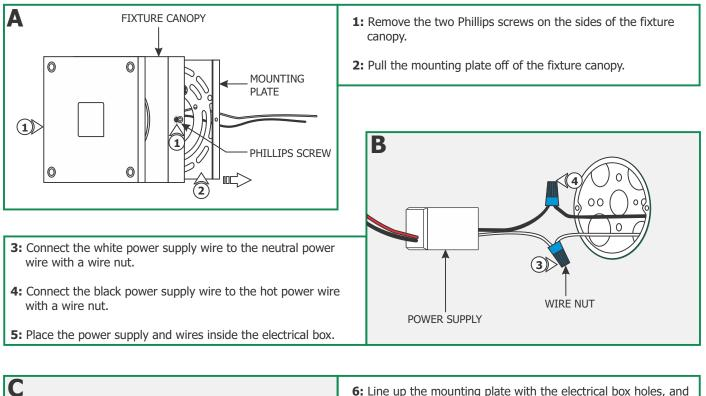
## Installation Instructions for **4 x 4 LED**

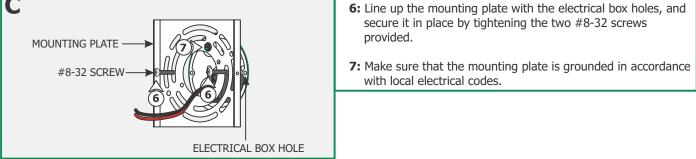
## **IMPORTANT INFORMATION**

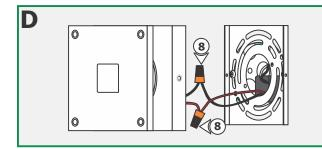
- This product is ETL listed for indoor and outdoor locations.
- **<u>RISK OF FIRE</u>**: This product must be installed 4 ft above the ground for wet locations.
- This product can be wall or ceiling mounted.
- This product can mount to either a 4" square electrical box with round plaster ring or an octagon electrical box.

## SAVE THESE INSTRUCTIONS!









- 8: Connect the red power supply wire to the red fixture wire with a wire nut.
- **9:** Connect the black power supply to the black fixture wire with a wire nut.
- **10:** Place the wires inside the electrical box.

