

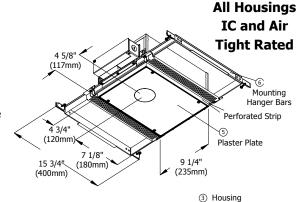
Description: Specification grade, recessed, adjustable accent fixture for plaster or drywall construction. The flush mounted rigid plaster plate, which is finished into the ceiling, maintains a flat finish and secures the removable flush beveled trim. The beveled trim raises the 2" (50mm) aperture above the ceiling plane and combining the Aurora dome with the tilt gear hidden behind the lamp creates a clean internal look. Suitable for wet locations with optional lens.

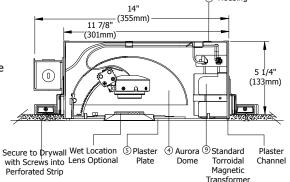
- 1. Lamp: MR16 12V 50W IR (infrared, equal to 75W halogen) (not included)
- **2. Adjustability:** Hot aiming with Philips screwdriver offers 0 to 42 degrees vertical adjustment and 362 degree horizontal rotation without beam clipping (see lamp chart). Precision machined gear adjustment is concealed behind the lamp. Features self locking tilt and manual locking horizontal rotation.
- **3. Housing:** AH1 IC and air-tight construction, .040" (1mm) thick die formed aluminum. Suitable for remodel and new construction.
- **4. Dome:** Spun aluminum, anodized to a soft haze finish. Hides electrical hardware and tilts for easy access to junction box and transformer.
- **5. Plaster Plate:** 11 7/8'' (301mm) x 9 1/4'' (235mm) x 1/8'' (3mm) aluminum plaster plate, primed and mounted flush with ceiling. Apply Durabond®* ceiling compound at the perimeter of the housing. This prevents chipping and cracking at the trim aperture, which is common with other flangeless, flush beveled fixtures.
- **6. Mounting:** Self leveling u-shape telescoping hanger bars extend to allow mounting between studs 13 1/4" 24" (336-609mm) O.C. Mounting is suitable for new and remodel commercial or residential drywall construction. Designed to accommodate ceiling thickness from 1/2" (13mm) to 1 1/4" (32mm). Notch and label marking for laser alignment.
- **7. Trim:** Die-cast and precision-machined aluminum 3.5" (89mm) trim with a 2" (50mm) aperture. Flangeless, flush beveled trim mounts with a precision snap-fit into the plaster plate. Finished with white non-gloss powder-coat paint or painted bronze, black or soft silver haze finishes. Wet location lens #LWET available as an accessory.
- **8 Snoot/Back Light Shield:** Machined aluminum snoot and die formed aluminum back shield controls internal spill light. The snoot carries the lamp, a soft focus lens (included) and two optional accessories. Relamp by pulling snoot, which is secured by 5 bullet catches.
- **9 Electrical:** Standard torroidal magnetic transformer rated for 75W load at 120V 60Hz includes integral thermal protection and potting for noise reduction. Secondary output voltage is 11.8 volts. (Electronic USA & international versions: 120V, 230V, 277V). High temperature socket features pure nickel contacts. Total power consumed with load and transformer loss 55 watts 120 volts. Spring clip allows transformer to be easily removed.

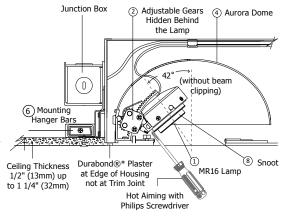
Dimmer Type: Dimmer must be compatible with magnetic low-voltage transformers except for electronic USA & international voltage versions. **Label:** UL, C-UL and CE listed for damp location or wet location when used with glass lens accessory #LWET. 42W max when used with accessory lens. **Weight:** 18.75lbs (8.5kg)

Accessories: Lenses and individual components (see accessories page).

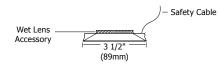
Adjustable Accent MR16-50W, 2.0" Aperture







SNAP-FIT FLANGELESS TRIM



AURORA ORDERING CODE FOR COMPLETE FIXTURE:

120V Standard Magnetic:

Electronic USA & International Versions:

Collection IC Housing	Function Plaster Plate	2.0" Aperture Trim Finish	Collection IC Housing	Function Plaster Plate	2.0" Aperture Trim Finish	
AH1 -	ARB -	RB2W	AH1-1 -	ARB -	RB2W	
Aurora Halogen 1 - MR16	Accent Round Beveled	RB2W - White RB2H - Haze RB2Z - Bronze RB2B - Black	A urora 1 - 120V 60H H alogen 2 - 230V 50H 1 - MR16 3 - 277V 60H	Z R ound	RB2W - White RB2H - Haze RB2Z - Bronze RB2B - Black	

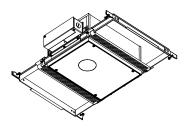
COMPANY	FIXTURE TYPE	DATE	
PROJECT	APPROVED BY		

Product specification subject to change without notification. REV. 08.20.15



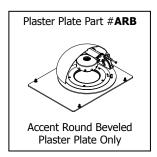
^{*}Durabond® brand is a trademark of USG Corporation.

Adjustable Accent MR16-50W, 2.0" Aperture



AH1-ARB-RB2_ (Complete Fixture)

120V Standard Magnetic IC Housing Part # AH1 - 120V 60Hz AH1-1 - 120V 60Hz AH1-2 - 230V 50Hz AH1-3 - 277V 60Hz Aurora Halogen Housing Only









INDIVIDUAL COMPONENTS



Light Spill Shield 5 Bullet Catches Snoot Retaining Ring Locking Ring (Included)

MR16 Lamp

Soft Focus Lens (Included)
Locking Ring (Included)
Lens (Optional)
Louver (Optional)
Snoot (Included)
Snoot Finger Grip

2" Lens Accessories

_			
	PART #	COLORS	ø Ô (
	Dichroic I L16-RD L16-AM L16-YL L16-BL L16-PH L16-MG L16-CY L16-DB L16-DP	Lenses RED AMBER YELLOW GREEN BLUE PEACH MAGENTA CYAN DARK BLUE DARK PINK	Hot Aiming Tilt Screw
	L16-WD L16-WDF L16-LS	FROST SOFT FOCUS MEDIUM DIFFUSER WIDE DIFFUSER WIDE DIFFUSER FROSTED	Adjustable Gears Hidden Behind the Lamp
	Hexcell Lo LO16-H	DUVE HEXCELL LOUVER	Tilt Gear
	U.V. Filter L16-UV	U.V. FILTER	
	Wet Loca LWET	tion Lens A SOFT FOCUS GLASS LENS THAT ATTACHES TO	

Adjustable Gears Hidden Behind the Lamp Tilt Gear	ock Light Shield
Till Geal	Pan Rotation Lock
	Pan Rotation Ring
Hot Aiming with Philips Screwdriv	er

COMPANY	FIXTURE TYPE	DATE	
PROJECT	APPROVED BY		

TRIM FOR WET LOCATIONS