

BAGATELLE 1239- ____

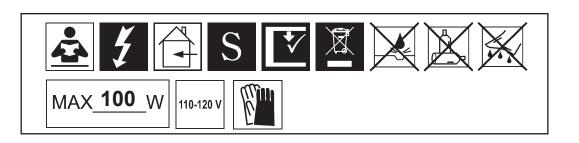


THIS DESIGN IS THE PROPRIETARY TRADE DRESS/TRADEMARK OF W SCHONBEK LLC.

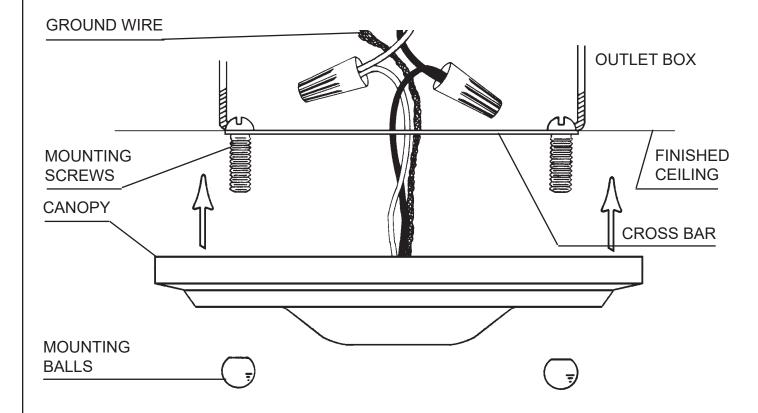
1 Light
Diameter: 8"
Body Length: 9-1/2"

Hanging Weight: 3-1/2 lbs.





All electrical components must be installed by a licensed electrician in accordance with the National Electric Code and the appropriate local electrical codes.




1 Attach cross bar to outlet box.


2 Again, make sure that power to the outlet box is disconneced. Feed stem wires through cross bar and attach to power wires in outlet box. Fixture MUST be properly grounded.

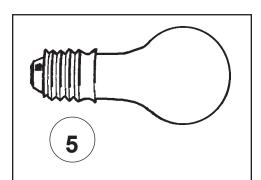
3 Attach canopy to ceiling with mounting balls, thereby retaining complete fixture against ceiling.

4 Screw bulb into socket. Test power to insure proper wiring before hanging trim from fixture.

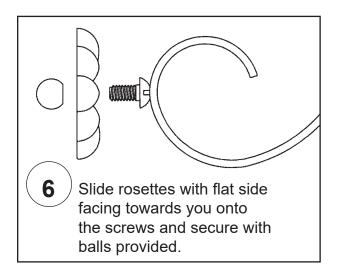


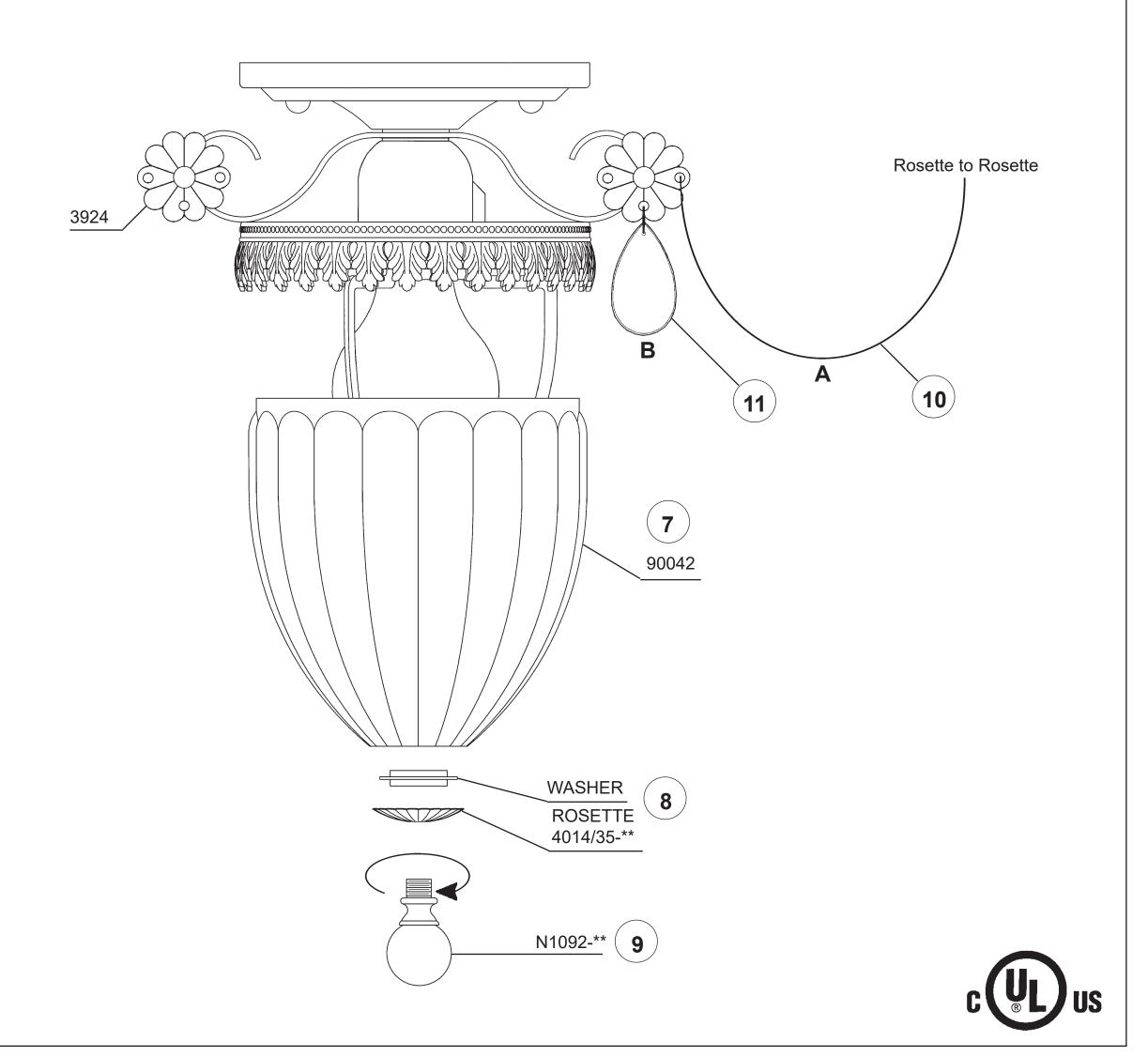
1239-___

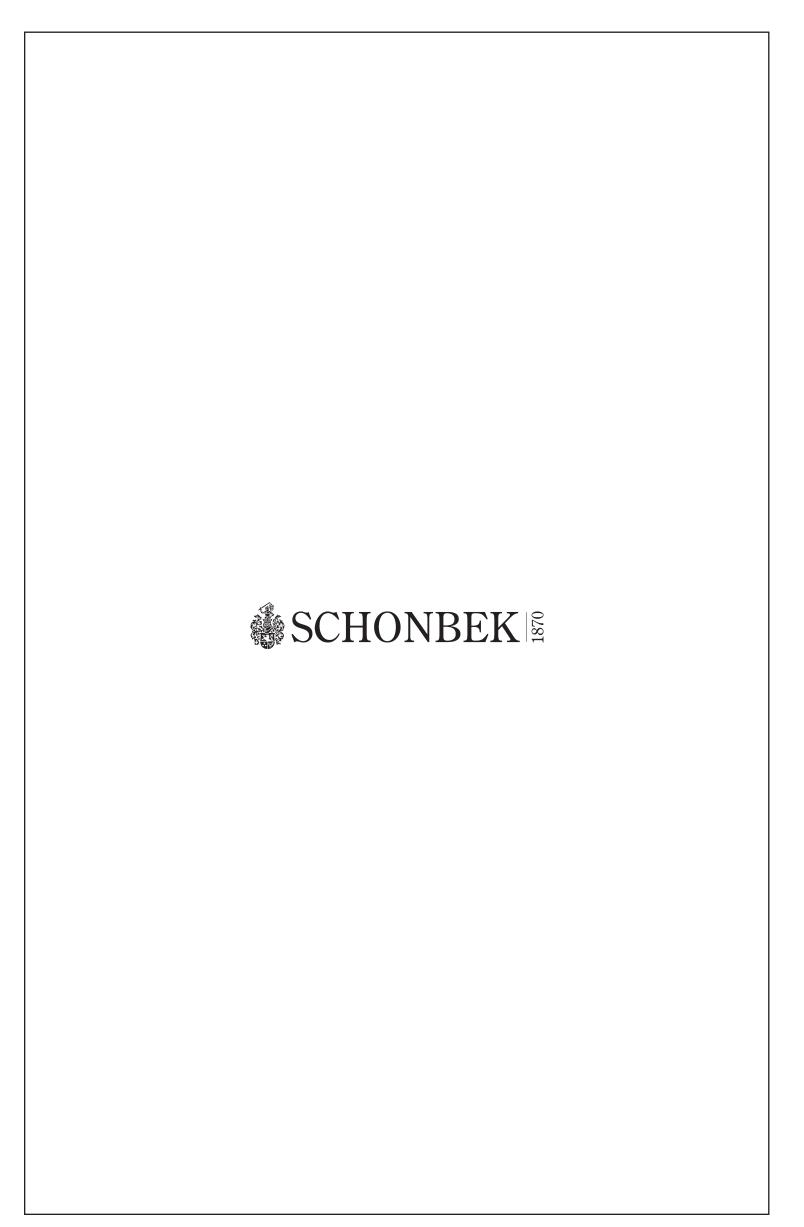




You will need 1 - Type A19 40 Watts Recommended 100 Watts Max MIN 75°C SUPPLY CONDUCTORS







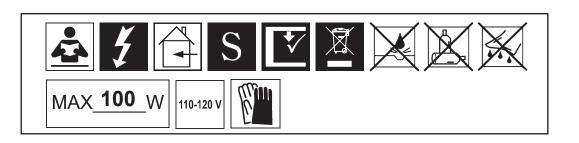
BAGATELLE 1239- ___ R



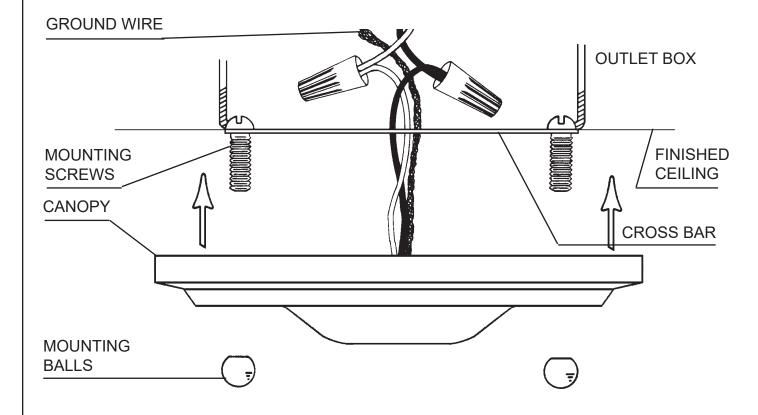
THIS DESIGN IS THE PROPRIETARY TRADE DRESS/TRADEMARK OF W SCHONBEK LLC.

1 Light
Diameter: 8"
Body Length: 9-1/2"
Hanging Weight: 3-1/2 lbs.





All electrical components must be installed by a licensed electrician in accordance with the National Electric Code and the appropriate local electrical codes.





1 Attach cross bar to outlet box.

2 Again, make sure that power to the outlet box is disconneced. Feed stem wires through cross bar and attach to power wires in outlet box. Fixture MUST be properly grounded.

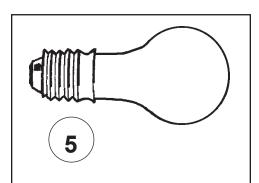
3 Attach canopy to ceiling with mounting balls, thereby retaining complete fixture against ceiling.

4 Screw bulb into socket. Test power to insure proper wiring before hanging trim from fixture.

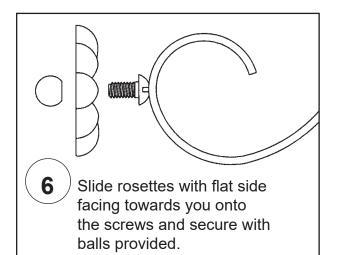


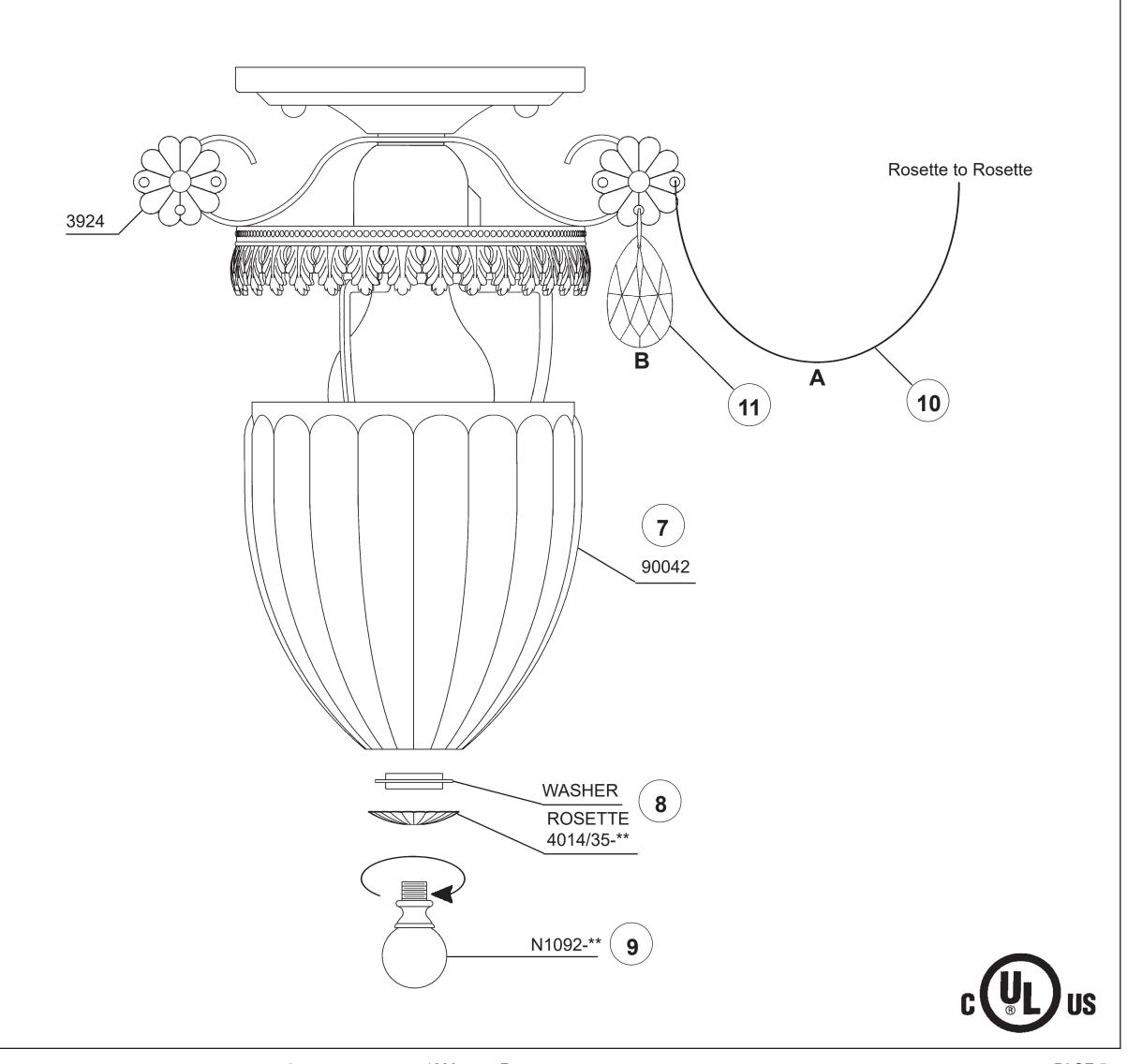



1239-___R



You will need 1 - Type A19 40 Watts Recommended 100 Watts Max MIN 75°C SUPPLY CONDUCTORS







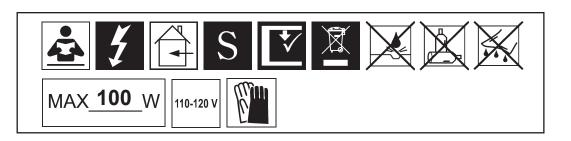
BAGATELLE 1239- ___ __ __



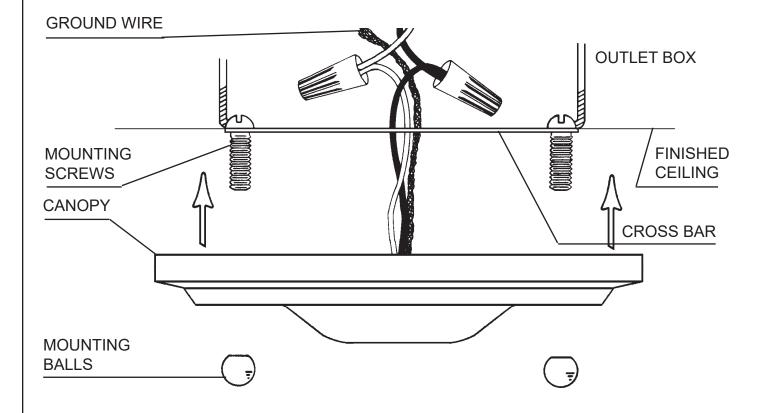
THIS DESIGN IS THE PROPRIETARY TRADE DRESS/TRADEMARK OF W SCHONBEK LLC.

1 Light
Diameter: 8"
Body Length: 9-1/2"
Hanging Weight: 3-1/2 lbs.





All electrical components must be installed by a licensed electrician in accordance with the National Electric Code and the appropriate local electrical codes.




1 Attach cross bar to outlet box.


2 Again, make sure that power to the outlet box is disconneced. Feed stem wires through cross bar and attach to power wires in outlet box. Fixture MUST be properly grounded.

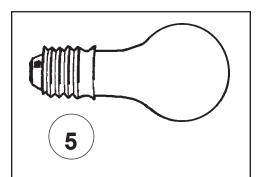
3 Attach canopy to ceiling with mounting balls, thereby retaining complete fixture against ceiling.

4 Screw bulb into socket. Test power to insure proper wiring before hanging trim from fixture.



1239-____ PAGE 2





You will need 1 - Type A19 40 Watts Recommended 100 Watts Max MIN 75°C SUPPLY CONDUCTORS

