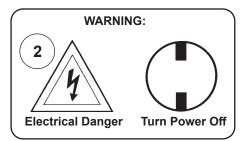
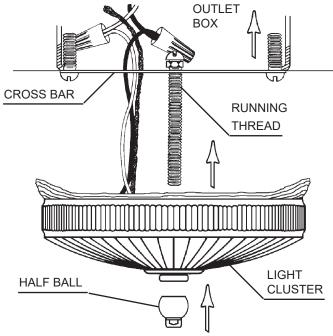
Instructions for electrician STEPS 2 - 5




All electrical components must be installed by a licensed electrician in accordance with the National Electric Code and the appropriate local electrical codes.



- **3** Remove crossbar from light cluster and attach to outlet box.
- **4** Feed stem wires through crossbar and attach to power wires in outlet box. Fixture MUST be properly grounded.
- **5** Place light cluster over thread attached to crossbar and secure with round nut and half ball.

CHANDELIER 2616- O TRIM DIAGRAM

(Finish Option)



HIS DESIGN IS THE PROPRIETARY TRADE DRESS/TRADEMARK OF W SCHONBEK LLC.

3 Lights Diameter: 11" Body Length: 7" Hanging Weight: 4 lbs.



See diagram on back page Follow steps in exact order Save this trim diagram for future reference

IMPORTANT Person who opens carton should record the following information for future service.	
CODE #	Four-digit number on outside of carton
PACKER #	See crystal package label.
ORDER #	See crystal package label.

Instructions for crystal trimming STEPS 6 - 13

