
CHANDELIER 5535AM TRIM DIAGRAM





CAUTION... RISK OF ELECTRICAL SHOCK. Make sure the electrical supply to the chandelier is turned off at the main fuse or circuit breaker before doing any installation. All electrical components must be installed by a licensed electrician in accordance with the National Electric Code and the appropriate local electrical codes.

HANGING WEIGHT: 23 pounds.

BULBS: 6 Candle shaped candelabra base B10 bulbs, recommend 25 watts for best appearance.

60 Watt Maximum

WARNING: This chandelier meets UL/CSA requirements. Any tampering will void UL/CSA certification.

MAINTENANCE:

Use a damp chamois to clean the glass frame.

UNDER NO CIRCUMSTANCES SHOULD METAL POLISHES, CLEANERS, ABRASIVES OR AEROSOL SPRAYS BE USED.

While the latest finishing techniques have been used on the metal frame, such finish cannot be unconditionally guaranteed. The main cause of deterioration, apart from certain atmospheric conditions, is improper cleaning.

To clean the crystals, polish with a soft, damp chamois.

You are cleaning delicate crystal... Take the greatest care.

IMPORTANT:

Do not clean crystals in a dishwasher. The finish of the metal clips and hangers will be ruined and the crystals may be damaged.

IN	MPORTANT
Please record t	he following information for future service.

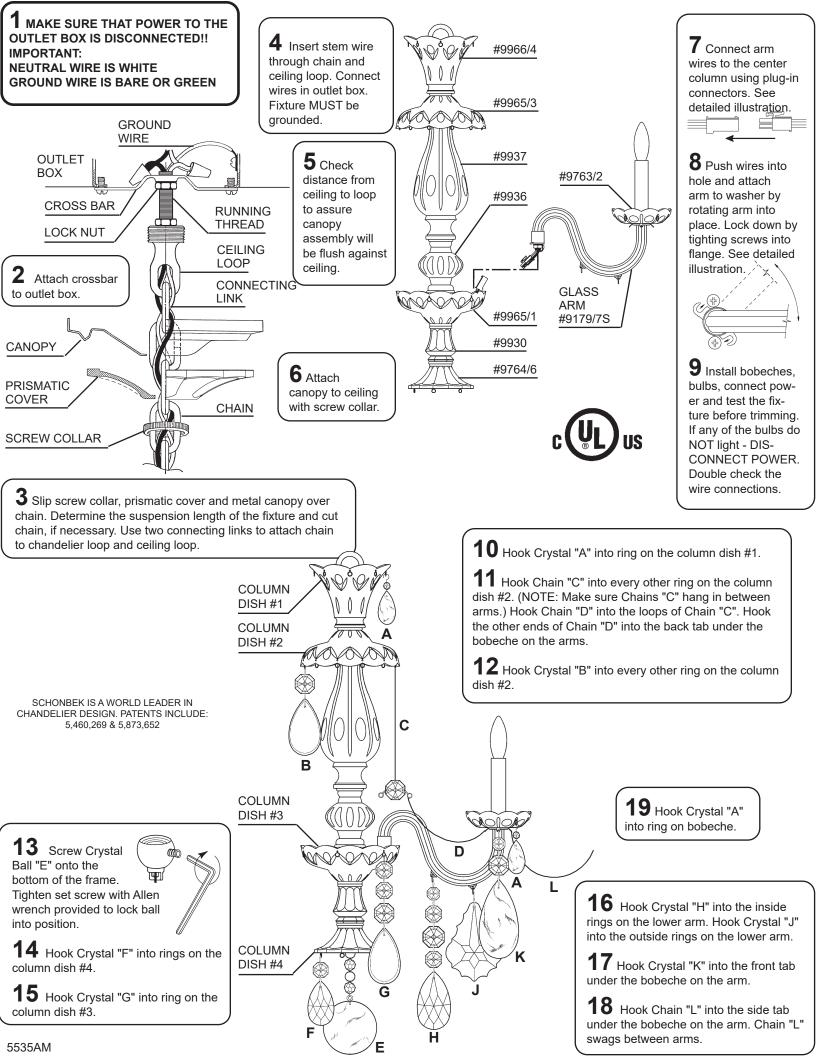
CODE # _____ Four-digit number on outside of carton.
PACKER # _____ See crystal package label.
See crystal package label.

CAUTION: Glass parts are fragile. COLOR-To avoid breakage use care when assembling or cleaning.


WHEN ORDERING REPLACEMENT ARM(S):

Give arm number from trim diagram Give color code from the arm itself





CHANDELIER 5535BK TRIM DIAGRAM





CAUTION... RISK OF ELECTRICAL SHOCK. Make sure the electrical supply to the chandelier is turned off at the main fuse or circuit breaker before doing any installation. All electrical components must be installed by a licensed electrician in accordance with the National Electric Code and the appropriate local electrical codes.

HANGING WEIGHT: 22 pounds.

BULBS: 6 Candle shaped candelabra base B10 bulbs, recommend 25 watts for best appearance.

60 Watt Maximum

WARNING: This chandelier meets UL/CSA requirements. Any tampering will void UL/CSA certification.

MAINTENANCE:

Use a damp chamois to clean the glass frame.

UNDER NO CIRCUMSTANCES SHOULD METAL POLISHES, CLEANERS, ABRASIVES OR AEROSOL SPRAYS BE USED.

While the latest finishing techniques have been used on the metal frame, such finish cannot be unconditionally guaranteed. The main cause of deterioration, apart from certain atmospheric conditions, is improper cleaning.

To clean the crystals, polish with a soft, damp chamois.

You are cleaning delicate crystal... Take the greatest care.

IMPORTANT:

Do not clean crystals in a dishwasher. The finish of the metal clips and hangers will be ruined and the crystals may be damaged.

IN	MPORTANT
Please record t	he following information for future service.

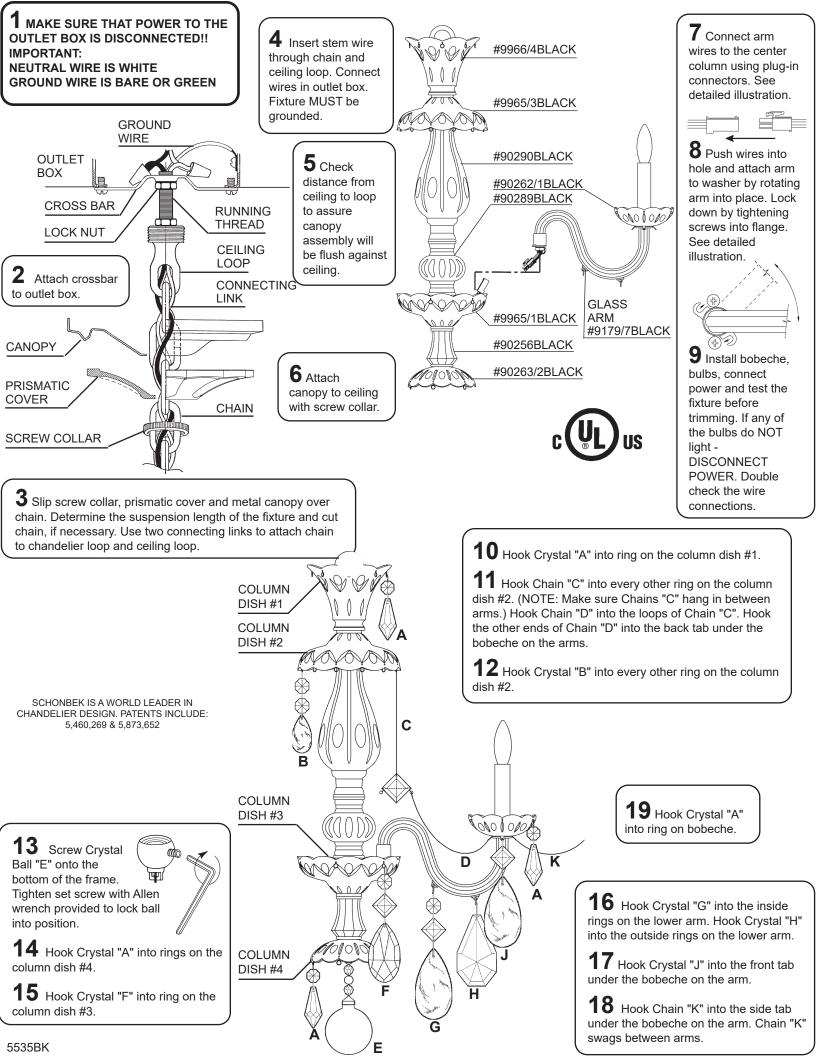
CODE # _____ Four-digit number on outside of carton.
PACKER # _____ See crystal package label.
ORDER # _____ See crystal package label.

CAUTION: Glass parts are fragile. COLOR→ To avoid breakage use care when assembling or cleaning.


WHEN ORDERING REPLACEMENT ARM(S):

Give arm number from trim diagram Give color code from the arm itself





CHANDELIER 5535CL TRIM DIAGRAM





CAUTION... RISK OF ELECTRICAL SHOCK. Make sure the electrical supply to the chandelier is turned off at the main fuse or circuit breaker before doing any installation. All electrical components must be installed by a licensed electrician in accordance with the National Electric Code and the appropriate local electrical codes.

HANGING WEIGHT: 22 pounds.

W SCHONBEK LLC.

BULBS: 6 Candle shaped candelabra base B10 bulbs, recommend 25 watts for best appearance.

60 Watt Maximum

WARNING: This chandelier meets UL/CSA requirements. Any tampering will void UL/CSA certification.

MAINTENANCE:

Use a damp chamois to clean the glass frame.

UNDER NO CIRCUMSTANCES SHOULD METAL POLISHES, CLEANERS. ABRASIVES OR AEROSOL SPRAYS BE USED.

While the latest finishing techniques have been used on the metal frame, such finish cannot be unconditionally guaranteed. The main cause of deterioration, apart from certain atmospheric conditions, is improper cleaning.

To clean the crystals, polish with a soft, damp chamois.

You are cleaning delicate crystal... Take the greatest care.

IMPORTANT:

Do not clean crystals in a dishwasher. The finish of the metal clips and hangers will be ruined and the crystals may be damaged.

IMPORTANT
Please record the following information
for future service.

CODE Four-digit number on outside of carton.

See crystal package label. See crystal package label.

CAUTION: Glass parts are fragile. COLOR To avoid breakage use care when assembling or cleaning.

WHEN ORDERING REPLACEMENT ARM(S):

Give arm number from trim diagram Give color code from the arm itself



