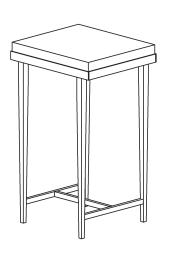
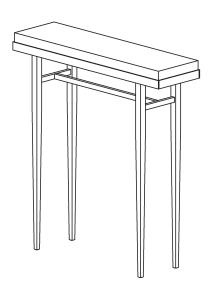
Wick Tables 750102, 750104, 750106 & 750108



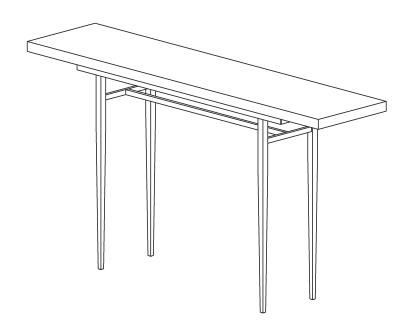




750104



750106



750108



ASSEMBLY & INSTALLATION INSTRUCTIONS



Wick Tables 750102, 750104, 750106 & 750108

Component Parts

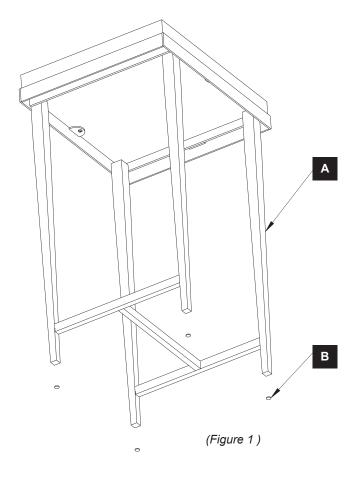
- A Table
- B Felt Pads (4)

ASSEMBLY & INSTALLATION INSTRUCTIONS



Wick Tables 750102, 750104, 750106 & 750108

- 1. Carefully unpack table from the carton.
- 2. Adhere felt pads to the legs of the table if desired.



Cleaning Instructions: Use a dry soft cloth for dusting purposes, do not rub. Never scrub, use an abrasive, or any solvent-based cleaning products, as this could damage the finish. Wipe dry with soft cloth.

If you need further assistance, please contact the dealer from which you purchased this product. We hope you enjoy your table!

* Hubbardton Forge will not be liable for injury or damage caused by improper use of this table.

