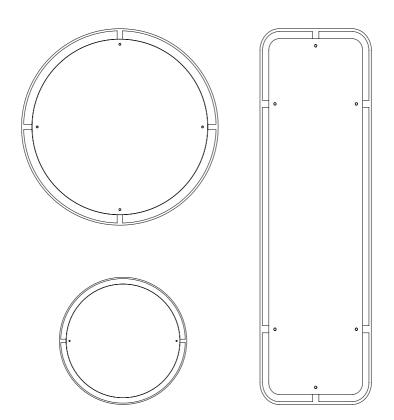
Nimbus Mirror by Krøyer-Sætter-Lassen





Congratulations:

Congratulations with your new Mirror designed by Krøyer-Sætter-Lassen. We hope you will enjoy using this item and follow these instructions to ensure correct installation. These instructions are provided for your safety. It is important that the instructions are read carefully and completely before mounting.

This A/I cover below items:

Nimbus Mirror, Ø110 Nimbus Mirror, Ø60 Nimbus Mirror, Rectangular

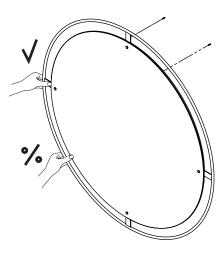
ATTENTION:

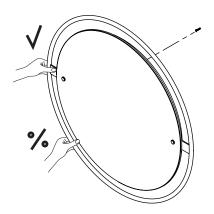
Use screws and wall plugs that are suitable for the walls in your home. If you are uncertain as to which types of screws/wall plugs to use, you should ask your hardware store.

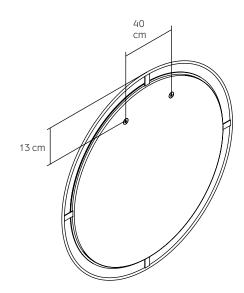


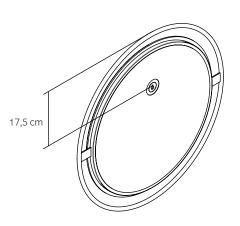
Correct Disposal of this product

This marking indicates that this product should not be disposed with other household wastes throughout the EU. To prevent possible harm to the environment or human health from uncontrolled waste disposal, recycle it responsibly to promote the sustainable reuse of material resources. To return your device, please use the return and collection system or contact the retailer where the product was purchased. They can take this product to environmentally safe recycling.









1 Nimbus Mirror, Rectangular

Attention Nimbus Mirror, 0110, 060 and Rectangular

