

1718 W. Fullerton Ave Chicago, IL 60614 Tel: 773-770-1195 Fax: 773-935-5613 www.edgelighting.com info@edgelighting.com

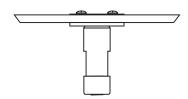


Installation Instructions for Monorail 4" Round Single Power Feed Canopy with 60 Watt 12 Volt Electronic LED Transformer

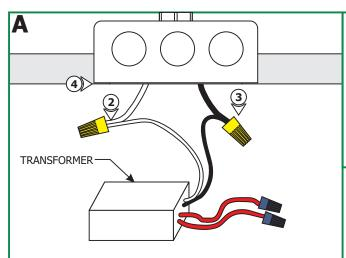
IMPORTANT INFORMATION

- This product is ETL listed for indoor dry locations.
- This product can be installed to a 4" electrical box with round plaster ring, or to an octagon electrical box.
- Minimum electrical box volume must be 6 cubic inches (98 cubic centimeters).
- This product should be installed by a qualified electrician.

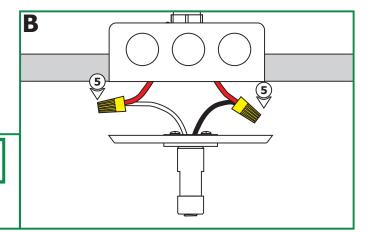
SAVE THESE INSTRUCTIONS!



Install the Electronic Transformer & Canopy

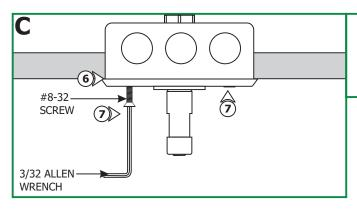


- 1: Turn the power to electrical box off.
- **2:** Connect the white transformer wire to the neutral power wire with a wire nut.
- **3:** Connect the black transformer wire to the hot power wire with a wire nut.
- **4:** Place the transformer and transformer wires inside the electrical box.



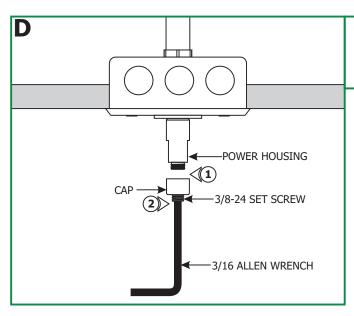
NOTE: Use the universal round crossbar (provided) if the electrical box holes are not spaced 2-3/4" apart.

5: Connect each low voltage wire transformer to one power feed canopy wire with a wire nut.



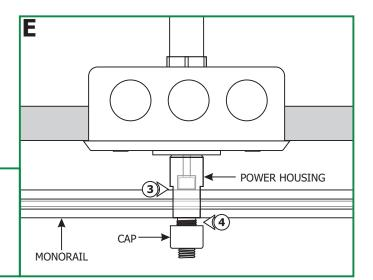
- **6:** Place all wires inside the electrical box.
- **7:** Secure the power feed canopy to the electrical box by tightening the two provided #8-32 screws with the 3/32 Allen wrench.

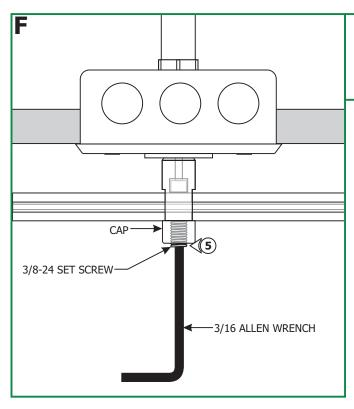
Install the Monorail to Power Feed Canopy



- 1: Unscrew the cap from power housing.
- **2:** Slightly loosen the 3/8-24 set screw on the cap with the 3/16 Allen wrench provided, **DO NOT REMOVE IT**.

- **3:** Place the Monorail into the power housing. Make sure that the Monorail is supported by the standoffs. Refer to the instructions provided with the standoffs.
- **4:** Tighten the cap to the power housing. <u>Make sure the cap</u> <u>is not cross threaded.</u>





5: Tighten the 3/8-24 set screw on the cap firmly with the 3/16 Allen wrench provided for proper power connection.

<u>CAUTION:</u> **Risk of Fire: MAX** load of Fast Jack LED canopy is **60** watt.