

1718 W. Fullerton Ave Chicago, IL 60614 Tel: 773-770-1195 Fax: 773-935-5613 www.edgelighting.com info@edgelighting.com

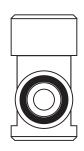


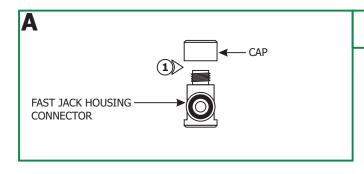
## Installation Instructions for Monorail Wall Fast Jack Fixture Connector

## **IMPORTANT INFORMATION**

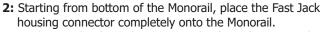
- This product is ETL listed for indoor dry locations.
- The product is intended to be used with Edge Lighting Monorail Wall systems only.

## **SAVE THESE INSTRUCTIONS!**

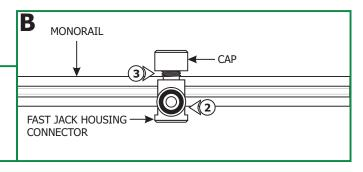


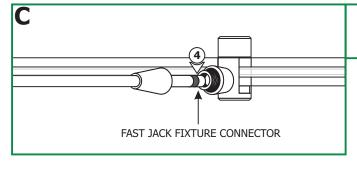


1: Remove the cap from the Fast Jack housing connector.



**3:** Replace and tighten the cap completely to the Fast Jack housing connector. Make sure that the Fast Jack housing connector is not cross threaded.





**4:** Push the Fast Jack fixture connector into the Fast Jack housing connector.

**5:** Tighten the Fast Jack fixture connector completely into the Fast Jack housing connector.

