

1718 W. Fullerton Ave Chicago, IL 60614 Tel: 773-770-1195 Fax: 773-935-5613 www.edgelighting.com info@edgelighting.com TEB-75L-24DC

904-TEB-75L-24DC-03



Installation Instructions for 75 Watt 24 Volt DC Power Supply

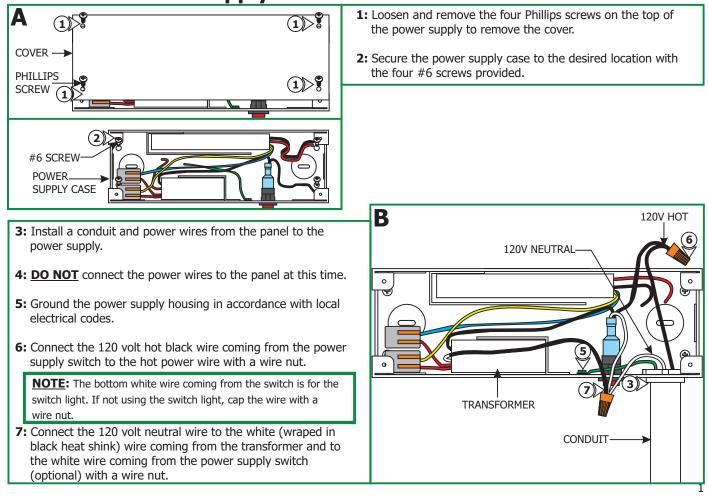
GENERAL INFORMATION

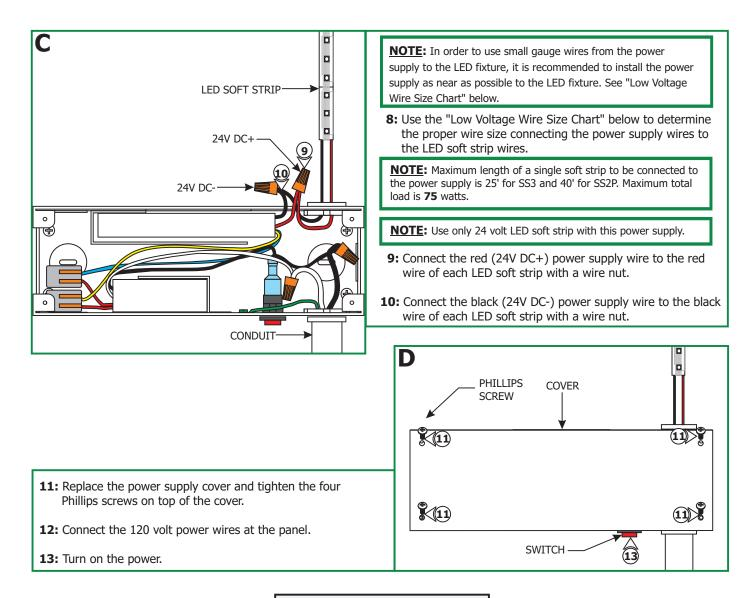
- **<u>RISK OF FIRE:</u>** This product must be installed by a qualified electrician. Turn the power to the electrical box off during installation. Read the "Important Safety Instructions " before installation.
- This product is not suitable for wet locations. It is approved for the use at any height above the finished floor.
- A typical installation is shown. Specific installation must be in accordance with the local electrical codes.
- **TO REDUCE RISK OF FIRE**, it is important to wire the power supply for the system as described in this installation instruction.
- Load the power supply to **MAXIMUM 75** Watts.

SAVE THESE INSTRUCTIONS!

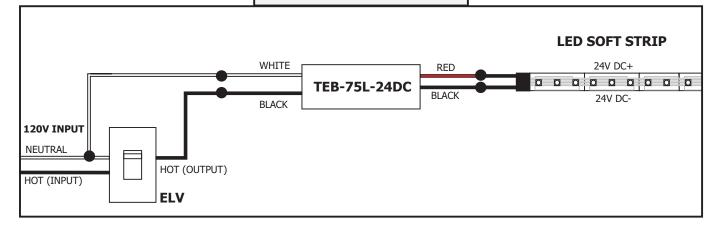
Install the Power supply

- **IMPORTANT SAFETY INSTRUCTIONS**
- Do not install this power supply in a wet location.
- To reduce the risk of the system overheating and possibly causing a fire, make sure all the connections are tight.
- Do not install *LED fixture closer than three inches or as specified in the *LED fixture installation instructions to curtains or similarly combustible materials. Keep insulation at least 3" away from the enclosure.
- Turn the electrical power off before modifying the lighting system in any way.
- The system is "ETL" listed for USA and Canada only when all the products used are supplied by Edge Lighting.
- For dimming options refer to EDGELIGHTING.COM.
- * See LED fixture installation instructions for proper placement.





Overall Wiring Diagram



	LOW VOLTAGE WIRE SIZE CHART				
TRANSFORMER WATTAGE		WIRE SIZE UP TO 48 FT	WIRE SIZE FOR 49-65 FT	WIRE SIZE FOR 66-107 FT	
75 WATT 24 Volt		#14 GA	#12 GA	#10 GA	