1.6

700LMPCO_



ACCESSORIES

GENERAL PRODUCT INFORMATION:

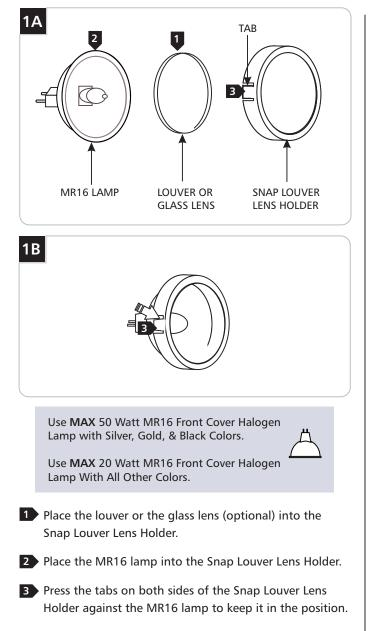


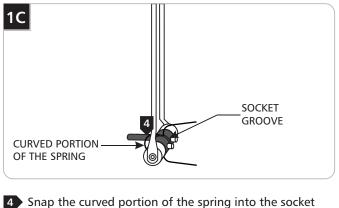


This product is suitable for indoor dry locations only.

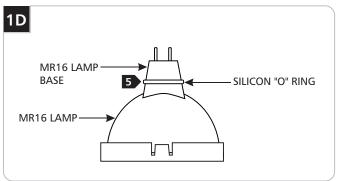
This product must be used with Tech Lighting systems only.

Installing the Lil Wok



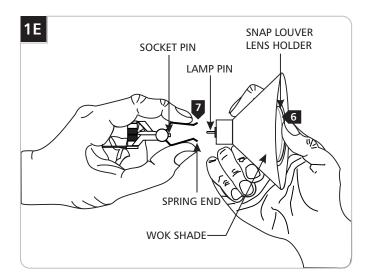






5 Put the silicon ring over the MR16 lamp base.

1



6 Place the Snap Louver Lens Holder assembly into the Lil Wok shade.

 With the other hand squeeze the spring ends towards each other; meanwhile, place the spring ends into the Lil Wok shade and push the lamp pins all the way into the socket pins.

SAVE THESE INSTRUCTIONS!



© 2008 Tech Lighting, L.L.C. All rights reserved. The "Tech Lighting" graphic is a registered trademark of Tech Lighting, L.L.C. Tech Lighting reserves the right to change specifications for product improvements without notification. A Generation Brands Company