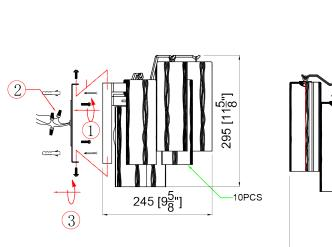
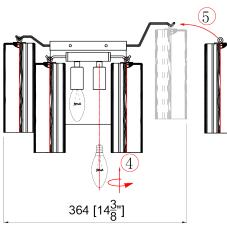
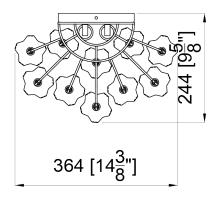
CRYST RAMA



ASSEMBLY INSTRUCTION MODEL ADD-302-AG-AM









All electrical components must be

installed by a licensed electrician

in accordance with the National

Electric Code and the appropriate

local electrical codes.



You will need 2 Candelabra Base Bulb 40 Watts Recommended 60 Watts Max. USE LED BULBS FOR EXTENDED USE (This fixture is damp rated)

How to Install

- 1. Place the mounting plate over the outlet box and mark two points on the wall with same distance as between the two holes on the mounting plate.
- 2. Drill the holes at the marked points and insert the plastic anchors into the holes. Attach the mounting plate onto the outlet box using the anchor screws.
- **3.** Attach the backplate onto the mounting plate using the screws.
- 4. Install the bulb into the socket.
- 5. Dress the glass as illustrated.

Glass Sets

1. 10pcs Amber glass 2 3/4x7 3/4"

WARNING: This product can expose you to Lead, which is known to the State of California to cause cancer and/or birth defects or reproductive harm. For more information go to www.P65Warnings.ca.gov





PART NUMBER MODEL ADD-302-AG-AM

Part Number

Part Numbers

- A. (1)-Frame
- B. (1)-Backplate W7xH6 3/4xD3/4" (XBN302AGBKP7IN)
- C. (10)-Glass 2 3/4x7 3/4" (XBN300AGAMGLA7.75IN)

