AJ FLOOR

The fixture emits downward directed light. The angle of the shade can be adjusted to optimize light distribution. The shade is painted white on the inside to ensure a soft comfortable light.





Arne Jacobsen

Arne Jacobsen was born and raised in Copenhagen. In 1927, he graduated as an architect from the Royal Danish Academy of Fine Arts in Copenhagen. After graduating, he obtained his first job at the office of the City Architect of Copenhagen launching his own office only two years later.



Carl Hansen & Son Showroom



Sparekassen Vendsyssel

Product info

Information

The white version is supplied with a white cable. The other versions are supplied with a black cable.

Mounting

Cord type: White (White finish), black (non-white finish). Cord length: 9'. Switch: In-line on/off foot switch provided.

Finish

Dark green, dark grey, aubergine, light grey, midnight blue, pale petroleum, rusty red, yellow ochre, black or white, wet painted.

Materials

Base: Die cast zinc. Shade: Spun steel. Stem: Steel.

Compliance

cULus, Dry location.

Light source

A-19/medium

Information

The white version is supplied with a white cable. The other versions are supplied with a black cable.

Related products







AJ Table

AJ Wall

AJ 50 Wall







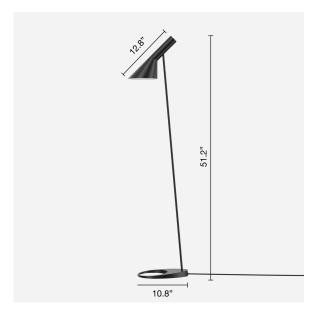
AJ Royal

AJ Mini Table

AJ Garden Bollard



AJ Oxford Table Lamp



Product variants

Color	Cable type	Light source	Voltage frequency
Aubergine	Blk	A-19/medium	-
Black	Wht	E26	120V
Dark green			
Dark grey			
Light grey			
Midnight blue			
Pale petroleum			
Rusty red			
Stainless steel polished			
○ White			
Yellow ochre			

Product description

Terse and iconic design
A semi-conical fixture head.
An arm fixed to a round mounting box holds the fixture head.
Fixture head pivots to direct light as needed.
Different colour variants.
Is a member of a product family for both outdoor and indoor

Mounting

Portable fixture plugs into standard wall outlet.

Light description

The fixture emits glare free, directed light.

Combined direct and indirect light ensures directed light with soft shadows

The shade is painted white on the inside to ensure a soft comfortable light distribution.

Design

Arne Jacobsen

Material

Fixture head and wall box: spun steel, 1. 5mm (0. 06") thick, wet painted. Arm: extruded steel, 1. 5mm (0. 06") thick, wet painted. Base: cast zinc plated steel, 1. 5mm (0. 06") thick. Switch: on/off, phenolic, on cord. Socket: Porcelain, medium base for A-19, frosted envelope lamps.

Weight

Min: 7.524 lbs Max: 7.99 lbs

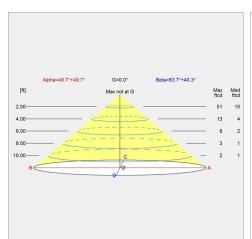
Finish

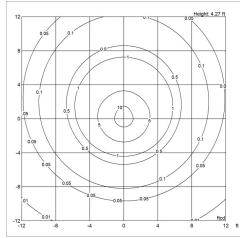
Voltage

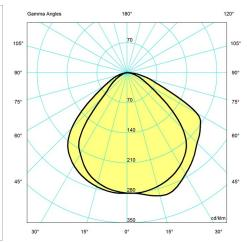
120V

Light distribution diagrams

Cartesian Isolux Polar







Spare parts & accessories

 Product
 Variant number

 FOOT SWITCH, ON/OFF, BLACK
 5717000000