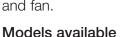
Maestro® Occupancy sensing switch

The Lutron® Maestro® Occupancy sensing switch combines a Maestro® switch with a passive infrared occupancy or vacancy sensor. The sensor detects the heat from occupants moving within an area to determine whether the space is occupied. Based on the feedback from the sensor, the occupancy sensing switch will adjust the load accordingly.

Features

- Passive infrared sensors with exclusive Lutron_® XCT_™
 Technology for fine motion detection
- 180° sensor field-of-view
- Up to 30 ft x 30 ft (9 m x 9 m) [900 ft² (81 m²)] major motion coverage and 20 ft x 20 ft (6 m x 6 m) [400 ft² (36 m²)] minor motion coverage
- Occupancy version can be set to Auto-ON / Auto-OFF or Manual-ON / Auto-OFF
- Vacancy version available to meet CA Title 24 requirements
- Adjustable timeout (1, 5, 15, or 30 minutes) and high/low sensitivity adjustment
- Occupancy sensing switch loads: incandescent, halogen, ELV, MLV, CFL, LED, magnetic fluorescent, electronic fluorescent, and fan.



MS-OPS2

MS-OPS5M

MS-OPS6M2-DV

MS-OPS6M2N-DV

UMS-OPS6M-DV

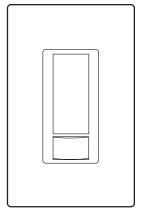
MS-VPS2

MS-VPS5M

MS-VPS6M2-DV

MS-VPS6M2N-DV

UMS-VPS6M-DV

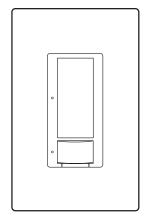




MS-VPS2 MS-VPS5M

MS-VPS6M2-DV

MS-VPS6M2N-DV



UMS-OPS6M-DV UMS-VPS6M-DV

LUTRON SPECIFICATION SUBMITTAL							
Job Name:	Model Numbers:						
Job Number:			Ī				

369666c 2 09.11.12

Specifications

Regulatory Approvals

- UL_® Listed to U.S. and Canadian safety requirements.
- NOM Certification (MS- models only).

Power

- 120 V ~ 50/60 Hz¹
- 120−277 V~ 50/60 Hz¹

Key Design Features

- · All lighting loads.
- Crush/tamper resistant lens.
- Smart ambient light detection.
- Adaptive switching algorithm for extended relay life.
- XCT™ Technology for fine motion detection.
- Lutron® patented Softswitch®.

Environment

 Ambient operating temperature: 32 °F to 104 °F (0 °C to 40 °C), 0%-90% humidity, non-condensing. Indoor use only.

Warranty

 5-Year Limited Warranty. For additional Warranty information, please visit <u>www.lutron.com/</u> TechnicalDocumentLibrary/Sensor Warranty.pdf

Additional Information

- When using MS-OPS2, MS-OPS5M, MS-OPS6M2-DV, MS-VPS2, MS-VPS5M, or MS-VPS6M2-DV on GFI-controlled circuits, please see Lutron_® P/N 048440.
- For Maestro® Occupancy sensing dimmer models, please see *Lutron® P/N 369270*.
- For use with MA-AS, MSC-AS, MA-AS-277, or MSC-AS-277 to control the load from more than two locations, please see *Lutron* P/N 048435.
- For more information, please see <u>www.lutron.com/</u> occvacsensors
- Lutron Technical Hotline: 1.800.523.9466.

Advanced Features

Switching

- Standard zero cross—maximizes relay life by switching at the point of minimum energy on the AC power curve.
- Adaptive zero cross—maximizes relay life by switching at the point of minimum energy on the AC power curve. Actively adapts to variations in relay timing.
- Lutron® Patented Softswitch® circuit—eliminates arcing at mechanical contacts when loads are switched. Extends relay life to an average of 1,000,000 cycles (on/off) for resistive, capacitive, or inductive sources.

XCT_™ Technology

LUTRON SPECIFICATION SUBMITTAL							
Job Name:	Model Numbers:						
Job Number:							

¹ Maximum current ratings for individual models are provided in the **Selection Matrix** on page 4.

369666c 3 09.11.12

Custom Settings

Ambient Light Detection

Lights turn on only if natural light in room is low.

 Smart—Ambient light threshold adjusts precisely to the user's preference.

Instructions: If switch turns on when there is enough natural light, or if switch does not turn on when there is not enough natural light, press the large button within 5 seconds of entering the room. Over time, this interaction will "teach" the switch your preferred setting.

Presets—high, medium, low, and disabled.

Sensor Operation

- Occupancy/Vacancy: Auto-ON / Auto-OFF or Manual-ON / Auto-OFF
- Vacancy only: Manual-ON / Auto-OFF only

Timeout Options

(See Additional Features on page 5 for default settings)

- 1 Minute
- 5 Minutes
- 15 Minutes
- 30 Minutes

Sensitivity Options

- High sensitivity (default)
- Low sensitivity

Auto-ON Options

(MS-OPS and UMS-OPS only)

- Occupancy (default): Auto-ON / Auto-OFF
- Vacancy*: Manual-ON / Auto-OFF
- Low Light: Lights turn on only if needed (if ambient light is below threshold)
 - * There is a 15-second grace period that begins when the lights are automatically turned off, during which the lights will automatically turn back on in response to motion. This grace period is provided as a safety and convenience feature in the event that the lights turn off while the room is still occupied, so that the user does not need to manually turn the lights back on. After 15 seconds, the grace period expires and the lights must be manually turned on.

Manual Off-While-Occupied Options

(MS-OPS and UMS-OPS only — see $\bf Additional\ Features$ on page 5 for default setting)

Enabled

- When the Occupancy sensing switch is manually turned off, the Occupancy sensing switch will not turn the lights back on automatically while the room is occupied.
- Once the room is vacated, the Auto-ON feature returns to normal operation after the timeout period has expired.
- This may be the preference in conference rooms or classrooms while viewing presentations. This feature requires motion to keep the lights off.

Disabled

- When the Occupancy sensing switch is manually turned off, the Auto-ON feature will return to normal operation after 25 seconds.
- This may be the preference if the user always wants the lights to turn on upon entering and the lights to turn off when the room is vacant.

LUTRON SPECIFICATION SUBMITTAL							
Job Name:	Model Numbers:						
Job Number:							

369666c 4 09.11.12

Selection Matrix

	Vaca	ancy	only ²	(Title	24 c	ompl	iant)						
Single-pole only													
	Works with standard mechanical 3-way switch ³							3	Single-pole / 3-way capability				
				Wor	ks wi	th co	mpar	nion s	witch	1 ^{3, 4}			Capability
					All li	ghtin	g loa	ds (1	20 V^	~ onl	y)		
						All li	l lighting loads (120-277 V∼ only)					l .	
							Fan	(120 V~)				Max current rating	
								Ligh	Light + Fan (120 V∼)				
									Neu	tral w	ire requ	uired	
										Ground wire required for functionality		Off-state power	
									Minimum load required				
												Relevant wiring diagram	
Model Number ¹													_
MS-OPS2-XX		✓			2 A					✓		1	
MS-OPS5M-XX			✓	✓	5 A		3 A	3 A		✓		2, 3, 5	
MS-OPS6M2-DV-XX			✓	✓		6 A	3 A	3 A		✓		2-6	
MS-OPS6M2N-DV-XX			✓	✓		6 A	3 A	3 A	✓			7–11	
UMS-OPS6M-DV-XX ⁵				✓		6 A	3 A	3 A			25 W	12-17	
MS-VPS2-XX	✓	✓			2 A					✓		1	
MS-VPS5M-XX	✓		✓	✓	5 A		3 A	3 A		✓		2, 3, 5	
MS-VPS6M2-DV-XX	✓		✓	✓		6 A	3 A	3 A		✓		2-6	
MS-VPS6M2N-DV-XX	✓		✓	✓		6 A	3 A	3 A	✓			7–11	
UMS-VPS6M-DV-XX ⁵	√			√		6 A	3 A	3 A			25 W	12-17	

¹ XX in model number represents color/finish code.

LUTRON SPECIFICATION SUBMITTAL						
Job Name:	Model Numbers:					
Job Number:						

 $^{^{\}mathbf{2}}$ Occupancy sensors can be configured as Auto-ON / Auto-OFF or Manual-ON / Auto-OFF. Vacancy sensors are configured as Manual-ON / Auto-OFF only.

³ Standard mechanical 3-way switch cannot be combined with companion switch.

⁴ Companion switch MA-AS, MSC-AS, MA-AS-277, or MSC-AS-277 is required for multi-location installations (more than two locations controlling the same lighting circuit). Up to nine companion switches may be connected.

⁵ BAA-compliant models.

369666c 5 09.11.12

Additional Features

	Crush/tamper-resistant lens								
		Ambient light detection							
			Switching						
				XCT _™ technology					
					Manual off-while-occupied default setting				
						Default timeout (minutes)			
Model Number ¹									
MS-OPS2-XX		Smart	Standard	✓	Disabled	5			
MS-OPS5M-XX		Smart	Standard	√	Disabled	5			
MS-OPS6M2-DV-XX	✓	Smart	Adaptive	✓	Enabled	15			
MS-OPS6M2N-DV-XX	✓	Smart	Adaptive	✓	Enabled	15			
UMS-OPS6M-DV-XX		Presets	Softswitch _®	√	Enabled	5			
MS-VPS2-XX		Smart	Standard	√		5			
MS-VPS5M-XX		Smart	Standard	✓		5			
MS-VPS6M2-DV-XX	✓	Smart	Adaptive	✓		15			
MS-VPS6M2N-DV-XX	✓	Smart	Adaptive	✓		15			
UMS-VPS6M-DV-XX		Presets	Softswitch _®	✓		5			

¹ XX in model number represents color/finish code.

369666c 6 09.11.12

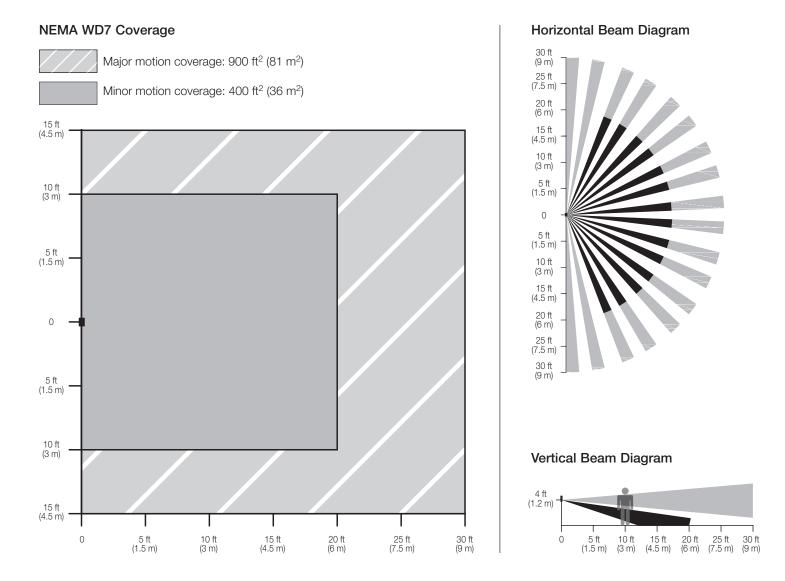
Occupancy Sensing Switch Placement and Operation


- The ability of the Occupancy sensing switch to detect motion requires line-of-sight of room occupants. The Occupancy sensing switch must have an unobstructed view of the room.
- Hot objects and moving air currents can affect the performance of the Occupancy sensing switch.
- The performance of the Occupancy sensing switch depends on a temperature differential between the ambient room temperature and that of room occupants. Warmer rooms may reduce the ability of the Occupancy sensing switch to detect occupants.

Definitions

Major motion: movement of a person entering or passing through an area.

Minor motion: movement of a person occupying an area and engaging in small activities (e.g., reaching for a telephone, turning the pages of a book, opening a file folder, picking up a coffee cup).



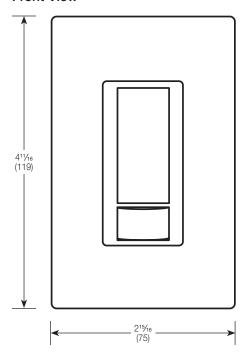


369666c 7 09.11.12

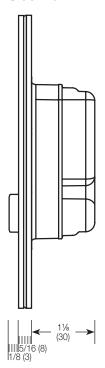
Dimensions

Measurements shown as: in (mm).

Front View

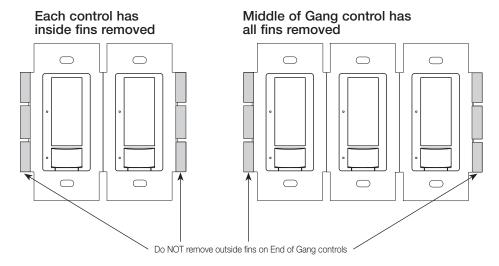






Ganging

When ganging with other controls in the same wallbox, remove inside fins (UMS-OPS6M-DV and UMS-VPS6M-DV only).



Job Number: Page 7 Model Numbers: