VANISHING POINT REBEL

12VAC

DESIGNED BY GREGORY KAY | ASSEMBLED IN AMERICA | PATENT PENDING




REV 07.15.22



The Vanishing Point Rebel Plaster-In System offers four distinct mounting options. Drywall Applications: **VR** - Remote Power Supply (Order Separately) NO visible canopy, you will only see the 0.5" connection at the ceiling as the Fast Jack fixture vanishes into the ceiling. You may feed up to thirty 8 watt LED fixtures with 12V remote power supply. **V2P** - Connection point at ceiling will show a slight outline of the 2.0" round canopy, ELV power supply fits within the J-box. May be painted over to hide 2" round outline of canopy, but will need to be repainted if power supply needs to be replaced. Millwork Application: **V2MR** - Connection point at ceiling 2.0" canopy sits flush in Millwork ceilings for a clean look. You may feed up to thirty 8 watt LED fixtures with 12V remote power supply. **V2MP** - Connection point at ceiling 2.0" canopy sits flush in Millwork ceilings with included ELV power supply that fits inside J-box.

FINISH





PHYSICAL:

I III OIOAL.	
Construction	Spun Brass
Mounting Options	4 options: VR / V2P / V2MP / V2MR Fast Jack Connection
Accessory	Hexcell Louver, Snoot, Film Lens Soft Focus or Linear Spread, Optical Lens, Dichroic Glass Lens. See page 3 for additional spec information.
Fixture Tilt	90°
Fixture Rotation	360°
Average LED Life	35,000 hrs
Warranty	Pro-rated 5 year warranty

LUMEN PERFORMANCE: SOR	AA BRILLIANT STATIC WHITE
WATTAGE	7.5W
KELVIN	2700K or 3000K
BEAM ANGLES	10°/25°/36°
LUMEN FLUX	575 to 630
LUMENS PER WATT (Im/w)	77 to 84
CRI	90

LUMEN PERFORMANCE: SOL LIGHT WARM DIM										
WATTAGE	7.73W									
KELVIN	3000K dims to 1900K or 2700K dims to 1900K									
BEAM ANGLES	24°/36°									
LUMEN FLUX	468									
LUMENS PER WATT (Im/w)	58									
CRI	97									



V2P-FJ12Vanishing Point 2" Flush Canopy to drywall, with ELV power supply in J-Box

ELECTRICAL:

Input Voltage	VR / V2MR: Input Voltage 12VAC Remote Power Class 2 at 60 watt up to 15' away or
	UL2108 (not included)

V2P / V2MP: 120-277VAC; Output Voltage 12VAC up to 50 Watts power supply is included in J-box

Power Consumption	Maximum 9 watt LED MR16 lamp GU 5.3 base - 12 volt (sold separately)
Power Supply	Requires 12VAC-compatible power source (order separately)
Dimming	To 1% Percent, Flicker <25%Triac and ELV dimming standard. Compatible with
	Lutron Diva, Skylark and Legrand ELV dimmers. (Ordered separately).
Location	Suitable for damp or dry location, interior use only
Approvals	ETL (Conforms to UL1598 and CSA 22.2 #250.0) Class 2 with 60 watt Transformer



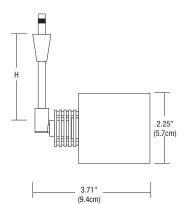
V2MP-FJ12
Vanishing Point 2" Flush Canopy for
Millwork, with ELV power supply in
J-Box V2M Millwork canopy with
Remote power supply

	System		Туре		Fixture		Stem Height		Finish
	VR	_	FJ12	_	REB	_	1	-	SN
VR	Vanishing Point 0.5" Connector In Drywall, No Outline of Canopy at connection point, Remote Power Supply (sold separately)	_	FJ12 Fast Jack 12VAC		REB Rebel		1 1.2" (2.5cm) 6 6" (15.2cm)	SN	Antique Bronze Satin Nickel
V2P	Vanishing Point 2.0", Slight Outline of 2" Flush of White Canopy, With Power Supply							WH	White

V2MR	Vanishing Point 2" Millwork Flush-Mount Canopy, Remote Power Supply (sold separately)
V2MP	Vanishing 2" Millwork Flush-Mount Canopy, With Power Supply Included in J-Box

PROJECT.	FIXTURE TY	E DATE	
PHOJECT	FIXTORE IT		





FJ12-REB

POWER SUPPLY IN CANOPY (INCLUDED):

12VAC Class 2 60 Watt ELV Power Supply

REMOTE POWER SUPPLY (SOLD SEPARATELY):

ELV, 0-10V, Universal

DIMMING


Dimming options include Lutron, Legrand Adorne, Leviton and Signify by Phillips compatible dimming controls. (Ordered separately).

WARRANTY / LABELS:

Pro-rated 5 year warranty. Assembled in America ETL (Conforms to UL1598 and CSA 22.2 #250.0)



VR-FJ12 Vanishing Point Flush to drywall, plaster in, with Remote Power (Ordered separately)



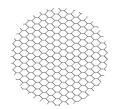
V2P-FJ12Vanishing Point 2" Flush Canopy to drywall, with ELV power supply in J-Box



V2MP-FJ12 Vanishing Point 2" Flush Canopy for Millwork with Power

PROJECT FIXTURE TYPE DATE





MR16 HEXCELL LOUVER

MR16 Hexcell Louver Accessory eliminates glare. 2" diameter x .125" thick.

Accessory

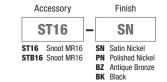
L016-H

LO16-H MR16 Hexcell Louver



SNOOT

The Snoot prevents glare and focuses the projected light from the lamp.





FILM LENS SOFT FOCUS

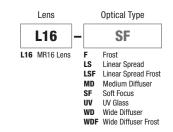
SF Soft Focus diffuses a beam pattern to provide even illumination. LS Linear spread lens directs 10°, 15°, 25° beams into an elongated shape. This is typically used in long rectangle paintings and art work, 35°, 40°, 60° lamps produce an elongated oval shape used in art work and wall washing.





2" ROUND GLASS OPTICAL LENS

The soft focus lens reduces lamp glare, spread lenses elongate and diffuser lenses diffuse the light beam. UV filter lens allows quality light to pass through while blocking the ultra violet radiation.





PROJECT

2" ROUND DICHROIC GLASS LENS

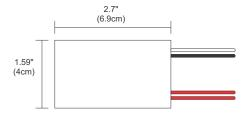
Dichroic lenses operate on a passive-reflective basis, reflecting unused wavelengths while allowing desired portions of the spectrum to pass through. Dichroics are high in transmission, producing brighter, cleaner, saturated colors.

	Lens			Dichroic Color				
	L16	_	RD					
L16	MR16 Lens	1	BL	Blue				
			CW	Cool White (3100K-4250K)				
			DP	Dark Pink				
			GR	Green				
			MG	Magenta				
			PH	Peach				
			RD	Red				
			ΥL	Yellow				
	DATE	=						

FIXTURE TYPE





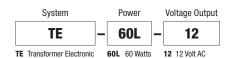




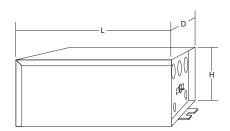
REMOTE 60W 12VAC CLASS 2 POWER SUPPLY

TE-60L-12 60 Watt 12VAC Electronic Transformer converts 120 volt line voltage to 12 volts and features built-in short-circuit protection. The solid, lightweight remote power supply fits inside a standard electrical junction box behind a power feed canopy. Must be in an accessible location or inside an electrical box. Must be within 10' of lamp, max six 9 watt fixtures.

- No load technology, works with LED AC loads
- Isolated output power per NEC and UL safety requirements
- UL recognized/listed Class 2 power supply, meets UL 2108 requirements
- Auto-reset; Short circuit, Overload and Thermal protection
- Soft start
- Dimmable with ELV dimmer



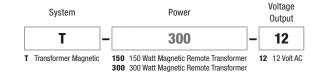




Dimensions: 8.75"(L) x 4.4"(D) x 3.8"(H) (22.2cm x 11.2cm x 9.7cm)

REMOTE MAGNETIC TRANSFORMER UL2108 150W AND 300W 12VAC POWER SUPPLY (SOLD SEPARATELY)

The 150 watt or 300 watt 12 Volt Remote Magnetic Transformer converts 120VAC line voltage into 12VAC low voltage power and are protected by fast-acting circuit breakers. The low voltage output powers the Vanishing Point System up to 40' away, the 12 volt wire will be in conduit in accordance with UL2108. Power up to 30 Vanishing Point fixtures using a single power supply at 300 Watts and 9 Watts per Lamp. Dimmable with Magnetic Low Voltage Dimmer sold separately.



PROJECT	FIXTURE TYP	DATE	
PROJECT	FIXTURE LYF	DATE	



12VAC LED MR16



REV 07.15.22

	SOL LIGHT WARM DIM												
Brand	Brand Ordering Code Watts CRI R9 Beam Angle (Hours) CCT Warm Dim Lumens Per Watt Voltage Certification											Halogen Equivalent	
PureEdge Lighting	MR16-12V-8W-FL-27KWDH-SL	8	97+	85	36	30,000	2700K dims to 1800K	390	50	12V	Low flicker <1% CE, UL, NOM	50	
	MR16-12V-8W-FL-30KWDH-SL	8	97+	85	36	30,000	3000K dims to 1800K	427	55	12V	Low flicker <1% CE, UL, NOM	50	
	MR16-12V-8W-NF-27KWDH-SL	8	97+	85	24	30,000	2700K dims to 1800K	410	53	12V	Low flicker <1% CE, UL, NOM	50	
	MR16-12V-8W-NF-30KWDH-SL	8	97+	85	24	30,000	3000K dims to 1800K	450	58	12V	Low flicker <1% CE, UL, NOM	50	

SORAA BRILLIANT HIGH LUMEN 2700K COLOR TEMPERATURE													
Brand												Halogen Equivalent	
SORAA Brilliant HL	SM16-07-10D-827-H1*	8	90	80	10	35,000	8,000	575	77	12V +/- 1.2V	Title 20 certification pending, UL/CUL Class 2 and non-Class 2, FCC Title 47 Part 15B, RoHS, CE	75	
	SM16-07-25D-827-H1	8	90	80	25	35,000	3,710	600	80	12V +/- 1.2V	Title 20 certification pending, UL/CUL Class 2 and non-Class 2, FCC Title 47 Part 15B, RoHS, CE	75	
	SM16-07-36D-827-H1	8	90	80	36	35,000	1,550	600	80	12V +/- 1.2V	Title 20 certification pending, UL/CUL Class 2 and non-Class 2, FCC Title 47 Part 15B, RoHS, CE	75	

*Use with Snap Lens

	SORAA VIVID 2700K COLOR TEMPERATURE INDOOR/OUTDOOR											
Brand	Ordering Code	Watts	CRI	R9	Beam Angle (Degrees)	Lamp Life (Hours)	CCT Warm Dim	Total Lumens	Lumens Per Watt	Voltage	Certification	Halogen Equivalent
SORAA Vivid	SM16-07-10d-927-03*	8	95	95	10	35,000	5,710	390	52	12V +/- 1.2V	UL/CUL Class 2 and non-Class 2, FCC Title 47 Part 15B, RoHS, CE	50
	SM16-07-25D-927-03	8	95	95	25	35,000	2,260	410	55	12V +/- 1.2V	UL/CUL Class 2 and non-Class 2, FCC Title 47 Part 15B, RoHS, CE	50
and the same of th	SM16-07-36D-927-03	8	95	95	36	35,000	1,070	410	55	12V +/- 1.2V	UL/CUL Class 2 and non-Class 2, FCC Title 47 Part 15B, RoHS, CE	50

*Use with Snap Lens

	SORAA HEALTHY											
Brand	Ordering Code	Watts	CRI	R9	Beam Angle (Degrees)	Lamp Life (Hours)	CCT Warm Dim	Total Lumens	Lumens Per Watt	Voltage	Certification	Halogen Equivalent
SORAA Vivid	SH-MR16-07-36D-27-01-X2	8	80	90	36	25,000	1,020	400	53	12V +/- 1.2V	UL/CUL, FCC Title 47 Part 15B, RoHS	50

	SORAA BRILLIANT HIGH LUMEN 3000K COLOR TEMPERATURE											
Brand	Ordering Code	Watts	CRI	R9	Beam Angle (Degrees)	Lamp Life (Hours)	СВСР	Total Lumens	Lumens Per Watt	Voltage	Certification	Halogen Equivalent
SORAA Brilliant HL	SM16-07-10D-830-H1*	8	90	80	10	35,000	8,400	600	80	12V +/- 1.2V	Title 20 certification pending, UL/CUL Class 2 and non-Class 2, FCC Title 47 Part 15B, RoHS, CE	75
	SM16-07-25D-830-H1	8	90	80	25	35,000	3,300	630	84	12V +/- 1.2V	Title 20 certification pending, UL/CUL Class 2 and non-Class 2, FCC Title 47 Part 15B, RoHS, CE	75
and the same	SM16-07-36D-830-H1	8	90	80	36	35,000	1,650	630	84	12V +/- 1.2V	Title 20 certification pending, UL/CUL Class 2 and non-Class 2, FCC Title 47 Part 15B, RoHS, CE	75

*Use with Snap Lens

PROJECT	F	EIXTURE TYPE	DATE	
			D,	i l



12VAC LED MR16



REV 07.15.22

	SORAA VIVID 3000K COLOR TEMPERATURE MR16 INDOOR/OUTDOOR											
Brand	Ordering Code	Watts	CRI	R9	Beam Angle (Degrees)	Lamp Life (Hours)	CCT Warm Dim	Total Lumens	Lumens Per Watt	Voltage	Certification	Halogen Equivalent
SORAA Vivid	SM16-07-10D-930-03*	8	95	95	10	35,000	6,000	410	55	12V +/- 1.2V	UL/CUL Class 2 and non-Class 2, FCC Title 47 Part 15B, RoHS, CE	50
	SM16-07-25D-930-03	8	95	95	25	35,000	2,400	435	58	12V +/- 1.2V	UL/CUL Class 2 and non-Class 2, FCC Title 47 Part 15B, RoHS, CE	50
and -	SM16-07-36D-930-03	8	95	95	36	35,000	1,130	435	58	12V +/- 1.2V	UL/CUL Class 2 and non-Class 2, FCC Title 47 Part 15B, RoHS, CE	50

^{*}Use with Snap Lens

	SORAA VIVID 4000K COLOR TEMPERATURE MR16 INDOOR/OUTDOOR											
Brand	Ordering Code	Watts	CRI	R9	Beam Angle (Degrees)	Lamp Life (Hours)	СВСР	Total Lumens	Lumens Per Watt	Voltage	Certification	Halogen Equivalent
SORAA Vivid	SM16-07-10D-940-03*	8	95	95	10	35,000	6,290	430	57	12V +/- 1.2V	UL/CUL Class 2 and non-Class 2, FCC Title 47 Part 15B, RoHS, CE	50
	SM16-07-25D-940-03	8	95	95	25	35,000	2,510	455	61	12V +/- 1.2V	UL/CUL Class 2 and non-Class 2, FCC Title 47 Part 15B, RoHS, CE	50
	SM16-07-36D-940-03	8	95	95	36	35,000	1,190	455	61	12V +/- 1.2V	UL/CUL Class 2 and non-Class 2, FCC Title 47 Part 15B, RoHS, CE	50

^{*}Use with Snap Lens

	SATCO 3500K COLOR TEMPERATURE MR16 INDOOR/OUTDOOR											
							Halogen Equivalent					
SATCO 3500K	S8637	8	90+	N/A	15	25,000	6,290	430	61	12	UL/CUL, FCC Title 47 Part 15B, RoHS, Lawful for sale in California	75
	S8642	8	90+	N/A	40	25,000	2,510	455	61	12	UL/CUL, FCC Title 47 Part 15B, RoHS, Lawful for sale in California	75

8MR16/LED/40'/35K/90CRI/12V 8 watt; LED MR16; 3500K; 40' beam spread; GU5.3 base; 12 volts. Features: Silver back MR16 reflector. Direct replacements for 75 watt Halogen lamps - uses only 8 watts. Dimmable. No UV or IR radiation. Approved for enclosed fixtures.

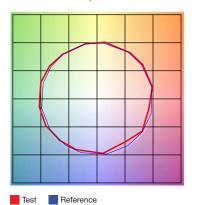
PROJECT		FIXTURE TYPE		DATE		
---------	--	--------------	--	------	--	--





SORAA VIVID MR16 36° FL 3000K | Rf: 90.4 | Rg: 99.5

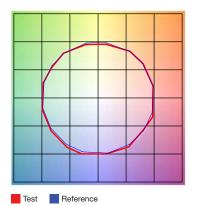
Color Vector Graphic



		GRAPHIC	SHIFTS %
HUE BIN	Rf	CHROMA	HUE
1	94.4	1.0%	0.8%
2	94.6	2.1%	-1.1%
3	91.9	1.1%	-3.3%
4	91.9	2.1%	-2.1%
5	93.9	0.4%	-0.9%
6	95.2	0%	1.9%
7	93.4	2.7%	-0.7%
8	92.7	4.2%	0.1%
9	90.5	3.6%	-3.9%
10	84.3	2.3%	-9.2%
11	81.3	2.3%	-12.7%
12	81.3	-3.6%	-10.3%
13	90.5	-2.5%	-6.2%
14	88.5	-8.2%	-0.4%
15	96.2	-1.0%	0.3%
16	86.6	-5.4%	8.2%

SOL-LIGHT WARM DIM MR16 36° FL 3000K | Rf: 94.2 | Rg: 101.2

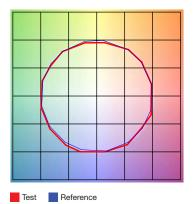
Color Vector Graphic



		GRAPHIC	SHIFTS %
HUE BIN	Rf	CHROMA	HUE
1	96.0	0.3%	0.7%
2	96.8	0.9%	-0.8%
3	95.6	0.5%	-0.8%
4	93.1	-3.2%	-2.7%
5	95.7	-2.4%	0.4%
6	96.8	0.4%	1.6%
7	92.4	-1.4%	3.5%
8	96.8	1.2%	1.2%
9	94.0	1.4%	3.1%
10	92.6	2.1%	3.9%
11	92.2	3.7%	3.9%
12	92.4	3.9%	-0.9%
13	94.7	0.9%	-3.3%
14	93.4	3.0%	-3.2%
15	93.6	-1.1%	0.9%
16	90.2	2.4%	-6.7%

SORAA VIVID MR16 24° NF 3000K | Rf: 94.0 | Rg: 101.0

Color Vector Graphic

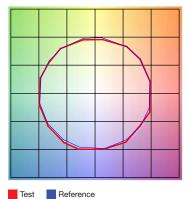


		GRAPHIC	SHIFTS %
HUE BIN	Rf	CHROMA	HUE
1	95.9	0.3%	0.8%
2	96.8	0.8%	-0.9%
3	95.5	0.4%	-0.9%
4	92.7	-3.4%	-2.9%
5	95.6	-2.7%	0.4%
6	96.8	0.1%	1.6%
7	92.2	-1.6%	3.7%
8	96.6	1.1%	1.5%
9	93.7	1.4%	3.3%
10	92.4	2.2%	4.1%
11	92.2	3.8%	3.8%
12	92.4	3.9%	-1.1%
13	94.4	0.8%	-3.6%
14	93.3	2.8%	-3.4%
15	93.4	-1.4%	0.9%
16	90.3	2.2%	-6.7%

SOL-LIGHT WARM DIM MR16 24° NF

3000K | Rf: 94.2 | Rg: 101.2

Color Vector Graphic



		GRAPHIC	SHIFTS %
HUE BIN	Rf	CHROMA	HUE
1	95.9	0.3%	0.8%
2	96.8	0.8%	-0.9%
3	95.5	0.4%	-0.9%
4	92.7	-3.4%	-2.9%
5	95.6	-2.7%	0.4%
6	96.8	0.1%	1.6%
7	92.2	-1.6%	3.7%
8	96.6	1.1%	1.5%
9	93.7	1.4%	3.3%
10	92.4	2.2%	4.1%
11	92.2	3.8%	3.8%
12	92.4	3.9%	-1.1%
13	94.4	0.8%	-3.6%
14	93.3	2.8%	-3.4%
15	93.4	-1.4%	0.9%
16	90.3	2.2%	-6.7%

PROJECT FIXTURE TYPE DATE