

PURE LIGHTING

DESIGNED BY GREGORY KAY I ASSEMBLED IN AMERICA REV 04.29.24



DESCRIPTION

LEDs are field replaceable. Fixture is Non-IC rated. Suitable for new residential, new commercial, and remodel. Lights textured walls up to 30' high. Mounts flush to ceilings or recessed within a pocket cove for the most dramatic effect. Link multiple Stratus fixtures to create long runs. Includes one internal LED Power Supply per unit. (0-10V for WW and CW; DMX for RGB). Feed fixture with 120-277VAC. Coordinate installation with electrician and drywall contractors.

INCLUDED COMPONENTS

Wall Mounting Bracket, Housing, Joiner Bracket, Reflector, LED Panel, Power Supply, and Louver


ACCESSORIES

End Caps

APPLICATIONS

Indoor or Outdoor under Awning. Wall Grazer, General Lighting, and Retail applications.

INDOOR 120V-277V STANDARD POWER SUPPLY



LAMP

- 3000K and 4200K color temperatures
- Lumen values are based on the Warm White 3000K test.
- 50,000 Hour Lamp Life

DIMMING & CONTROLS

- Dimmable Power Supply included (0-10V) for WW and CW; (DMX) for RGB. Controllers sold separately
- <u>Lutron</u> Hi-Lume/Ecosystem

MAKE IT SMART

Pure Smart™ WiZ Pro Controls

APPROVALS

Damp Location, Class 2 wiring, ETL Listed, RoHS, Made in America, Patent Pending JA8 listed with universal power supplies in 27K> CCT. Click the link to access our full Title 24 compliance listings: pureedgelighting.com/resources

COMPLIANCE

ETL, RoHS, Class 2, Damp Location, Made in USA.

IES Files | Revit Files | Sketchup Files

OUTDOOR - UNDER AWNING 120V-277V STANDARD POWER SUPPLY

Stra	tus Housing	Stratus LED Panel		С	Color Temperature	
	SH4	- SF	P40D	-	WW	
SH1 SH4	1' 4'	SP10D SP40D	1' Outdoor 4' Outdoor	WW CW RG	4200K Cool White	

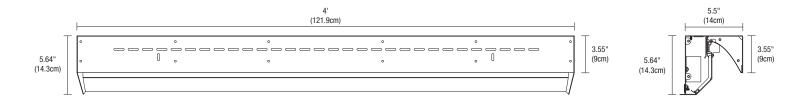
PROJECT FIXTURE TYPE DATE





REV 04.29.24





NOMINAL DELIVERED LUMENS

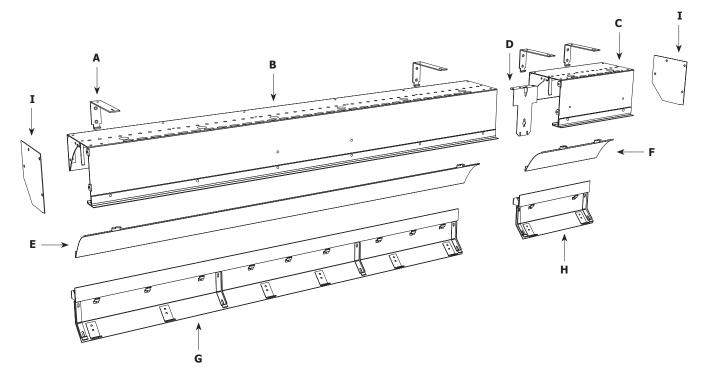
STATIC WHITE					
WATTS PER FOOT	15W				
COLOR TEMPERATURE	30K	42K			
LUMENS PER FOOT (Im/ft)	56	67			
LUMENS PER WATT (Im/w)	832	1005			
CRI	90+	90+			





REV 04.29.24

INCLUDED COMPONENTS



A. WALL MOUNTING BRACKET

For all three types of installation conditions: new residential, new commercial, and remodel.

B. 4' HOUSING

Non-IC, 0.08" thick die-formed aluminum.

C. 1' HOUSING

Non-IC, 0.08" thick die-formed aluminum.

D. JOINER BRACKET

Joins multiple lengths of Stratus fixture.

E. 4' REFLECTOR

Precision-cut aluminum.

F. 1' REFLECTOR

Precision-cut aluminum.

G. 4' LED PANEL

Integrated 3000K, 42000K, or RGB LEDs.

H. 1' LED PANEL

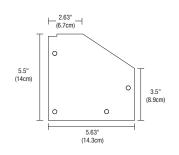
Integrated 3000K, 42000K, or RGB LEDs.

I. FND CAP

Sold in pairs. Required at end of run.

EXTRA COMPONENTS





END CAP

Sold in pairs. Required at end of run.

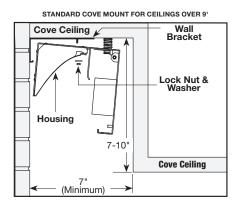


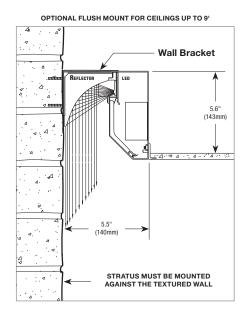
PROJECT	FIXTURE TY	

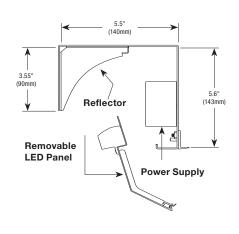




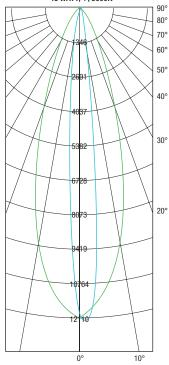
REV 04.29.24



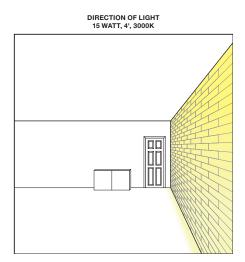








	FOOT CANDLE DISTRIBUTION 15 WATT, 4', 3000K
0	tunia.
6"	11-20
1"	11—38—1128—2250—2309—2254—1160—48——2
2"	7 1463.755_21
3"	77—494—914—989—914—503—82—7— ——14—109—366—623—703—624—373—109—14
4"	30—118—289—451—530—457—289—119—30—
5"	42—115—238—344—397—353—234—119—43—
6"	50110_200_274_307_280_196_115_50
7"	5410317321724122816310853
8"	59614917619718814010054 1
9"	
10"	
11"	5360
12"	546803



U	UNIFIED GLARE RAITING	
1 F00T	3.4	
4 F00T	5.2	

90°

180°

PROJECT FIXTURE TYPE DATE