Project name: / Project type: /

TOLDBOD 6.1/8.7 GLASS PENDANT

The fixture emits glare-free light directed primarily downwards. The opal glass provides a comfortable and uniform illumination of the area around the fixture.





Jissen 120th memorial square (Jissen Women's University)



Greek Restaurant Spyro's

Toldbod 6.1/8.7 Glass Pendant

Product info

Environmental Product Specification

This product is compliant with the requirements contained in the European Directives, RoHS Directive 2011/65 and 2015/863. This product is designed so that 100% of the product can be disassembled and reused.

Information

Electrical: System Wattage: 5W or 22W LED Wattage: 5 W or 20 W Delivered lumens: 189 - 436 Efficacy: 37.8 lm/W - 19.8 lm/W Certifications: cULus, Dry Location Protection class IP20 Controllability: Phase dimming Actual performance dependent upon screw-base lamp used.

Mounting

Canopy: White. Cord type: 3-conductor, 18 AWG white PVC power cord. Cord length: 12'.

Finish

White opal glass.

Materials

Suspension: Brushed stainless steel. Shade: Handblown white opal glass.

Sizes and weight

Width x Height x Length (in.) | 6.1 x 10.4 x 6.1 Max 1.8 lbs | 8.7 x 15.1 x 8.7 Max 3.4 lbs

Compliance

cULus, Dry location.

Specification notes

a. 6.1 IN available only in 1/10W/G16.5. b. 8.7 IN available only in 22W LED/A-21.

Light source

G16.5/IF candelabra

Information

Electrical:

System Wattage: 5W or 22W LED Wattage: 5 W or 20 W Delivered lumens: 189 - 436 Efficacy: 37.8 lm/W - 19.8 lm/W Certifications:

cULus, Dry Location Protection class IP20

Controllability: Phase dimming

Actual performance dependent upon screw-base lamp used.





louis poulsen.com

Toldbod 6.1/8.7 Glass Pendant

Related products







Toldbod Pendant

Toldbod 6.1 Wall

Toldbod 6.1 Bollard



Light source

A-21/medium

120V

Voltage frequency

8.7 IN

G16.5/IF candelabra

louis poulsen louispoulsen.com

Product description

Toldbod pendant is designed based on the PH Ellipse reflector is simple and elegant. The Toldbod Glass Pendant is an opal white glass pendant with brushed stainless-steel stem. The glass shade is handblown with three layers of clear and white glass for halo-like effect along the edges. As with other Toldbod products, the design is based on the PH Ellipse reflector. The glass shade is supported with an aluminum housing. Available in two sizes-6.1" and 8.7". The Toldbod family includes aluminum pendants of various sizes: 4.7", 6.7", 9.8", 15.7" and 21.7"; and many colors. Additional choices include wall mount, exterior bollard and post mounted area light.

Mounting

Mounts onto a 4 inch octagonal outlet box. Canopy: White, flat cone profile, 5.3 IN diameter x 1 IN tall. Cord type: 3-conductor, 18 AWG white PVC power cord. Cord length: 12 feet.

Light description

The fixture emits spherical, diffuse light and the thickness of the glass results in very comfortable light distribution. Provided with a socket allowing the use of various color temperatures or wirelessly-controlled lamps as desired.

Design

Louis Poulsen A/S

Material

Glass shade is three-layered, glossy, opal white, handblown glass 0. 2 IN thick. Stem and glass cap are brushed stainless steel. Canopy is spun aluminum, 0. 03 IN thick. Socket: Porcelain, medium base for A-19 size or candelabra base G16. 5 lamps.

Weight

Min: 1.845 lbs Max: 3.382 lbs

Dimensions

6.1 IN, 8.7 IN

louis poulsen.com

Other functions

Longer cord lengths.

Finish

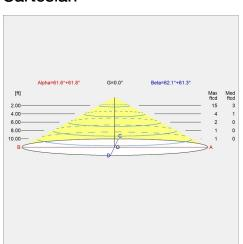
White opal glass

Voltage

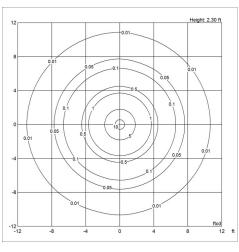
120V

Light distribution diagrams

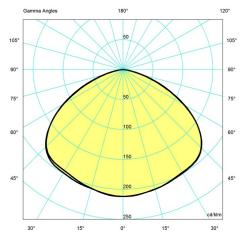
Cartesian



Isolux



Polar



Spare parts & accessories

Product	variant number
TOLDBOD PENDANT 155, SPARE GLASS	5741085907
TOLDBOD PENDANT 220, SPARE GLASS	5741085910

louis poulsen louispoulsen.com

Toldbod 6.1/8.7 Glass Pendant

louis poulsen.com