PAGE 1/2

ISLD300

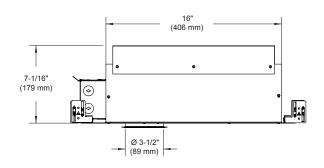
3-1/2" Series - Concerto LED

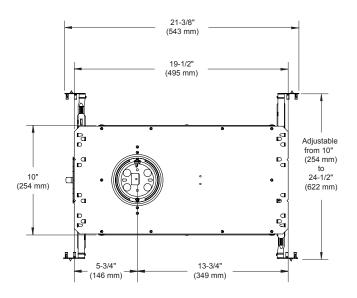
Classic New Construction IC Housing

HOUSING DETAILS	Galvanized steel and aluminum housing to optimize heat dissipation, of a thickness up to 18 gauge (0,051" (1,3 mm)). Junction box can support up to 10 - 14 gauge wires or 8 - 12 gauge wires (90° wires). Below-ceiling accessible. Can be installed in insulated ceilings, except polyurethane.						
MOUNTING	Cutout diameter: Ø 3-5/8" (92 mm) Perfect fit to ceiling, no light leakage. Can fit in ceilings up to 1-1/2" (38 mm) thick. Mounting bars extend from 10" (254 mm) to 24-1/2" (622 mm) to fit in most ceiling structures.						
PERFORMANCE	Performance 1: 1,500 lumens (16W) Performance 2: 2,000 lumens (23W)						
POWER	ELV: 120V only 0-10V and PWM: Dual Voltage 120V / 277V						
DIMMING	 3 types of dimming offered: Electronic Low Voltage (ELV) 0-10V Lutron Hi-Lume A-Series LED Driver with Eco System Control / 3-wire (PWM) Due to constant evolution of dimmers we must test them regularly. We invite you to consult frequently our Web site to find our dimmer compatibility list: www.contrastlighting.com 						
COMPATIBLE TRIMS	Performan	ce 1		Performance 2			
	16W LD3A LD3B LD3C LD3D LD3E	LD3F LD3G LD3H LD3I	23W LD3C LD3D LD3E LD3F	LD3G LD3H LD3I			
CERTIFICATION		343977 for damp and Plenum (optional)	wet locations				
WARRANTY	5 years on	LED driver.					

Project	
Notes	
Fixture Type	
Date	









PRINTED IN CANADA

1009, rue du Parc Industriel Lévis (Québec) G6Z 1C5 Canada Tel.: 1-888-839-4624 Fax.: 1-877-839-7057 contrastlighting.com info@contrastlighting.com © 2018 Contrast Lighting M.L. Inc. All rights reserved

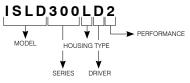
Contrast Lighting reserves the right to make changes in specifications and/ or to discontinue any product at any time without notice or obligation and will not be liable for any consequences resulting from the use of this publication.

2018-09

SPECIFICATION SHEET

ISLD300 3-1/2" Series - Concerto LED

CODIFICATION EXAMPLE



ORDERING CODES

	MODEL SERIES		но	HOUSING TYPE		DRIVER	DRIVER PERFORMANC		CE COMPLIANCE OPTION		
	ISLD		300		L						
ISLD	Classic New Construction IC Housing	300	300 Series	L	Long	D	ELV - 120V Only 0-10V - Dual Voltage (120V / 277V) Lutron Hi-Lume A-Series Eco System / 3-wire (PWM) Dual Voltage (120V / 277V)	1 2	16W 23W	 X	Standard Chicago Plenum
	*(E available only in Performance 2)										

Performance 1 and 2 housings are compatible with performance 2 trims.



PRINTED IN CANADA

1009, rue du Parc Industriel Lévis (Québec) G6Z 1C5 Canada Tel.: 1-888-839-4624 Fax.: 1-877-839-7057 contrastlighting.com info@contrastlighting.com © 2018 Contrast Lighting M.L. Inc. All rights reserved

Contrast Lighting reserves the right to make changes in specifications and/ or to discontinue any product at any time without notice or obligation and will not be liable for any consequences resulting from the use of this publication.