

Project: Fixture Type: Location: Contact/Phone:

5" BASICS SERIES™ LED RETROFIT BAFFLE TRIM

DOWNLIGHT RETROFIT FOR STANDARD 5"
RECESSED HOUSINGS









5RLD G3 07LM

PRODUCT DESCRIPTION

Energy efficient LED retrofit module fits into standard 5" IC or non-IC recessed housings • Replaces 65W incandescent lamp, producing over 675 lumens • Dimmable with most standard incandescent, magnetic low voltage and electronic low voltage dimmers • LED retrofit module is designed to provide 36,000 hours of life • 5 year warranty

PRODUCT SPECIFICATIONS

LED Downlight Retrofit Trim Cast aluminum trim with white baffle and flange • All-in-one design where LED light engine mounts directly to trim for ease of installation into existing 5" recessed housings with medium base sockets • Provided with torsion springs.

LED Light Engine LEDs are mounted directly to cast aluminum housing providing superior thermal management to ensure long life • 2700K and 3000K LED color temperature • 90 CRI minimum • Accommodates 120 volts AC at 60Hz • Dimmable with most standard incandescent, magnetic low voltage and electronic low voltage dimmers • For a list of compatible dimmers, see JUNORETROBASICS-DIM.

Electrical Connections Trim features quick connect plug installed as standard for installation into IC20 LEDT24 and IC20R LEDT24 housings with mating connector ● Trim ships with a medium base socket adapter whip for installation into 5″ incandescent housings with medium base sockets.

Trim Cast aluminum baffle trim with white finish • Diffusing lens conceals the LEDs from direct view and provides uniform aperture luminance.

Life Rated for 36,000 hours at 70% lumen maintenance.

Labels ENERGY STAR® Certified • Certified to the high efficacy requirements of California T24 • UL and cUL classified for use with most standard UL listed 5" recessed incandescent housings and Juno IC20 LEDT24 and IC20R LEDT24; see below for specific compatibility requirements • Damp location • Suitable for wet locations (indoor covered ceilings).

Testing All reports are based on published industry procedures; field performance may differ from laboratory performance.

Specifications subject to change without notice.

INSTALLATION

The LED retrofit baffle trim is provided with torsion springs as standard.

COMPATIBLE HOUSINGS

The 5RLD retrofit module is compatible with most 5" recessed housings measuring at least 4" high with an inside diameter between 5" and 5-3/4". Removal of the housing socket plate or socket mounting bracket may be required in order for the trim to fit properly.

Compatible housings include, but not limited to: Juno housings: IC20, IC25 and TC20 Series

Juno quick-connect LED housings: IC20 LEDT24 and IC20R LEDT24

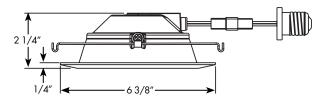
VuLite® housings: V5IC and V5TC Series

Lithonia® housings: L5 Series Halo® housings: H5 Series

Thomas® housings: PS5 and CR5 Series

Capri® housings: QL5 Series

DIMENSIONS



PERFORMANCE DATA

27K	30K	
120V	120V	
10W	10W	
60Hz	60Hz	
FCC Title 47, Part 15 Class B (consumer)	FCC Title 47, Part 15 Class B (consumer)	
-30°C (-22°F)	-30°C (-22°F)	
90 min.	90 min.	
2700K	3000K	
	120V 10W 60Hz FCC Title 47, Part 15 Class B (consumer) -30°C (-22°F) 90 min.	

ORDERING INFORMATION

Ordering Example: 5RLD G3 07LM 27K 90CRI 120 FRPC WWH

Trim Series	Generation	Lumens	Color Temperature	Color Rendering Index	Voltage	Driver	Finish
5RLD 5" Juno Basics Retrofit Downlight	G3 Generation 3	07LM 700 Nominal Lumens	27K 2700K 30K 3000K	90CRI 90+ CRI	120 120V	FRPC Forward/ Reverse Phase Cut	WWH White, White Trim Ring

5" BASICS SERIES™ LED RETROFIT BAFFLE TRIM

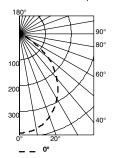
DOWNLIGHT RETROFIT FOR STANDARD 5"
RECESSED HOUSINGS


5RLD G3 07LM

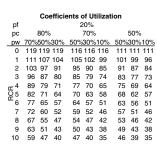
PHOTOMETRICS

Distribution Curve	Distribution Data	Coefficient of Utilization	Illuminance Data at 30" Above Floor for	
		a Single Luminaire		

5RLD G3 07LM 27K, 2700K LEDs, input watts: 10, delivered lumens: 717, LM/W = 72, test no. PT10161401R, tested in accordance to IESNA LM-79.

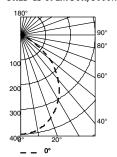





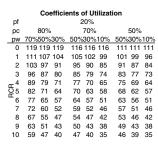


Zone	Lumens	% Lamp	% Fixture
0°- 30°	282	39.3	39.3
0°- 40°	442	61.7	61.7
0°- 60°	669	93.3	93.3
0°- 90°	717	100.0	100.0
90°- 180°	0	0.0	0.0
0°- 180°	717	100.0	100.0

5RLD G3 07LM 30K, 3000K LEDs, input watts: 10, delivered lumens: 750, LM/W = 75, test no. PT10161401R, tested in accordance to IESNA LM-79.







Zonal Lumen Summary					
Zone	Lumens	% Lamp	% Fixture		
0°-30°	295	39.3	39.3		
0°- 40°	462	61.7	61.7		
0°-60°	700	93.3	93.3		
0°-90°	749	100.0	100.0		
90° - 180°	0	0.0	0.0		
0°- 180°	749	100.0	100.0		