ENORA NSPEC **ILLUMINATING THE FUTURE...SINCE 1989**

Туре Project Catalog No. Lamp/Wattage

NIOB-1

1" Iolite BWF Reflectors (New Construction or Remodel)

PRODUCT DESCRIPTION

1" lolite BWF reflectors can be specified for use in new construction or remodel applications. The die-cast aluminum reflectors are available in square and round designs, with sharp and clean edges. Reflectors ships with a 60° optic installed, 20° and 40° optics are included and can be easily changed in the field. The reflectors produce 600lm output at 90+ CRI.

FEATURES

- Cree® LED COB (2700K-5000K) or Premium non-Cree Comfort Dim Technology (3100K-2000K) Wide variety of reflectors and finishes
- 60° (Flood) reflector installed, 40° (Narrow flood) and 20° (Spot) reflector included
- 5-Year limited warranty

CONSTRUCTION

Reflectors are constructed of heat dissipating, die-cast aluminum. The aluminum die-cast LED heat sink is threaded to fit the trim and transfer heat.

Reflectors:

1" reflectors are offered in four styles; a sharp edge reflector, bullnosed soft edge reflector that blends into ceiling lines, pinhole reflector focuses the beam spread through 1-1/8" opening or slot aperture focuses the beam spread through 1-3/8" x 1-1/8" opening and adjust up to 15° (Remodel) or 30° (New Construction).

Mounting: Trim includes Friction Blades to mount trim securely to housing.

Field Changeable Optics: Each reflector comes with a 60° (installed), 40° and 20° optics (included)

ELECTRICAL

Lumens / Wattage: 600lm / 9W (LE3) or 11W (LE4) **Color Temperature:**

2700K, 3000K, 3500K, 4000K, 5000K CRI: 90+

Operating Temp.: 0°C to 45°C ambient temperature Comfort Dim: Comfort Dim color tunes the temperature from a bright 3100K, to a romantic and comfortable 2000K on a gradual, even curve. Available in 800lm only. Dimming: Specified by housing

COMPATIBLE HOUSINGS

Reflectors are compatible with respective lolite housings manufactured by Nora Lighting.

CATALOG NO.	DESCRIPTION	
NHIOICD-16	1" IC Air-Tight New Construction	
NHRIOIC-16	1" IC Air-Tight Remodel	

Accessories: Reflectors will accommodate (1) hex louver and (1) translucent deco collar or opaque snoot, no accessory holder is required, see page 2. Flush mount mud ring is available to give the appearance of a trimless reflector, compatible with new construction housing only.

LISTINGS AND WARRANTY

- · cULus Listed for Wet Location
- ENERGY STAR certified
- 5 Year Limited Warranty
- **RoHS Compliant**

Finish¹

Can be used to comply with 2016 Title 24 - part 6 High Efficacy LED light source requirements



1" Iolite BWF Reflectors - Dedicated Housing Required

Reflector Style
NIOB-1RNB = Round Bullnose Regress
NIOB-1RNG = Round Straight Regress
NIOB-1SNB = Square Bullnose Regress
NIOB-1SNG = Square Straight Regress
NIOB-1RPH = Round Pinhole
NIOB-1RSL = Round Slot Aperture

= 2700K	
= 3000K	
= 3500K	
= 4000K	
= 5000K	
= Comfort Dim	

BB = Black / Black
BB = Black / Matte Powder White
BW = Black / White
BZ = Bronze / Bronze
HMPW = Haze / Matte Powder White
HW = Haze / White
MPW = Matte Powder White
NN= Natural Metal / Natural Metal
WW = White / White

[†] Comfort Dim technology uses non-Cree COB modules. 1" lolite uses a different dimming curve than 2" & 4" Comfort Dim

Color Temp.

27X

30X 35X

40X 50X

CDX

1 Not all finishes are available on all trims

Example: NIOB-1RNG27XWW = 1" lolite BWF Round Straight Regress, 2700K, White Reflector / White Flange



6505 Gayhart St., Commerce, CA 90040 | Phone: 800.686.6672 | www.noralighting.com | e-mail: nora@noralighting.com Specifications subject to change without notice. © 2018

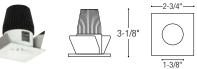
Source: 9W or 11W LED 600lm


PRODUCT IMAGES AND DIMENSIONS -2-3/4"-3-1/8

> NIOB-1RNB **Round Bullnose Regress** BB, BZ, MPW, NN, WW

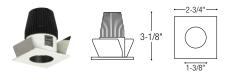
-2-3/4"-3-1/8 1-3/8"

NIOB-1RNG **Round Straight Regress** BB, BW, BZ, HW, MPW, NN, WW

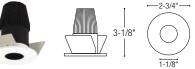




Square Bullnose Regress BB, BZ, MPW, NN, WW

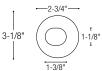






NIOB-1RPH **Round Pinhole** BB, BMPW, HZMPW, MPW





NIOB-1RSI **Round Slot Aperture** Adjustability: 15° (remodel) / 30° (new construction) BB. BMPW. HZMPW. MPW

ENORA NSPEC[®] ILLUMINATING THE FUTURE...SINCE 1989

Туре	
Project	
Catalog No.	
Lamp/Wattage	

1" lolite Accessories

lolite Accessories can be added at any point in the design process. Accessories easily install between module and die-cast reflector.



 Frosted Filter-Optic

 NIO-1REFL20FR
 20° Optic

 NIO-1REFL40FR
 40° Optic

 NIO-1REFL60FR
 60° Optic



Translucent Deco Collar NIO-1AS15(color) 5/8" NIO-1AS19(color) 3/4" NIO-1AS24(color) 1" Color: BLU Blue, AM Amber, FR Frost, R Red



 Opaque Collar Snot

 NIO-1AS15(color)
 5/8"

 NIO-1AS19(color)
 3/4"

 NIO-1AS24(color)
 1"

 Color: BLK Black, MPW Matte
 Powder White, WH White



Hex Cell Louver NIO-1HC

Hex cell louver subtly reduces aperture brightness by reducing light output by about 20%



Flush Mount Mud RingNIO-FMMR-1R1" RoundNIO-FMMR-1S1" Square

Mounts trim flush to ceiling with trim flange visible. Attaches to drywall. Requires professional drywall finishing. Requires and only for use with NHIOICD-16 new construction housing and NIOB-1 trims. 7-7/8" Diameter 1/2" Thick



Ceiling Extension Collar NIO-1EXTC2

Allows new construction housing to install in ceiling thicknesses up to 2". Only for use with NHIOICD-16 new construction housing.



NHIOICD-16

1" Iolite IC Air-Tight New Construction Housing

PRODUCT DESCRIPTION

New construction housing for use in insulated** ceilings can be in direct contact with insulation**. Air-tight construction provides energy savings by reducing the flow of air through the ceiling. Patent-pending design allows for easy, tool-less removal of the driver.

FEATURES

· IC rated for direct contact with insulation**

- Quick connect provided for electrical connection to the LED reflector
- ASTM E283 for Air-Tight
- Dimming down to 5%

SPECIFICATION

Housing: 0.040" Aluminum shallow housing with patent pending driver mechanism, allowing driver to slide out. Extension collar is available for ceiling thickness up to 2", must specify NIO-1EXTC2.

Air Flow Restriction: Meets requirments of Air-Tight (AT) <2CFM (cubic feet per minute) in accordance with ASTM-283 Air-Tight requirements.

Clearance:** "IC" Insulated ceiling housings are direct contact rated. Not to be used in direct contact with spray foam insulation.

Bar Hangers: Two 13-3/4" to 24-1/2" adjustable bar hangers with captive nails are included on housing. Bar hangers are parallel to junction box, but can be repositioned 90° perpendicular to junction box if desired. "L"-shaped bar hanger foot to align to bottom of construction joist. A T-Bar notch allows for easy installation in a suspended ceiling.

Junction Box: Pre-wired 25 cubic inch 0.064" thick galvanized steel, with seven 1/2" knockouts, four Romex® pryouts, and snap on covers. All leads are #18AWG wire, the ground wire is connected to the bottom, and quick connectors are supplied on all leads. Through branch circuit wiring, (4-in, 4-out). ACCESS ABOVE CEILING REQUIRED.

ELECTRICAL

Voltage: 120V or 120-277V

Power Factor: >0.90

Operating Temp.: 122°F (50°C) max. ambient temp. **Wattage:** 9W or 11W

Dimming: Triac / ELV or 0-10V Dimming **Click Here** or check complete dimmer list at www.

NoraLighting.com in the "Compatibility" page under "Resources" tab

COMPATIBLE TRIMS

CATALOG NO.	DESCRIPTION	
NIOB-1RNB	1" Round Bullnose Regress (BWF)	
NIOB-1SNB	1" Square Bullnose Regress (BWF)	
NIOB-1RNG	1" Round Straight Regress (BWF)	
NIOB-1SNG	1" Square Straight Regress (BWF)	
NIOB-1RH	1" Round Pinhole (BWF)	
NIOB-1RSL	1" Round Slot Aperture (BWF)	
NIO-1RNB	1" Round Bullnose Regress (NTF)	
NIO-1SNB	1" Square Bullnose Regress (NTF)	
NIO-1RNG	1" Round Straight Regress (NTF)	
NIO-1SNG	1" Square Straight Regress (NTF)	

LABELS AND LISTINGS

- cULus Listed for Damp Location
- cULus Listed for Wet Location (w/designated reflectors)
- 5-Year Limited Warranty
- RoHS compliant
- · Meets or exceeds ASTM-283 Air-Tight Requirements

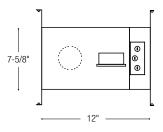


PRODUCT IMAGES AND DIMENSIONS





2-3/16" Ceiling Cut-Out



1" Iolite IC Air-Tight New Construction Housing	g - Compatible with NIOB-1 and NIO-1 trims
---	--

Installation Type
NHIOICD-16 = 1" New Construction

tion LE3 = 120V Input; Triac/ELV dimming / 9W

LE4 = 120-277V Input; 120V Triac/ELV/0-10V or 277V 0-10V dimming / 11W

Example: NHIOICD-16LE4 = 1" lolite IC Air-Tight New Construction Housing, 120V Input; Triac/ELV dimming

Driver / Dimming / Wattage



6505 Gayhart St., Commerce, CA 90040 | Phone: 800.686.6672 | www.noralighting.com | e-mail: nora@noralighting.com Specifications subject to change without notice. © 2018



Catalog No.

Lamp/Wattage



NHRIOIC-16

1" Iolite IC Air-Tight Remodel Housing

PRODUCT DESCRIPTION

Dedicated remodel housing for use in insulated ceilings; can be in direct contact with insulation**. Air-tight construction provides energy savings by reducing the flow of air through the ceiling.

FEATURES

- · IC rated for direct contact with insulation**
- Quick connect provided for electrical connection to the LED reflector
- ASTM E283 for Air-Tight
- Dimming down to 5%

SPECIFICATION

Housing: 0.030 steel can connects to integrated 0.040 steel structural arm with junction box and driver compartment. Integral spring brackets provided. New construction flat frame available to allow access to junction box from below the ceiling, must specify NHIOFK-1.

Air Flow Restriction: Housing has factory installed gaskets to restrict airflow from room into ceiling plenum to <2CFM (cubic feet per minute) in accordance with ASTM-283 Air-Tight requirements.

Clearance:** "IC" Insulated ceiling housings are direct contact rated. Not to be used in direct contact with spray foam insulation.

Mounting: Three high-tension tempered steel springs secure remodel housing from 1/4" (min) to 5/8" (max) thick ceiling. Hole cutout template provided for convenience.

Junction Box: Pre-wired 25 cubic inch 0.064" thick galvanized steel, with five 1/2", two 3/4" knockouts, four Romex® pryouts, and snap on covers. All leads are #18AWG wire, the ground wire is connected to the bottom, and quick connectors are supplied on all leads. Through branch circuit wiring, (4-in, 4-out).

ELECTRICAL

Voltage: 120-277V

Power Factor: >0.90

Operating Temp.: $122^\circ\text{F}~(50^\circ\text{C})$ max. ambient temp. Wattage: 11W

Dimming: Triac / ELV or 0-10V Dimming <u>Click Here</u> or check complete dimmer list at www.

NoraLighting.com in the "Compatibility" page under "Resources" tab

COMPATIBLE TRIMS

CATALOG NO.	DESCRIPTION
NIOB-1RNB	1" Round Bullnose Regress (BWF)
NIOB-1SNB	1" Square Bullnose Regress (BWF)
NIOB-1RNG	1" Round Straight Regress (BWF)
NIOB-1SNG	1" Square Straight Regress (BWF)
NIOB-1RH	1" Round Pinhole (BWF)
NIOB-1RSL	1" Round Slot Aperture (BWF)

LABELS AND LISTINGS

- cULus Listed for Damp Location
- cULus Listed for Wet Location (w/designated reflectors)
- 5-Year Limited Warranty
- RoHS compliant
- Meets or exceeds ASTM-283 Air-Tight Requirements

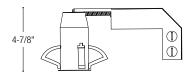




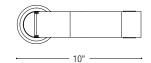
PRODUCT IMAGES AND DIMENSIONS

Source: 11W LED

600lm



2-3/8" Ceiling Cut-Out





NHIOFK-1 New Construction Frame-In for 1"

Frame-In Length: 13" Frame-In Width: 8-1/4" Cut-out: 2-3/8"

1" Iolite IC Air-Tight Remodel Housing - Compatible with NIOB-1 trims		1" Iolite New Construction Flat Frame
Installation Type	Driver / Dimming / Wattage	Description
NHRIOIC-16 = 1" Remodel	LE4 = 120-277V Input; 120V Triac/ELV/0-10V or 277V 0-10V dimming / 11W	NHIOFK-1 = 1" New Construction flat frame w/ bar hangers

Example: NHRIOIC-16LE4 = 1" lolite IC Air-Tight Remodel Housing, 120-277V Input; 120V Triac/ELV/0-10V or 277V 0-10V dimming



6505 Gayhart St., Commerce, CA 90040 | Phone: 800.686.6672 | www.noralighting.com | e-mail: nora@noralighting.com Specifications subject to change without notice. © 2018

Type Project

Catalog No.

Lamp/Wattage

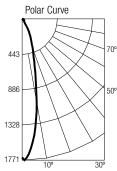
ENORA NSPEC[®] ILLUMINATING THE FUTURE...SINCE 1989

PHOTOMETRICS

1" Iolite Series

Test Information

Test Number: NTR11253 Part Number: NIOB-1RNG3025WW Beam Spread: Spot Lumens: 556Im Wattage: 9.2W Efficacy: 61Ipw CCT / CRI: 3000K / 90 CRI Spacing Criteria (0°-180): 0.4 Spacing Criteria (90°-270): 0.4



Illuminance at a Distance			
	Distance from Luminaire	FC at Nadir Beam Diameter	
70°	4'	109fc	1'-8"
	6'	48.3fc	2'-6"
50°	8'	27.2fc	3'-4"
	10'	17.4fc	4'-2"
	12'	12.1fc	5'

Туре

Project Catalog No.

Lamp/Wattage

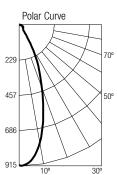
Zonal Lumen Summary		
Zone	Lumens	% Luminaire
0-30	418	75.2
0-40	461	82.9
0-60	515	92.7
0-90	554	99.8
90-180	1	0.2
0-180	556	100

Candela Table

Candela		
1738		
1499		
612		
252		
58		
39		

Test Information

Test Number: NTR11252 Part Number: NIOB-1RNG3038WW Beam Spread: Narrow Flood Lumens: 532Im Wattage: 9.2W Efficacy: 58Ipw CCT / CRI: 3000K / 90 CRI Spacing Criteria (0°-180): 0.64 Spacing Criteria (90°-270): 0.64



Illuminance at a Distance

III.....

Distance from Luminaire	FC at Nadir	Beam Diameter	
4'	56.9fc	2'-10"	
6'	25.3fc	4'-2"	
8'	14.2fc	5'-7"	
10'	9.1fc	7'	
12'	6.32fc	8'-4"	

Zonal Lumen Summarv

Zanal Luman Cummon

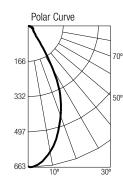
Zonai Lumon ouninary			
Zone	Lumens	% Luminaire	
0-30	378	71	
0-40	426	80.1	
0-60	485	91.1	
0-90	531	99.8	
90-180	1	0.2	
0-180	532	100	

Candela Table

Candela
910
879
606
291
66
38

Test Information

Test Number: NTR11251 Part Number: NIOB-1RNG3060WW Beam Spread: Flood Lumens: 539Im Wattage: 9.2W Efficacy: 58Ipw CCT / CRI: 3000K / 90 CRI Spacing Criteria (0º-180): 0.8 Spacing Criteria (90º-270): 0.82



Illuminance at a Distance

Distance from Luminaire	FC at Nadir	Beam Diameter
4'	41.2fc	3'-11"
6'	18.3fc	5'-10"
8'	10.3fc	7'-10"
10'	6.6fc	9'-8"
12'	4.6fc	11'-7"

Zonal Lumen Summary			
Zone	Lumens	% Luminaire	
0-30	363	67.3	
0-40	436	80.9	
0-60	494	91.7	
0-90	538	99.8	
90-180	1	0.2	
0-180	539	100	

Candela Table

Vertical Angles	Candela
0	660
5	645
15	521
25	352
35	108
45	39