

ILLUMINATING THE FUTURE...SINCE 1989

Type **Project**

Catalog No. Lamp/Wattage

NIOB-2

2" Iolite Reflectors (New Construction and Remodel)

PRODUCT DESCRIPTION

2" lolite reflectors can be specified for use in new construction or remodel applications. The die-cast aluminum reflectors are available in square and round designs, with sharp and clean edges. Reflectors ships with a 60° optic installed, 25° and 38° optics are included and can be easily changed in the field. The reflectors produce 800lm or 1000lm output at 90+ CRI, utilizing 14W.

FEATURES

- Cree® LED COB or Comfort Dim Technology
- Wide variety of reflectors and finishes
- 60° (Flood) optic installed, 38° (Narrow flood) and 25° (Spot) optics included
- 5-Year limited warranty

CONSTRUCTION

Reflectors are constructed of heat dissipating, die-cast aluminum. The aluminum die-cast LED heat sink is threaded to fit the trim and transfer heat.

Reflectors:

NIOB-2RNDC / NIOB-2SNDC / NIOB-2SNDSQ: Deep regressed cone reflectors optimize visual cut-off. NIOB-2RG / NIOB-2SG: Adjustable surface gimbals adjusts up to 15° (Remodel) or 30° (New Construction). NIOB-2SG adjust up to 15°.

NIOB-2RC / NIOB-2SC: Regressed cone reflectors optimize visual cut-off and adjust up to 15° (Remodel) or 30° (New Construction). NIOB-2SC adjust up to 15°. NIOB-2RPH: Pinhole reflector focuses the beam spread through 2-1/4" opening.

NIOB-2RSL: Adjustable slot aperture focus the beam spread through 1-3/4" x 1-3/8" opening and adjust up to 15° (Remodel) or 30° (New Construction).

Mounting: Trim includes Friction Blades to mount trim securely to housing.

Field Changeable Optics: Each reflector comes with a 60° (installed), 38° and 25° optics (included). Premium TIR optics are also available in 15° or 25°, see page 2.

ELECTRICAL

Lumens / Wattage:

800lm / 14W (New Construction or Remodel Housing) 1000lm / 14W (New Construction Housing only)

Color Temperature:

2700K, 3000K, 3500K, 4000K, 5000K

CRI: 90+

Operating Temp.: 0°C to 45°C ambient temperature **Comfort Dim:** Comfort Dim color tunes the temperature from a bright 3100K, to a romantic and comfortable 2000K on a gradual, even curve. Available in 800lm only. **Dimming:** Specified by housing

COMPATIBLE HOUSINGS

Reflectors are compatible with respective lolite housings manufactured by Nora Lighting.

CATALOG NO. DESCRIPTION

2" IC Air-Tight New Construction NHIOICD-28 NHRIOIC-28 2" IC Air-Tight Remodel

Accessories: Reflectors will accommodate (1) hex louver and (1) translucent deco collar or opaque snoot, no accessory holder is required, see page 2. Flush mount mud ring is available to give the appearance of a trimless reflector, compatible with new construction housing only.

LISTINGS AND WARRANTY

- cULus Listed for Wet Location
- ENERGY STAR certified
- 5 Year Limited Warranty
- **RoHS Compliant**
- Can be used to comply with 2016 Title 24 part 6 High Efficacy LED light source requirements

















PRODUCT IMAGES AND DIMENSIONS



NIOB-2RC Round Cone Regress Trim 15° - 30 ° Adjustable



NIOB-2RG Round Adj. Surface Gimbal Trim 15° - 30° Adjustable BW, MPW, NN, WW



NIOB-2RNDC Round Deep Cone Regress Trim Non Adjustable BW, BZ, HW, MPW, NN, WW



NIOR-2RPH Round Pinhole Trim Non Adjustable BB, BMPW, HZMPW, MPW



Square Deep Cone Regress Trim

BW, BZ, HW, MPW, NN, WW

Source: 14W LED

800lm or 1000lm

NIOB-2SC

15° Adjustable

NIOB-2SG

15° Adjustable

BW, MPW, NN, WW

NIOB-2SNDC

Non Adjustable

Square Cone Regress Trim

BW, BZ, HW, MPW, NN, WW

Square Adj. Surface Gimbal Trim

Square Deep Cone, Square Regress Trim Non Adjustable BB, BW, BZ, HN, HW, MPW, WW



NIOB-2RSL Round Adj. Slot Trim 15° - 30° Adjustable BB, BMPW, HZMPW, MPW



NIOB-2RNB Round Bullnose Non-Adjustable BB, BZ, MPW, NN, WW



NIOB-2SNB Square Bullnose Non-Adjustable BZ, MPW, NN, WW

2" Iolite Reflectors - Dedicated Housing Required

Aperture	Reflector Style	Color Temp.	Finish ³	Lumens
NIOB-2R = Round	C = Cone Regress	27X = 2700K	BB = Black / Black	(blank) = 800lm
NIOB-2S = Square	G = Adj. Surface Gimbal	30X = 3000K	BMPW = Black / Matte Powder White	/10 = 1000lm
	NDC = Non-Adj. Deep	35X = 3500K	BW = Black / White	
	Cone Regress	40X = 4000K	BZ = Bronze / Bronze	
	NDSQ = Deep Cone Non-Adj.	50X = 5000K	HN = Haze / Natural Metal	
	Square Regress ¹	CDX = Comfort Dim [†]	HW = Haze / White	
	PH = Non-Adj. Pinhole ²		HZMPW = Haze / Matte Powder White	
	SL = Slot Adjustable ²		MPW = Matte Powder White	
	NB = Non-Adj. Bullnose		NN= Natural Metal / Natural Metal	
			WW = White / White	
1 Available in square	aperture only			

- Available in round aperture only
- † Comfort Dim technology available in 800lm & uses non-Cree COB modules. 1" & 2" lolite uses a different dimming curve than 4" Comfort Dim
- Not all finishes are available on all trims.

 $\textbf{Example: \textbf{NIOB-2RG27XWW}} = 4" \ \textbf{lolite Round Adjustable Surface Gimbal, 2700K, White finish, 800lm}$



Type

Project

Catalog No.

Lamp/Wattage

2" Iolite Accessories

lolite Accessories can be added at any point in the design process. Accessories easily install between module and die-cast reflector.



Frosted Filter-Optic

 NIO-REFL15FR
 15° Optic

 NIO-REFL25FR
 25° Optic

 NIO-REFL38FR
 38° Optic

 NIO-REFL60FR
 60° Optic



Translucent Deco Collar

NIO-AS14(color) 5/8" NIO-AS19(color) 3/4" NIO-AS24(color) 1"

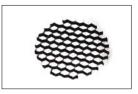
Color: BLU Blue, AM Amber, FR Frost, R Red



Opaque Collar Snoot

NIO-AS14(color) 5/8" NIO-AS19(color) 3/4" NIO-AS24(color) 1"

Color: BLK Black, MPW Matte Powder White, WH White



Hex Cell Louver

NIO-HC

Hex cell louver subtly reduces aperture brightness by reducing light output by about 20%



Premium TIR Optics

NIO-REFLTIR15 15° Optic NIO-REFLTIR25 25° Optic



Flush Mount Mud Ring

NIO-FMMR-2R 2" Round NIO-FMMR-2S 2" Square

Mounts trim flush to ceiling with trim flange visible. Attaches to drywall.
Requires professional drywall finishing. Requires and only for use with NHIOICD-28 new construction housing and NIOB-2 trims.
7-7/8" Diameter 1/2" Thick



Trimless Mud Ring

NIO-TLMR-2R 2" Round

Mounts Trimless trim with no exposed flange and no extension beyond ceiling plane. Attaches to drywall. Requires professional drywall finishing. Requires and only for use with NHIOICD-48 new construction housing and NIO-2RTL Trimless reflector. 7-7/8" Diameter 1/2" Thick



Ceiling Extension Collar NIO-2EXTC2

Allows new construction housing to install in ceiling thicknesses up to 2". Only for use with NHIOICD-28 new construction housing.





Туре		
Project		
Catalog No.		
Lamp/Mattago		

NHIOICD-28

2" Iolite IC Air-Tight New Construction Housing

PRODUCT DESCRIPTION

New construction housing for use in insulated ceilings can be in direct contact with insulation**. Air-tight construction provides energy savings by reducing the flow of air through the ceiling. Patent-pending design allows for easy, tool-less removal of the driver.

FEATURES

- IC rated for direct contact with insulation**
- Quick connect provided for electrical connection to the LED reflector
- ASTM E283 for Air-Tight
- Dimming down to 5%

SPECIFICATION

Housing: 0.040" Aluminum shallow housing with patent pending driver mechanism, allowing driver to slide out. Extension collar is available for ceiling thickness up to 2", must specify NIO-2EXTC2.

Air Flow Restriction: Meets requirments of Air-Tight (AT) <2CFM (cubic feet per minute) in accordance with ASTM-283 Air-Tight requirements.

Clearance**: "IC" Insulated ceiling housings are direct contact rated. Not to be used in direct contact with spray foam insulation.

Bar Hangers: Two 13-3/4" to 24-1/2" adjustable bar hangers with captive nails are included on housing. Bar hangers are parallel to junction box, but can be repositioned 90° perpendicular to junction box if desired. "L"-shaped bar hanger foot to align to bottom of construction joist. A T-bar notch allows for easy installation in a suspended ceiling.

Junction Box: Pre-wired 25 cubic inch 0.064" thick galvanized steel, with seven 1/2" knockouts, four Romex® pryouts, and snap on covers. All leads are #18AWG wire, the ground wire is connected to the bottom, and quick connectors are supplied on all leads. Through branch circuit wiring, (4-in, 4-out). ACCESS ABOVE CEILING REQUIRED.

ELECTRICAL

Voltage: 120V or 120/277V Power Factor: >0.90

Operating Temp.: 122°F (50°C) max. ambient temp.

Wattage: 14W

Dimming: Triac / ELV or 0-10V Dimming Click Here or check complete dimmer list at www. NoraLighting.com in the "Compatibility" page under "Resources" tab

COMPATIBLE TRIMS

NIOB-2RC

CATALOG NO. DESCRIPTION

NIOB-2SC	2" Square Cone Regress
NIOB-2RG	2" Round Adj. Surface Gimbal
NIOB-2SG	2" Square Adj. Surface Gimbal
NIOB-2RPH	2" Round Pinhole
NIOB-2RSL	2" Round Slot Aperture
NIOB-2RNB	2" Round Bullnose
NIOB-2SNB	2" Square Bullnose
NIOB-2RNDC	2" Round Deep Cone Regress
NIOB-2SNDC	2" Square Deep Cone Regress
NIOB-2SNDSQ	2" Square Deep Cone, Square Regress
NIOB-2RTLA	2" Round Trimless Surface Adj.
NIOB-2RTLNDC	2" Round Trimless Deep Regress

2" Round Cone Regress

Emergency: Housing can be specified with connections for emergency battery installation. Requires top access. Must specify battery with remote test switch separately, NEPK-BSL17C-C2U.

LISTINGS AND WARRANTY

- · cULus Listed for Damp Location
- · cULus Listed for Wet Location (w/designated reflectors)
- 5-Year Limited Warranty
- RoHS compliant
- Meets or exceeds ASTM-283 Air-Tight Requirements





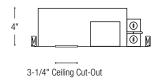


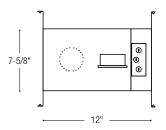
PRODUCT IMAGES AND DIMENSIONS



Source: 14W LED

800lm to 1000lm





2" Iolite IC Air-Tight New Construction Housing - Compatible with NIOB-2 reflectors

Housing Type Driver / Dimming **Optional Emergency**

NHIOICD-28 = 2" lolite IC Air-Tight LED Dedicated New Construction Housing **LE3** = 120V input; Triac / ELV dimming LE4 = 120-277V input; Triac / ELV / 0-10V dimming **EM** = Wire for Remote Emergency Battery (ordered separately)

Example: NHIOICD-28LE3 = 2 " lolite IC Air-Tight New Construction Housing, 120V Input; Triac/ELV dimming





Type
Project
Catalog No.
Lamp/Wattage

NHRIOIC-28

PRODUCT DESCRIPTION

2" Iolite IC Air-Tight Remodel Housing

Dedicated remodel housing for use in insulated ceilings; can be in direct contact with insulation**. Air-tight construction provides energy savings by reducing the flow of air through the ceiling.

FEATURES

- IC rated for direct contact with insulation**
- Quick connect provided for electrical connection to the LED reflector
- · ASTM E283 for Air-Tight
- · Dimming down to 5%

SPECIFICATION

Housing: 0.030 steel can connects to integrated 0.040 steel structural arm with junction box and driver compartment. Integral spring brackets provided. New construction flat frame available to allow access to junction box from below the ceiling, must specify NHIOFK-2.

Air Flow Restriction: Housing has factory installed gaskets to restrict airflow from room into ceiling plenum to <2CFM (cubic feet per minute) in accordance with ASTM-283 Air-Tight requirements.

Clearance:** "IC" Insulated ceiling housings are direct contact rated. Not to be used in direct contact with spray foam insulation.

Mounting: Four high-tension tempered steel springs secure remodel housing from 1/4" (min) to 5/8" (max) thick ceiling. Hole cutout template provided for convenience.

Junction Box: Pre-wired 25 cubic inch 0.064" thick galvanized steel, with five 1/2", two 3/4" knockouts, four Romex® pryouts, and snap on covers. All leads are #18AWG wire, the ground wire is connected to the bottom, and quick connectors are supplied on all leads. Through branch circuit wiring, (4-in, 4-out).

ELECTRICAL

Voltage: 120/277V Power Factor: >0.90

Operating Temp.: 122°F (50°C) max. ambient temp.

Wattage: 14W

Dimming: Triac / ELV or 0-10V Dimming **Click Here** or check complete dimmer list at www.
NoraLighting.com in the "Compatibility" page under

"Resources" tab

COMPATIBLE TRIMS

CATALOG NO. DESCRIPTION

CATALUGI	IU. DESCRIPTION
NIOB-2RC	2" Round Cone Regress
NIOB-2SC	2" Square Cone Regress
NIOB-2RG	2" Round Adj. Surface Gimbal
NIOB-2SG	2" Square Adj. Surface Gimbal
NIOB-2RPH	2" Round Pinhole
NIOB-2RSL	2" Round Slot Aperture
NIOB-2RNB	2" Round Bullnose
NIOB-2SNB	2" Square Bullnose
NIOB-2RND	C 2" Round Deep Cone Regress
NIOR-2SND	C 2" Square Deen Cone Regress

LISTINGS AND WARRANTY

- · cULus Listed for Damp Location
- · cULus Listed for Wet Location (w/designated reflectors)

NIOB-2SNDSQ 2" Square Deep Cone, Square Regress

- · 5-Year Limited Warranty
- · RoHS compliant
- · Meets or exceeds ASTM-283 Air-Tight Requirements





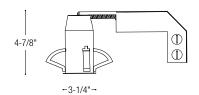


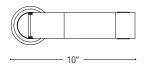
PRODUCT IMAGES AND DIMENSIONS



Source: 14W LED

800lm







NHIOFK-2 New Construction Frame-In for 2"

Frame-In Length: 13" Frame-In Width: 8-1/4" Cut-out: 2-3/8"

2" Iolite IC Air-Tight Remodel	Housing .	Compatible with	NIOR-2 reflectors

Installation Type Driver / Dimming

NHRIOIC-28 = 2" Remodel **LE4** = 120-277V Input; 120V Triac/ELV/0-10V or 277V 0-10V dimming

2" Iolite New Construction Flat Frame

Description

NHIOFK-2 = 2" New Construction flat frame w/ bar hangers

Example: NHRIOIC-28LE4 = 2" lolite IC Air-Tight Remodel Housing, 120-277V Input; 120V Triac/ELV/0-10V or 277V 0-10V dimming





Type

Project

Catalog No.

Lamp/Wattage

PHOTOMETRICS

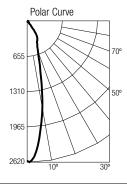
2" Iolite Series

Test Information

Test Number: NTR11264 Part Number: NIOB-2RC3025WW

Beam Spread: Spot Lumens: 947lm Wattage: 14.2W Efficacy: 67lpw

CCT / CRI: 3000K / 90 CRI Spacing Criteria (0°-180): 0.42 Spacing Criteria (90°-270): 0.42



Illuminance at a Distance

Distance from Luminaire	FC at Nadir	Beam Diameter
4'	162fc	1'-8"
6'	72.1fc	2'-7"
8'	40.5fc	3'-6"
10'	25.9fc	4'-5"
12'	18fc	5'-2"

Zonal Lumen Summary

Zone	Lumens	% Luminaire		
0-30	675	71.2		
0-40	839	88.6		
0-60	906	95.7		
0-90	945	99.8		
90-180	2	0.2		
0-180	947	100		

Candela Table

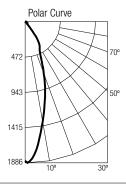
Carracia rabio		
Vertical Angles	Candela	
0	2594	
5	2302	
15	967	
25	443	
35	291	
45	45	

Test Information

Test Number: NTR11265 Part Number: NIOB-2RC3038WW Beam Spread: Narrow Flood

Lumens: 936lm Wattage: 14.2W Efficacy: 66lpw

CCT / CRI: 3000K / 90 CRI Spacing Criteria (0°-180): 0.54 Spacing Criteria (90°-270): 0.54



Illuminance at a Distance

Distance from Luminaire	FC at Nadir	Beam Diameter
4'	116fc	2'-5"
6'	51.6fc	3'-7"
8'	29fc	4'-10"
10'	18.6fc	5'-11"
12'	12.9fc	7'-1"

Zonal Lumen Summary

Zone	Lumens	% Luminaire
0-30	623	70.8
0-40	824	88.1
0-60	892	95.3
0-90	934	99.8
90-180	2	0.2
0-180	936	100

Candela Table


Vertical Angles	Candela
0	1858
5	1677
15	1021
25	480
35	279
45	45

Test Information

Test Number: NTR11263
Part Number: NIOB-2RC3060WW

Beam Spread: Flood Lumens: 962lm Wattage: 14.2W Efficacy: 68lpw

CCT / CRI: 3000K / 90 CRI Spacing Criteria (0°-180): 0.64 Spacing Criteria (90°-270): 0.66



Illuminance at a Distance

Distance from Luminaire	FC at Nadir	Beam Diameter
4'	82.8fc	3'-4"
6'	36.8fc	4'-11"
8'	20.7fc	6'-6"
10'	13.2fc	8'-1"
12'	9.2fc	9'-10"

Zonal Lumen Summary

Zone	Lumens	% Luminaire
0-30	614	63.8
0-40	831	86.3
0-60	913	94.9
0-90	960	99.8
90-180	2	0.2
0-180	962	100

Candela Table

Candela
1324
1199
826
594
371
56



Туре

Project

Catalog No.

Lamp/Wattage

PHOTOMETRICS


2" Iolite Series

Test Information

Test Number: NTR11273 Part Number: NIOB-2RC3025WW/10

Beam Spread: Spot Lumens: 1253lm Wattage: 13.2W Efficacy: 95lpw

CCT / CRI: 3000K / 90 CRI Spacing Criteria (0°-180): 0.44 Spacing Criteria (90°-270): 0.5



Illuminance at a Distance

marimarios at a Biotarios		
FC at Nadir	Beam Diameter	
185fc	1'-11"	
82.3fc	2'-10"	
46.3fc	3'-8"	
29.6fc	4'-7"	
20.6fc	5'-7"	
	185fc 82.3fc 46.3fc 29.6fc	

Zonal Lumen Summary

Zone	Lumens	% Luminaire	
0-30	881	70.4	
0-40	1089	87	
0-60	1193	95.3	
0-90	1248	99.7	
90-180	4	0.3	
0-180	1253	100	

Candela Table

Odridela Table		
Candela		
2964		
2708		
1198		
558		
367		
60		

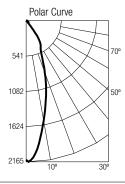
Test Information

Test Number: NTR11272 Part Number: NIOB-2RC3038WW/10

Beam Spread: Narrow Flood Lumens: 1206lm

Wattage: 13W Efficacy: 93lpw

CCT / CRI: 3000K / 90 CRI Spacing Criteria (0°-180): 0.58 Spacing Criteria (90°-270): 0.6



Illuminance at a Distance

Distance from Luminaire	FC at Nadir	Beam Diameter
4'	132fc	2'-7"
6'	58.9fc	3'-11"
8'	33.1fc	5'-2"
10'	21.2fc	6'-5"
12'	14.7fc	7'-8"

Zonal Lumen Summary

Zone	Lumens	% Luminaire
0-30	840	69.6
0-40	1044	86.5
0-60	1146	95
0-90	1203	99.8
90-180	3	0.2
0-180	1206	100

Candela Table


Vertical Angles	Candela
0	2119
5	1972
15	1264
25	605
35	357
45	57

Test Information

Test Number: NTR11274 Part Number: NIOB-2RC3060WW/10

Beam Spread: Flood Lumens: 1246lm Wattage: 13.2W Efficacy: 94lpw

CCT / CRI: 3000K / 90 CRI Spacing Criteria (0°-180): 0.68 Spacing Criteria (90°-270): 0.68



Illuminance at a Distance

Distance from Luminaire	FC at Nadir	Beam Diameter
4'	102fc	3'-6"
6'	45.4fc	5'-2"
8'	25.5fc	6'-11"
10'	16.4fc	8'-8"
12'	11.4fc	10'-5"

Zonal Lumen Summary

Zone	Lumens	% Luminaire
0-30	793	63.7
0-40	1071	86
0-60	1180	94.7
0-90	1243	99.8
90-180	3	0.2
0-180	1246	100

Candela Table

Vertical Angles	Candela
0	1635
5	1525
15	1070
25	768
35	474
45	74