CARE INSTRUCTIONS

Use and care of your lamp.

You have just purchased an original handmade product by LZF. Your lamp is made out FSC® certified natural wood with our patented veneer finish Timberlite®. This treatment both protects and safeguards the wood veneer against breakages.

Depending on the type of lamp use a feather duster, soft cleaning cloth or damp cloth for cleaning. On our more delicate shades, like those made from wood strips, a feather duster or an air blower is preferable. In our more solid shades a damp cloth may be used. Clean only the flat surface of the veneer with the cloth, and please avoid any moisture contact along the edge of the veneer.

Bulbs

We recommend using energy-saving light bulbs, like the CFL or LED bulbs. Please refer to the instruction manual or visit our website www.lzf-lamps.com to make sure you are using the right type of bulb.

You can buy bulbs directly from our company; check our catalogues for availability.

Precautions


Avoid direct sunlight, strong indirect sunlight and moisture on the lamp. Unplug the lamp before cleaning or changing the light bulb. Servicing of the electrical installation should only be performed by qualified electrical personnel by LZF.





SET UP USA & CANADA

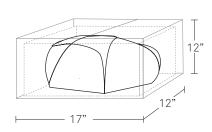
ORB A UL





RFV. 10-2014

Packing case



Contains

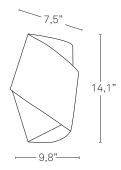
- Shade with wall mounting bracket.

- Bag with allen key.

Bulb Not included.

Weight Gross - 4,85 Lb Net - 1,85 Lb

Shade Dimensions



Recommended bulbs

120V E26 Medium Base



No. 3

CFL Globe 1 x 15 w max or



LED A19 1 x 7 w max or



A19 Incandescent 1 x 60 w max

120V GU24



CFL Globe 1 x 15 w max or



LED A19 1 x 7 w max

277V GU24



CFL Quad Tube 1 x 18 w max or GU24 to G24q2 adapter included



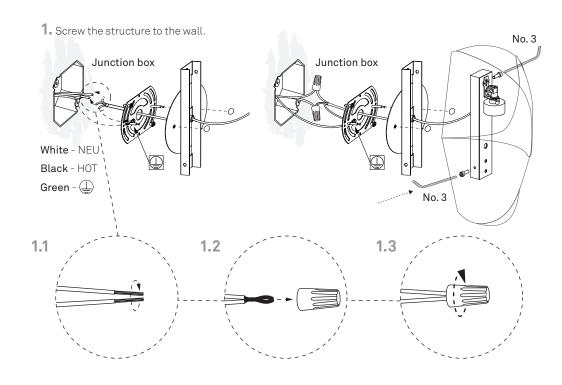
LED Corn Cob 1 x 9 w max Self ballasted, sold separately

Class I

Dry location only



Wall mount



How to change the bulb

