


### SABER SUSPENSION, 0.8" ROUND OUTDOOR WET LOCATION

24VDC OUTDOOR 5W | 7W STATIC WHITE, WARM DIM & TUNABLE WHITE



REV 12.10.21





#### DESCRIPTION

Visually stimulating and housed within an unconventional silicone lens. PureEdge's Flexible Saber Line is Tension hung offering flexible installation and conceptual yet functional design. The SCS8 bends Up and Down giving it the unique ability to traverse open spaces wall to wall, wall to ceiling, or floor to ceiling. The 0.75" wide round lens, offers superior color quality and performance while creating uniform illumination without pixelation. Offered in various color temperatures ranging from 2000K to 5700K, including two Warm Dim options of 2700K (27D) or 3000K (30D) and Tunable White (2K6K or 27K6). Using the latest in LED Technology Tunable White grants independent control for adjusting color temperature and brightness. Use with two dimmers or, our proprietary Tunable White Controller (CDMX-1) for fast and accurate adjustment with three pre-set scenes (Ordered separately). Saber is an IP67 rated wet location system featuring watertight barrel connections. System includes a pair of turnbuckles and aircraft cable. Includes a 5-year pro-rated warranty. Patent Pending. For custom designs and quotes, email our design team: design@PureEdgeLighting.com.

#### **SPECIFICATIONS**

DIMENSIONS	1.12" Height 0.66" (top) 0.75" (bottom)
INPUT	5" leads
POWER SUPPLIES	Remote 24VDC power supply required
POWER CONSUMPTION	4.4 or 7.3 watts per foot
INCREMENTS	1'
MAX LENGTH	5W - Up to 40' with power feeds at both ends, 20' with one feed 7W - 24' with power feeds at both ends, 12' with one feed
MATERIAL	UV Resistant PVC
OPERATING TEMPERATURE	-40° F (-40° C) to 122° F (+50° C)
AVERAGE LED LIFE	50,000 hrs
WARRANTY	5 Year pro-rated
COMPLIANCE	Class 2 Wiring, Outdoor Wet Location with Water Tight Barrel Connectors IP67 Rated, ETL listed

#### **LUMEN PERFORMANCE at 3000K 7W PER FOOT**

(Refer to page 2 for full lumen data)

	· ·
LUMEN OUTPUT	557 lm/ft
EFFICIENCY	76 lm/watt
CRI	92
R9	73
BEAM ANGLE	160°
BEAM TOLERANCE	+/- 30CCT

## REMOTE POWER SUPPLIES\*, DIMMERS & CONTROLS (SOLD SEPARATELY)

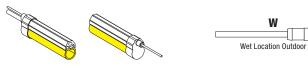
#### STATIC WHITE & WARM DIM

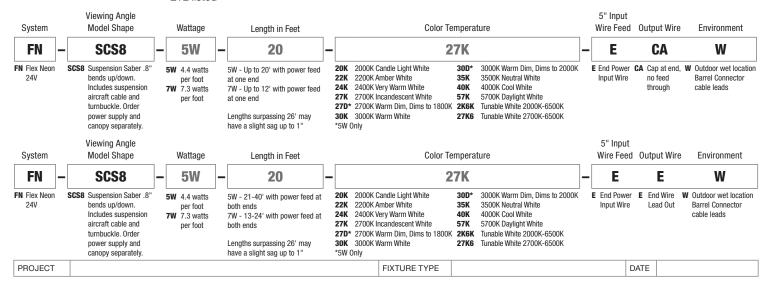
• UNI Driver: Universal Dimming (TRIAC, ELV, 0-10V)

#### **TUNABLE WHITE**

- 0-10V: Requires two dimmers, one for intensity and one for color temperature
- DMX Dynamic Color Changing: Must be used with PureEdge Controllers

#### **Wet Location End Feed with Aircraft Cable**







# SABER SUSPENSION, 0.8" ROUND OUTDOOR WET LOCATION

PURE | EDGE =

24VDC OUTDOOR 5W | 7W STATIC WHITE, WARM DIM & TUNABLE WHITE

REV 12.10.21

### Lamp Data: Lamp Data for Saber Line SCS8

	FN-SCS8																	
WATTS PER FOOT		5W (4.4 watts)										7W (7.3 watts)						
COLOR TEMPERATURE	22K	24K	27K	27D*	30K	30D*	35K	40K	57K	22K	24K	27K	30K	35K	40K	57K		
LUMENS PER FOOT (Im/ft)	257	283	312	398	342	405	392	426	453	419	462	509	557	639	695	738		
LUMENS PER WATT (Im/w)	58	64	71	83	78	84	89	97	103	57	63	70	76	87	95	101		
CRI	92+	92+	92+	94+	92+	94+	92+	92+	92+	92+	92+	92+	92+	92+	92+	92+		

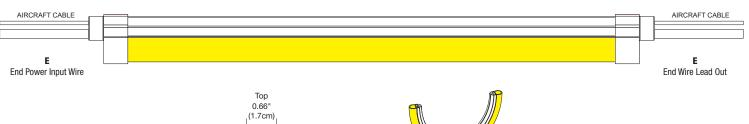
\*27D, 30D - Warm Dim 5 Watts Only

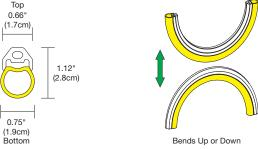
WATTS PER FOOT	ATTS PER FOOT 2K6K - 5W (4.4 watts)				27K6 - 5W (4.4 watts)			2K6K - 7W (7.3 watts)					27K6 - 7W (7.3 watts)																			
COLOR TEMPERATURE	20K	22K	24K	27K	30K	35K	40K	57K	65K	27K	30K	35K	40K	45K	57K	65K	20K	22K	24K	27K	30K	35K	40K	57K	65K	27K	30K	35K	40K	45K	57K	65K
LUMENS PER FOOT (Im/ft)	280	295	309	323	354	368	382	319	318	296	303	314	325	322	319	318	378	422	466	509	550	586	517	431	429	399	408	424	439	434	431	429
LUMENS PER WATT (lm/w)	70	64	67	70	77	80	95	69	79	74	66	68	71	70	69	79	59	59	65	71	76	81	81	60	67	62	57	59	61	60	60	67
CRI	91+	91+	91+	94+	94+	94+	91+	93+	93+	92+	92+	92+	95+	93+	93+	93+	91+	91+	91+	94+	94+	94+	91+	93+	93+	92+	92+	92+	95+	93+	93+	93+

<sup>\*</sup>Tunable White has a variance in color temperature due to the curvature of the material.

#### **Drawings: Saber Line SCS8**







#### **LENGTH CHART** Actual lengths for Saber Line SCS8

	LENGTH CHART											
Ordering Code (Nominal Size)	Actual Length (Inches)											
1	12.75		11	132.75		21	252.75		31	372.75		
2	24.75		12	144.75		22	264.75		32	384.75		
3	36.75		13	156.75		23	276.75		33	396.75		
4	48.75		14	168.75		24	288.75		34	408.75		
5	60.75		15	180.75		25	300.75		35	420.75		
6	72.75		16	192.75		26	312.75		36	432.75		
7	84.75		17	204.75		27	324.75		37	444.75		
8	96.75		18	216.75		28	336.75		38	456.75		
9	108.75		19	228.75		29	348.75		39	468.75		
10	120.75		20	240.75		30	360.75		40	480.75		

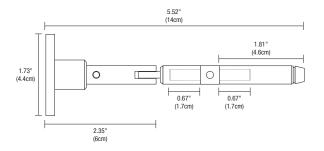
PROJEC	Т	FIXTURE TYPE	DATE	

### FLEX NEON OUTDOOR ACCESSORIES AND J-BOXES

24VDC OUTDOOR 5W | 7W STATIC WHITE, WARM DIM & TUNABLE WHITE

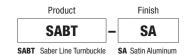


REV 12.10.21



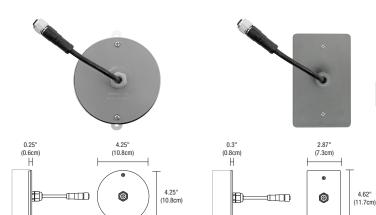
#### PAIR OF TURNBUCKLES AND AIRCRAFT CABLE (INCLUDED)

The Slim-Profile Turnbuckles hold the tension of the air craft cable running through the silicone Saber tube with LED strip. 6' stainless steel aircraft cable included.



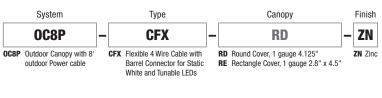
#### AIRCRAFT CABLE (INCLUDED WITH AN EXTRA 6')





#### **CANOPY (ORDER SEPARATELY)**

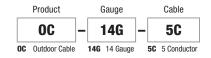
Outdoor canopy with 8ft outdoor barrel connector power feed, may be cut on job site.

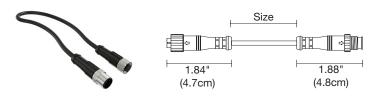




#### WET AND DAMP LOCATION CABLE ORDER PER FOOT

Our Wet Location, 5 Conductor, 14 Gauge Cable is a durable and adaptable cable suitable for transmitting power, control, and switching in indoor and outdoor wet and damp environments. Cable sold by the foot, simply specify the length needed by the foot. Keep within 50 ft between fixture and power supply. Cable sold by the foot, simply specify the length needed by the foot.

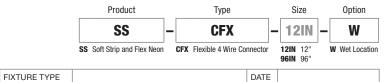




PROJECT

#### POWER CABLE CONNECTOR WET LOCATION

The flexible power cable connector is designed to work in outdoor environments for safe and reliable connections. This Flexible Connector is easy to install and configure, helping you create innovative lighting designs in an outdoor commercial or residential space.

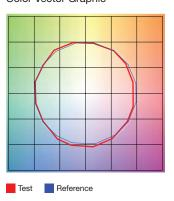




REV 12.10.21

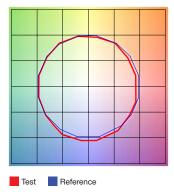
**TM-30-15 DATA:** The data below is for ST2A, ST5A, ST7A and ST10A bare LED Soft Strips. Consistent color temperatures throughout a single strip and among multiple strips is possible through a 3 phase binning process in which each order is inspected with a color meter to ensure uniformity.

**2200K** | Rf: 90.5 | Rg: 99.9 Color Vector Graphic



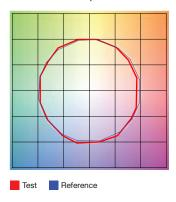
		GRAPHIC SHIFTS 9							
HUE BIN	Rf	CHROMA	HUE						
1	88.3	-5.2%	1.0%						
2	90.1	-3.6%	3.7%						
3	87.5	-0.5%	5.6%						
4	93.9	-1.2%	1.3%						
5	94.7	0.7%	2.1%						
6	93.7	2.6%	0.7%						
7	93.5	-1.5%	-2.2%						
8	97.8	-0.4%	-0.2%						
9	93.7	-1.5%	2.4%						
10	90.8	-0.8%	4.9%						
11	89.3	3.7%	5.4%						
12	90.2	4.6%	1.0%						
13	89.0	4.4%	-9.7%						
14	75.4	0.6%	-15.1%						
15	90.7	-1.7%	-5.0%						
16	84.2	-4.4%	-9.1%						

**2400K** | Rf: 90.2 | Rg: 99.3 Color Vector Graphic



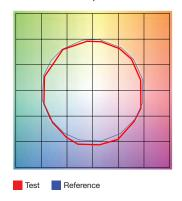
		GRAPHIC	SHIFTS %
HUE BIN	Rf	CHROMA	HUE
1	89.0	-4.8%	1.1%
2	90.4	-3.7%	3.2%
3	88.1	-0.7%	5.2%
4	93.0	-2.1%	0.9%
5	94.5	-0.1%	2.0%
6	94.7	1.7%	0.6%
7	93.7	-1.9%	-1.5%
8	96.8	-1.2%	0.2%
9	91.9	-1.8%	3.7%
10	88.8	-0.9%	6.1%
11	87.5	3.8%	7.1%
12	89.6	4.3%	0.3%
13	88.1	4.2%	-9.1%
14	82.5	2.8%	-10.6%
15	91.4	-2.1%	-4.2%
16	84.0	-3.6%	-9.9%

**2700K** | Rf: 89.5 | Rg: 98.3 Color Vector Graphic



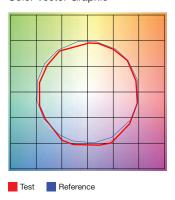
		GRAPHIC	SHIFTS %
HUE BIN	Rf	CHROMA	HUE
1	88.6	-5.2%	0.9%
2	90.3	-3.6%	2.9%
3	88.4	-1.5%	5.0%
4	91.9	-2.5%	1.4%
5	93.5	-0.9%	2.3%
6	95.7	0.9%	-0.4%
7	91.1	-3.7%	-0.5%
8	95.8	-2.0%	0.4%
9	90.5	-2.6%	4.5%
10	84.9	-1.1%	8.7%
11	85.0	2.3%	9.8%
12	88.1	5.5%	1.5%
13	90.9	2.9%	-5.2%
14	86.2	4.3%	-8.9%
15	90.7	-2.4%	-3.6%
16	83.0	-2.7%	-11.3%

**3000K** | Rf: 88.7 | Rg: 98.2 Color Vector Graphic



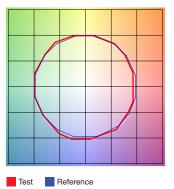
		GRAPHIC	SHIFTS %
HUE BIN	Rf	CHROMA	HUE
1	88.3	-5.2%	0.8%
2	90.2	-3.7%	2.7%
3	88.3	-1.6%	4.9%
4	92.2	-2.0%	1.8%
5	91.0	-3.5%	1.8%
6	95.8	0.4%	-0.4%
7	90.2	-4.4%	-0.0%
8	94.8	-2.6%	0.8%
9	89.2	-2.9%	6.0%
10	81.4	-1.5%	9.7%
11	82.9	2.3%	10.5%
12	88.3	6.7%	1.9%
13	91.9	2.8%	-4.0%
14	86.3	4.9%	-8.3%
15	87.1	-1.2%	-6.1%
16	83.2	-1.7%	-11.6%

**3500K** | Rf: 88.1 | Rg: 97.1 Color Vector Graphic



		GRAPHIC	SHIFTS %
HUE BIN	Rf	CHROMA	HUE
1	87.8	-5.2%	1.0%
2	90.8	-3.3%	2.3%
3	89.8	-1.6%	3.9%
4	91.0	-2.7%	0.9%
5	90.0	-5.4%	0.7%
6	95.6	-0.9%	-0.4%
7	90.0	-5.3%	1.4%
8	91.8	-3.6%	3.0%
9	87.1	-2.9%	7.3%
10	80.1	-1.3%	12.2%
11	81.8	4.1%	10.5%
12	88.2	5.1%	2.3%
13	92.4	2.1%	-3.8%
14	86.6	5.0%	-7.9%
15	86.2	-0.7%	-6.8%
16	84.5	-2.1%	-7.0%

**2700D** | Rf: 90.7 | Rg: 101.1 Color Vector Graphic



		GRAPHIC	SHIFTS %
HUE BIN	Rf	CHROMA	HUE
1	90.9	-4.1%	1.1%
2	91.8	-2.2%	3.2%
3	89.0	0.2%	5.0%
4	92.9	-1.1%	0.8%
5	93.9	1.1%	1.7%
6	93.3	3.3%	0.0%
7	93.1	-0.5%	-1.9%
8	97.2	-0.3%	-0.9%
9	93.4	-1.0%	3.2%
10	89.9	-0.1%	5.6%
11	87.0	4.7%	7.2%
12	89.2	5.8%	-0.2%
13	89.1	3.5%	-6.7%
14	86.3	4.1%	-9.2%
15	91.4	-2.0%	-3.6%
16	84.7	-2.1%	-10.3%

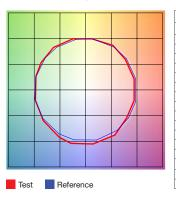
PROJECT	FIXTURE		DATE	
---------	---------	--	------	--



REV 12.10.21

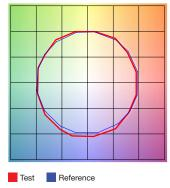
**TM-30-15 DATA:** The data below is for ST2A, ST5A, ST7A and ST10A bare LED Soft Strips. Consistent color temperatures throughout a single strip and among multiple strips is possible through a 3 phase binning process in which each order is inspected with a color meter to ensure uniformity.

# **3000D** | Rf: 90.6 | Rg: 101.1 Color Vector Graphic



		GRAPHIC SHIFTS %		
HUE BIN	Rf	CHROMA	HUE	
1	91.5	-3.5%	1.3%	
2	92.2	-1.8%	3.0%	
3	89.3	0.5%	4.8%	
4	92.7	-1.1%	0.6%	
5	93.3	0.5%	1.4%	
6	93.8	2.7%	-0.8%	
7	91.2	-2.1%	-0.2%	
8	97.0	-0.5%	-0.7%	
9	92.5	-0.7%	3.8%	
10	88.3	0.9%	7.1%	
11	87.5	3.9%	7.6%	
12	88.2	6.2%	-0.2%	
13	89.9	3.4%	-6.0%	
14	86.9	4.4%	-8.5%	
15	91.9	-1.9%	-2.9%	
16	84.7	-1.3%	-10.6%	

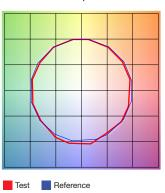
# **3000K (2K6K/27K6)** | Rf: 90.5 | Rg: 100.7 Color Vector Graphic



		<b>GRAPHIC SHIFTS</b> %	
<b>HUE BIN</b>	Rf	CHROMA	HUE
1	91.5	-3.5%	1.2%
2	92.4	-1.8%	2.7%
3	89.8	0.3%	4.5%
4	92.4	-1.7%	0.4%
5	93.3	-0.1%	1.4%
6	94.5	2.1%	-0.6%
7	91.0	-2.5%	0.3%
8	96.9	-0.8%	-0.2%
9	91.6	-0.9%	4.6%
10	86.7	0.7%	7.8%
11	86.3	3.8%	8.5%
12	88.3	6.1%	0.6%
13	90.9	3.1%	-5.2%
14	87.3	4.7%	-7.9%
15	92.1	-1.9%	-2.5%
16	84.5	-0.9%	-10.9%

### 2000K ONLY (2K6K/27K6) | Rf: 90.6 | Rg: 98.5

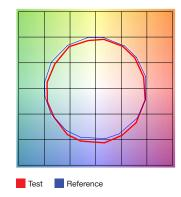
Color Vector Graphic



		<b>GRAPHIC SHIFTS</b> %	
<b>HUE BIN</b>	Rf	CHROMA	HUE
1	87.7	-5.5%	1.2%
2	88.7	-3.9%	4.2%
3	90.5	-1.5%	4.3%
4	95.0	-1.7%	0.8%
5	95.2	-0.2%	2.1%
6	94.2	1.6%	1.9%
7	95.9	-0.8%	-2.2%
8	95.5	-1.7%	1.3%
9	93.8	-1.4	2.6%
10	91.9	-0.7%	4.2%
11	91.3	3.6%	3.7%
12	91.2	4.2%	-1.0%
13	86.6	3.8%	-12.7%
14	67.2	-3.0%	-16.3%
15	84.9	-3.3%	-9.4%
16	84.2	-5.7%	-7.5%

#### 4000K ONLY (2K6K/27K6) | Rf: 86.4 | Rg: 96.1

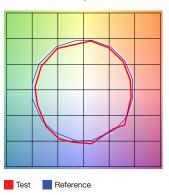
Color Vector Graphic



GRAPHIC		GRAPHIC	SHIFTS %
HUE BIN	Rf	CHROMA	HUE
1	86.5	-5.5%	1.3%
2	90.4	-3.0%	2.3%
3	89.8	-2.1%	3.6%
4	89.1	-3.4%	0.4%
5	88.5	-5.9%	0.1%
6	93.6	-3.0%	-0.4%
7	88.9	-6.2%	1.7%
8	87.3	-5.0%	4.9%
9	82.4	-3.6%	11.3%
10	77.4	-1.8%	12.7%
11	79.8	4.9%	11.4%
12	88.7	4.4%	2.7%
13	88.7	4.0%	-5.1%
14	91.2	2.2%	-3.8%
15	82.7	-0.1%	-9.2%
16	82.8	-2.2%	-7.6%

### 6500K ONLY (2K6K/27K6) | Rf: 86.8 | Rg: 96.8

Color Vector Graphic



		GRAPHIC	SHIFTS %
HUE BIN	Rf	CHROMA	HUE
1	86.5	-4.7%	0.8%
2	91.9	-2.5%	3.1%
3	91.2	-2.0%	1.9%
4	91.2	-1.6%	1.4%
5	85.7	-6.2%	-0.9%
6	92.9	-3.5%	-1.0%
7	92.1	-4.7%	0.7%
8	85.2	-5.8%	4.9%
9	82.8	-6.2%	14.3%
10	77.1	-0.7%	15%
11	72.1	5.8%	14.1%
12	91.6	4.0%	1.0%
13	89.9	5.6%	-2.3%
14	90.5	-1.8%	-3.7%
15	81.6	6.5%	-13.9%
16	92.8	-3.6%	-0.4%

PROJECT FIXTURE TYPE	DATE
----------------------	------