

1718 W. Fullerton Chicago, IL 60614 Ph: 773.770.1195 ● Fax: 773.935.5613 www.PureEdgeLighting.com ● info@PureEdgeLighting.com © 2016 PureEdge Lighting. All Rights Reserved.

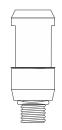
Installation Instructions for Monorail Fast Jack Fixture Connector

MC-FJ-_

IMPORTANT INFORMATION

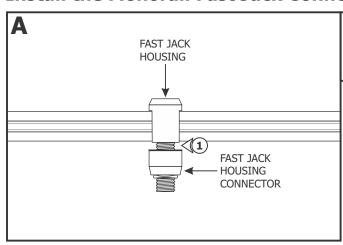
- This product is ETL listed for indoor dry locations.
- The product is intended to be used with PureEdge Lighting Monorail systems only.



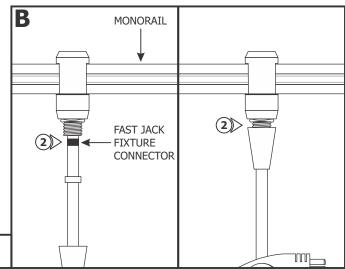




Install the Monorail Fast Jack Connector



1: Place the Fast Jack housing onto the Monorail and use fingers to tighten the Fast Jack housing connector to the Fast Jack housing. Make sure that the Fast Jack housing connector is not cross threaded.



2: Use fingers to tighten the Fast Jack fixture connector into the Fast Jack housing connector.