1.0

700TDBRGLG

Briolette Grande Pendant

TECHLIGHTING[®] LINE-VOLTAGE PENDANT

GENERAL PRODUCT INFORMATION:

This product is suitable for damp locations.

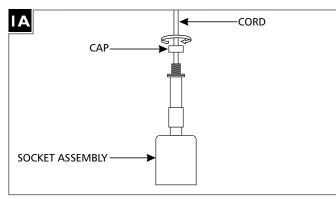
These fixtures are intended to be installed utilizing NEC compliant junction boxes.

ns. Intertek

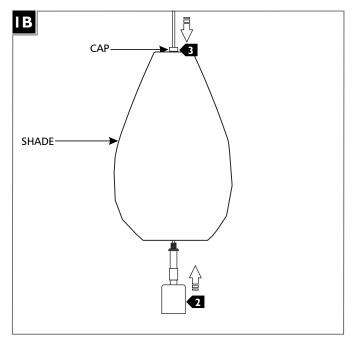
Incandescent version may be dimmed with a standard incandescent dimmer. LED version may be dimmed with a LED dimmer. Consult lamp manufacturer for additional information.

This instruction shows a typical installation.

Assemble the Pendant

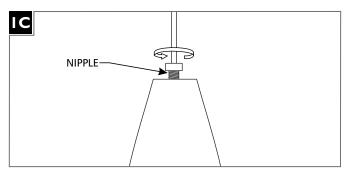


Unscrew and remove the fixture cap from the socket assembly and cord.

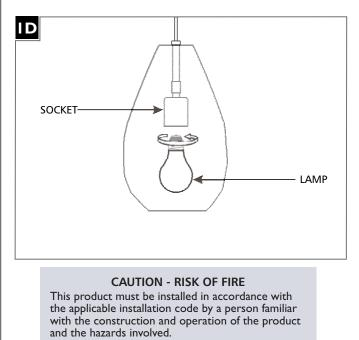


2 Ensure that the washers are in place and feed the fixture cord through the shade.





Insert the socket assembly nipple through the top of the shade and secure it in place with the cap.



Use minimum 90°c supply conductors.

5 Screw the lamp into the socket. Refer to the label on the socket for Max Wattage Information.

SAVE THESE INSTRUCTIONS!



7400 Linder Ave, Skokie, IL 60077 847.410.4400

www.techlighting.com © 2018 Tech Lighting, L.L.C. All rights reserved. The "Tech Lighting" graphic is a registered trademark of Tech Lighting, L.L.C. Tech Lighting reserves the right to change specifications for product improvements without notification. A Generation Brands Company