Larkspur Sconce



1.8



GENERAL PRODUCT INFORMATION:

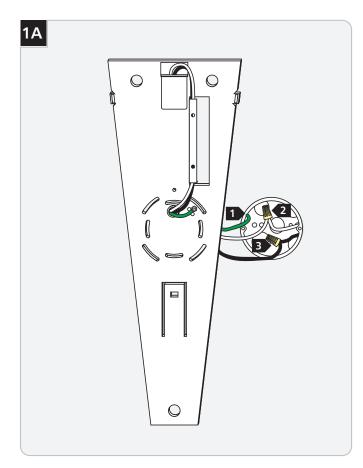


This product can mount to either a 4" square electrical box with round plaster ring or an octagon electrical box.

This product is suitable for damp locations.

This product can be dimmed with a standard incandescent dimmer.

Mount the Sconce

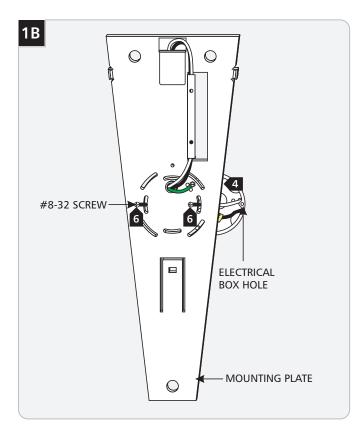




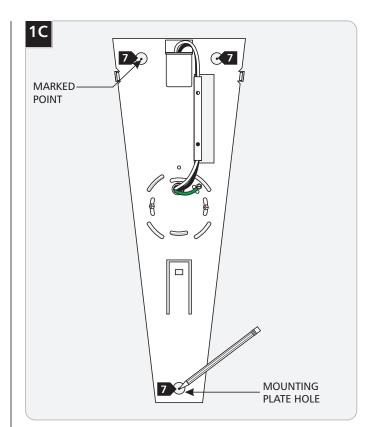
CAUTION-RISK OF FIRE

This product requires installation by a qualified electrician. Before installing be sure to read all instructions and TURN THE POWER TO THE ELECTRICAL BOX OFF.

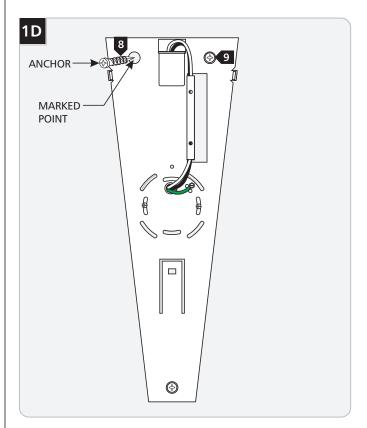
- Ground the fixture to the electrical box in accordance with local electrical codes.
- 2 Connect the white fixture wire to the neutral 120 volt power line wire with a wire nut.
- Connect the black fixture wire to the hot 120 volt power line wire with a wire nut.



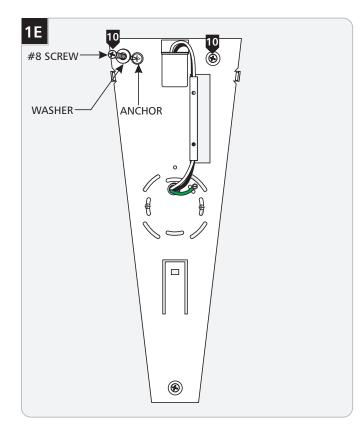
- Properly place all wires and wire nut connections into the electrical box.
- **5** Line up two mounting plate slots with the two electrical box holes.
- **6** Level the mounting plate vertically and secure it to the electrical box with the two #8-32 screws.



Mark three points onto the wall through the mounting plate holes.

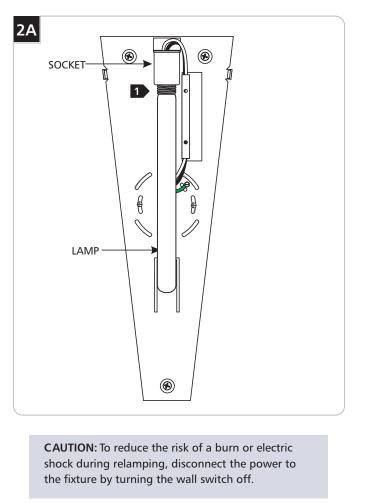


- 8 With a hammer tap the three anchors at the marked points up to the threaded portion.
- 9 Screw the anchors in the rest of the way with a Phillips screwdriver.

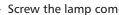


10 Secure the mounting plate to the anchors with the #8 screws and washers.

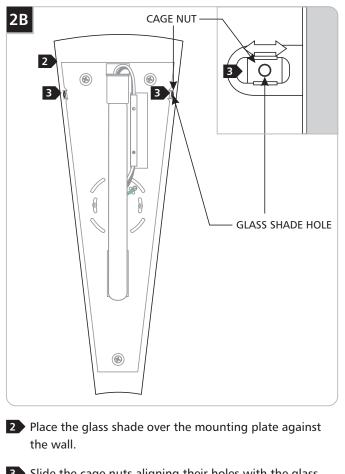
Install the Lamp & Glass Shade



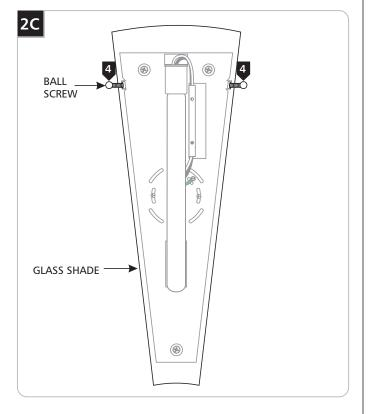
Use MAX 120 Volt, 75 Watt Type T8 Medium Base Lamp.



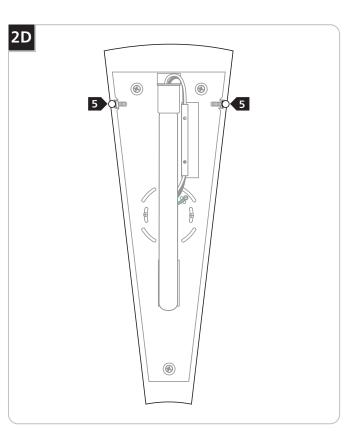
1 Screw the lamp completely into the socket.



3 Slide the cage nuts aligning their holes with the glass shade holes.



4 Slightly screw (Do Not Tighten) the ball screws through the glass shade holes into the cage nut holes so that the glass shade is held in place.



5 Firmly push the glass against the wall and finish tightening the ball screws.

SAVE THESE INSTRUCTIONS!



7400 Linder Ave, Skokie, IL 60077 847.410.4400 www.2thousanddegrees.com

© 2008 Tech Lighting, L.L.C. All rights reserved. The "2thousand degrees" graphic is a registered trademark of 2thousand degrees. 2thousand degrees reserves the right to change specifications for product improvements without notification. A Generation Brands Company