

#### **PENDANTS**

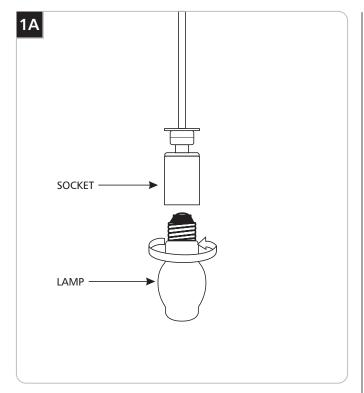
### **GENERAL PRODUCT INFORMATION:**



This product is suitable for damp locations.

This product can be dimmed with a standard incandescent dimmer.

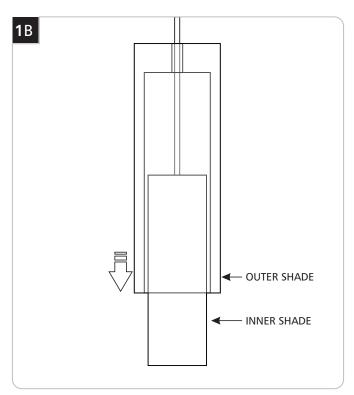
## **Assemble the Fixture**



Use MAX 60 Watt Type BT15 medium base lamp.

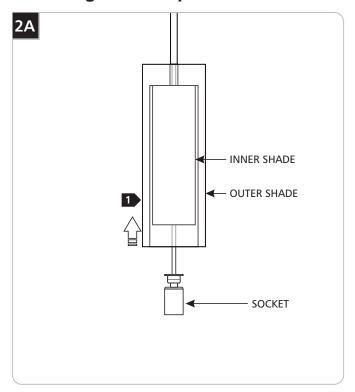


1 Screw the lamp into the socket.



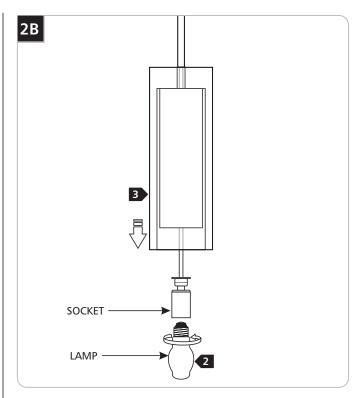
- 2 Place the outer shade over the inner shade.
- When lifting the assembly, VERY SLOWLY and GENTLY lift from the power cord until the glass shades are properly nested.

# **Installing the Lamp**



**CAUTION:** To reduce the risk of a burn or electric shock during relamping, disconnect the power to the fixture.

Gently lift both the inner and outer shade up to expose the socket.



Use **MAX 60 Watt** Type BT15 medium base lamp.



- 2 Remove the old lamp and screw the new lamp into the socket.
- **3** Gently lower both shades back on top of the socket assembly.

## **SAVE THESE INSTRUCTIONS!**



7400 Linder Ave, Skokie, IL 60077 847.410.4400

### www.techlighting.com

© 2011 Tech Lighting, L.L.C. All rights reserved. The "Tech Lighting" graphic is a registered trademark of Tech Lighting, L.L.C. Tech Lighting reserves the right to change specifications for product improvements without notification.

A Generation Brands Company