## Masque Grande (LED)

# TECH LIGHTING

#### PENDANTS

### **GENERAL PRODUCT INFORMATION:**



These fixtures are intended to be installed utilizing NEC compliant junction boxes.

This product is suitable for damp locations.

This product can be dimmed with a low-voltage electronic dimmer.

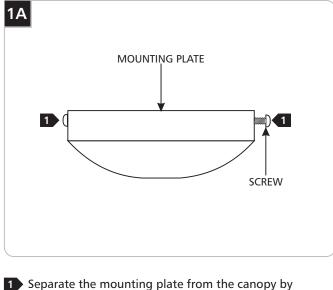
#### **CAUTION - RISK OF FIRE**

This product must be installed in accordance with the applicable installation code by a person familiar with the construction and operation of the product and the hazards involved.

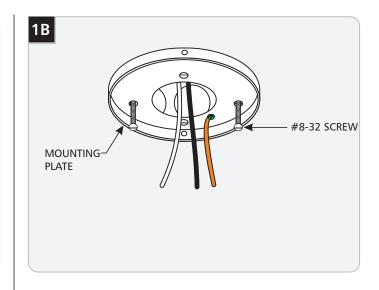
Use minimum 90°c supply conductors.

**NOTE:** This canopy may be installed to sloped ceilings with **MAX 90°** tilt in either direction.

### **Install the Mounting Plate**



Separate the mounting plate from the canopy by removing the two screws.

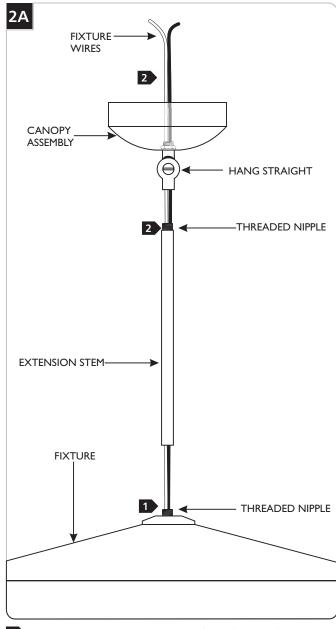


Secure the mounting plate to the electrical box with the two #8-32 screws provided.

1.4



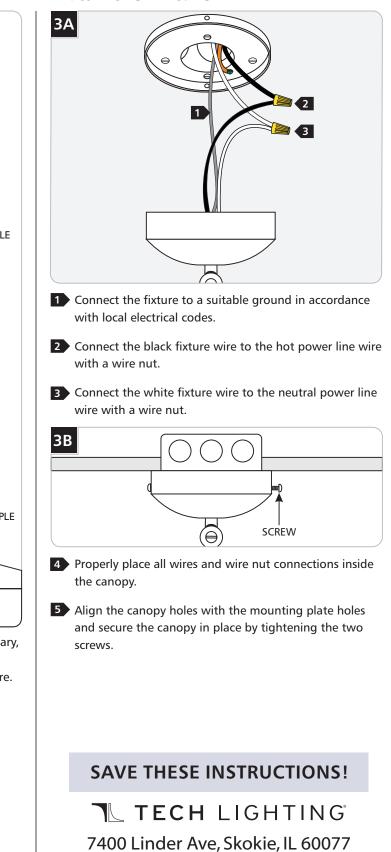
### Assemble the Fixture



Determine the wanted length of the fixture, if necessary, feed the fixture wires through the stems and tighten stems completely to the threaded nipple on the fixture.

2 Feed the fixture wires through the hang straight and canopy assembly and tighten completely to the threaded nipple.

**Install the Fixture** 



847.410.4400

### www.techlighting.com

© 2019 Tech Lighting, L.L.C. All rights reserved. Visual Comfort Group